Head Coach: Rodney Terry

Record at Texas: 58-29 | 3rd season

Career Record: 221-185 | 13th season

GAME 23 I SATURDAY, FEB. 8 I NOON CT I MEMORIAL GYMNASIUM

VANDERBILT COMMODORES

16-6 (4-5 SEC)

VS.

TEXAS LONGHORNS

15-8 [4-6 SEC]

RADIO | 102.5 THE GAME | VU COMMODORES APP

Head Coach: Mark Byington (UNCW, 1988) Record at Vanderbilt: 16-6 | 1st season Career Record: 236-143 | 12th season

TV | SEC NETWORK



Play-by-Pla Analyst: Ma

| ay: Mike Morgan | Play-by-Play: Kevin Ingram |
|-----------------|----------------------------|
| ark Wise | Analyst: Tim Thompson |
| OTARTINO FIVE | |

| POTI | ENTIAL STARTING FIVE | | | | | | | | *BASED | ON PREVIOUS GAME |
|------|----------------------|-----|-----|-----|-------------------|------|-----|-----|--------|------------------|
| No. | Name | Yr. | Ht. | Wt. | Hometown | PPG | RPG | APG | FG% | 3PT% |
| 1 | Jason Edwards | Jr. | 6-1 | 175 | Atlanta, Ga. | 17.6 | 2.1 | 1.5 | 45.3 | 37.4 |
| 5 | Tyler Nickel | Jr. | 6-7 | 200 | Harrisonburg, Va. | 10.0 | 2.4 | 1.0 | 41.3 | 37.7 |
| 11 | AJ Hoggard | Gr. | 6-4 | 210 | Coatesville, Pa. | 10.5 | 2.6 | 4.6 | 39.2 | 32.4 |
| 30 | Chris Mañon | Gr. | 6-5 | 215 | New Milford, N.J. | 4.7 | 3.0 | 1.3 | 50.0 | 17.4 |
| 99 | Devin McGlockton | Jr. | 6-7 | 220 | Cumming, Ga. | 11.5 | 7.9 | 0.9 | 62.4 | 40.0 |

SEASON BEST FOR CAREY

- Jaylen Carey scored a season-high 15 points at Florida on Tuesday night.
- Carey hit 7-of-9 shots from the field and grabbed five rebounds.
- · He also added an assist, block and steal to his ledger against the sixth-ranked Gators.

EDWARDS THE ENGINE

- Jason Edwards continues to lead the Dores, averaging 17.6 ppg this season.
- Edwards scored 18+ in each of the Dores' three games against top 10 opponents and has scored 18+ in fivestraight games.
- Edwards has scored in double figures in every game except one this season and 52-of-56 career games at the DI level.

GLOCK ROLLING

- Devin McGlockton has scored in double figures in four-straight games, including an SEC-high 22 points at Oklahoma for the junior.
- The run also includes a double-double at No. 4 Alabama and a 14-point day against No. 9 Kentucky.
- McGlockton is shooting .500 (8-of-16) from beyond the arc during the four-game streak.

TWO TOP 10 WINS

- Vanderbilt conquered two top 10 foes in No. 6 Tennessee and No. 9 Kentucky in a seven-day span.
- The pair of top 10 wins marks the first time the Dores have beaten multiple top 10 foes in a season since 2007.

SECOND HALF SWOONS

- Vanderbilt has struggled defensively allowing 50 or more second-half points in three of the past four games and 167 combined second half points in those
- Alabama scored 55 on .545 shooting, Oklahoma 61 on .632 shooting and Florida 51 points on .574 shooting.
- By contrast, Vandy allowed just 119 points combined in the first halves of those three contests.

BOUNCE BACK TIME

- Vanderbilt enters Saturday on back-to-back losses, just the second time the Dores have dropped consecutive games this season.
- Vandy returns home to Memorial Gymnasium where the Dores have won three-straight games and are 11-1 this season.

MEMORIAL MAGIC LIVES

- The old stage still has some magic as the Dores delivered three memorable wins in 10 days.
- Memorial Magic struck for the first time when the Dores took down South Carolina, 66-63 on Devin McGlockton's last-second putback and-one.
- The Dores survived No. 6 Tennessee's late rally behind a Chris Mañon block and a missed free throw. • Vandy made it back-to-back Saturday's with top 10
- wins by knocking off No. 9 Kentucky 74-69.

HOGGARD MAKES IT HAPPEN

- AJ Hoggard is no stranger to big time basketball after spending four seasons at Michigan State.
- The grad transfer has taken center stage in league play, averaging 11.6 ppg for the Dores.
- He's also dished out 38 assists to average 4.8 apg in league action, ranking fourth in the conference.

EDWARDS REACHES 1K

- In just his second season at the DI level, Jason Edwards eclipsed the 1,000 point mark with 21 points at Oklahoma.
- Edwards is the third Commodore to reach 1,000 points this season, joining Grant Huffman and Chris Mañon who hit the milestone earlier this year.
- Edwards needed just 55 games to reach the plateau.

DEFENSIVE DORES

- Vanderbilt has forced double-digit turnovers in 21-of-22 games this season and 15+ turnovers 15 times.
- Vandy has recorded double-digit steals in 11 games this season.
- The Dores rank fifth nationally in turnover margin, at +5.5 per game.
- · Vanderbilt is 11th nationally in steals per game, averaging 9.6 on the year.

2024-25 SCHEDULE

| Nov. 4 | UMES | SECN+ | W, 102-63 |
|---------|-------------------------|-------|-----------|
| Nov. 10 | Southeast Missouri | SECN+ | W, 85-76 |
| Nov. 13 | Cal | SECN+ | W, 85-69 |
| Nov. 16 | Jackson State | SECN+ | W, 94-81 |
| Nov. 21 | Nevada ^ | ESPNU | W, 73-71 |
| Nov. 22 | Seton Hall ^ | ESPN2 | W, 76-60 |
| Nov. 24 | Drake ^ | ESPN | L, 70-81 |
| Nov. 29 | Tennessee Tech | SECN+ | W, 87-56 |
| Dec. 4 | at Virginia Tech + | ACCN | W, 80-64 |
| Dec. 8 | vs. TCU (Dickies Arena) | ESPNU | W, 83-74 |
| Dec. 18 | The Citadel | SECN | W, 105-53 |
| Dec. 21 | Austin Peay | SECN+ | W, 85-55 |
| Dec. 30 | New Orleans | SECN+ | W, 100-56 |
| Jan. 4 | at LSU* | ESPN2 | W, 80-72 |
| Jan. 7 | 14 Mississippi State* | ESPNU | L, 64-76 |
| Jan. 11 | at Missouri* | SECN | L, 66-75 |
| Jan. 15 | South Carolina* | SECN | W, 66-63 |
| Jan. 18 | 6 Tennessee* | SECN | W, 76-75 |
| Jan. 21 | at 4 Alabama* | SECN | L, 87-103 |
| Jan. 25 | 9 Kentucky* | ESPN | W, 74-69 |
| Feb. 1 | at Oklahoma* | SECN | L, 67-97 |
| Feb. 4 | at 6 Florida* | SECN | L, 75-86 |
| Feb. 8 | Texas* | SECN | Noon |
| Feb. 11 | Auburn* | SECN | 6 PM |
| Feb. 15 | at Tennessee* | SECN | Noon |
| Feb. 19 | at Kentucky* | SECN | 6 PM |
| Feb. 22 | Ole Miss* | SECN | 2:30 PM |
| Feb. 26 | at Texas A&M* | SECN | 6 PM |
| March 1 | Missouri* | SECN | 5 PM |
| March 4 | Arkansas* | SECN | 9 PM |
| March 8 | at Georgia* | ESPNU | 11 AM |

- ^ Charleston Classic | Charleston, S.C.
- + SEC/ACC Challenge

THE MATCHUP

All-time vs. Texas 4-4 In Nashville (Home) 3-0 Series Streak Texas, W2 **First Meeting** L, 49-55 | Dec. 27, 1955 **Most Recent Meeting** L, 58-72 | Jan. 30, 2016 Vandy's Last Win W, 94-79 | Jan. 21, 1989

- Vanderbilt welcomes Texas to Nashville for the first time as an SEC member. The all-time series is locked at 4-4.
- Five of the eight previous meetings came prior to
- The lone meetings this century came as part of the Big 12/SEC Challenge, both wins for Texas in 2013 and 16.

- Vanderbilt is in the midst of a \$300 million fundraising campaign for athletics called Vandy United.
- A new, state-of-the-art men's and women's basketball operations center and practice facility is slated to open in December which includes offices, practice courts, weight room and locker rooms.
- Vanderbilt also built new game day locker rooms for men's and women's basketball, which were completed in January of 2022.
- The playing surface at Memorial Gymnasium was completely replaced completed in October of 2022.
- A new center-hung videoboard was installed in Memorial prior to the 2023-24 season and eight new videoboards were added to Memorial prior to the start of the 2021-22 season.



NUMBERS ON THE DORES LOCATION 10-1 Home Road 2-4 Neutral 3-1 **SPECIALTY** Overtime 0-0 AP ranked opp. 2-3 AT THE HALF Leading 15-2 Trailing 0-4 0-0 **VANDY SCORING** 75+ points 14-2 Fewer than 75 REBOUNDING Vandy more 9-1 Opponent more 6-5 0-0 **VANDY SHOOTING** 7-1 40-49% 7-2 Under 40% 1-3 35+ % from 3 8-2 **OPPONENT SHOOTING** 2-4 40-49% 7-2 Under 40% 6-0

MOST INDIVIDUAL POINTS 30, Jason Edwards vs. TCU (Dec. 8) MOST INDIVIDUAL REBOUNDS 19. Devin McGlockton vs. SEMO (Nov. 10) MOST INDIVIDUAL ASSISTS 8, AJ Hoggard (2x) vs. UNO (Dec. 30)

MOST INDIVIDUAL BLOCKS 4, Devin McGlockton vs. SEMO

7-5

13-4

BIGGEST LEAD 53 vs. The Citadel (Dec. 18), 01:03 of 2nd **BIGGEST DEFICIT** 22, 2x at Alabama (Jan. 21), 12:22 of 2nd **BIGGEST LEAD IN A LOSS** 13 at Oklahoma (Feb. 1)

BIGGEST DEFICIT IN A WIN 10. 2x last vs. Nevada (Nov. 21) **BIGGEST HALFTIME LEAD** 28 vs. The Citadel (Dec. 18)

17, at Alabama (Jan. 21) **BIGGEST HALFTIME DEFICIT BIGGEST HALFTIME LEAD BLOWN** 4 at Oklahoma (Feb. 1)

BIGGEST HALFTIME DEFICIT ERASED

35+ % from 3

TURNOVERS

Vandy fewer than opp.

MOST POINTS: 1st HALF 52 vs. Jackson State (Nov. 16) 57 vs. UMES (Nov. 4) MOST POINTS: 2nd HALF **FEWEST POINTS: 1st HALF** 28 vs. Mississippi St. (Jan. 7)

FEWEST POINTS: 2nd HALF 36, 3x last vs. Mississippi St. (Jan. 7)

MOST POINTS ALLOWED: 1st HALF 48 at Alabama (Jan. 21) MOST POINTS ALLOWED: 2nd HALF 61 at Oklahoma (Feb. 1)

FEWEST POINTS ALLOWED: 1st HALF 20 vs. Austin Peay (Dec. 21) FEWEST POINTS ALLOWED: 2nd HALF 26 vs. Tenn. Tech (Nov. 29) **BIGGEST MARGIN OF VICTORY** 52 vs. The Citadel (Dec. 18) **BIGGEST MARGIN OF DEFEAT**

30 at Oklahoma (Feb. 1)

Players joined Vanderbilt via the transfer portal.

The Commodores acquired the second-

ranked transfer portal class according to

VANDERBILT ROSTER

| NO. | NAME | POS. | CL. | HT. | WT. | HOMETOWN | PREVIOUS SCHOOL |
|-----|-----------------------|------|-------|-----|-----|---------------------|---------------------------------|
| 0 | Karris Bilal | PG | Fr. | 6-3 | 185 | Atlanta, Ga. | Riverwood International Charter |
| 1 | Jason Edwards | PG | Jr. | 6-0 | 170 | Atlanta, Ga. | North Texas |
| 2 | MJ Collins Jr. | PG | Jr. | 6-4 | 195 | Clover, S.C. | Virginia Tech |
| 3 | Tyler Tanner | PG | Fr. | 6-0 | 165 | Brentwood, Tenn. | Brentwood Academy |
| 4 | Grant Huffman | PG | Gr. | 6-4 | 190 | Aurora, Ohio | Davidson College |
| 5 | Tyler Nickel | PG | Jr. | 6-7 | 220 | Harrisonburg, Va. | Virginia Tech |
| 7 | Graham Calton | PG | Sr. | 6-5 | 210 | Charlotte, N.C. | Charlotte Latin School |
| 10 | Jordan Williams | PG | R-So. | 6-2 | 205 | Houston, Texas | Texas A&M |
| 11 | AJ Hoggard | PG | Gr. | 6-4 | 210 | Coatesville, Pa. | Michigan State |
| 12 | Alex Hemenway | PG | Gr. | 6-4 | 190 | Newburgh, Ind. | Clemson |
| 15 | Coleson Messer | PG | R-Fr. | 6-5 | 210 | Dallas, Texas | Highland Park HS |
| 21 | Hollman Smith | PG | Gr. | 6-0 | 185 | Falls Church, Va. | James Madison |
| 22 | Jaylen Carey | PG | So. | 6-8 | 245 | Davie, Fla. | James Madison |
| 24 | JaQualon "JQ" Roberts | PG | So. | 6-8 | 220 | Bloomington, Ind. | Bloomington North |
| 25 | Miles Keeffe | PG | Jr. | 6-5 | 200 | Novato, Calif. | Southern California Academy |
| 30 | Chris Mañon | PG | Gr. | 6-5 | 210 | New Milford, N.J. | Cornell |
| 33 | Kijani Wright | PG | Jr. | 6-9 | 235 | Los Angeles, Calif. | USC |
| 99 | Devin McGlockton | PG | Jr. | 6-7 | 230 | Cumming, Ga. | Boston College |

Coaching Staff

Head Coach - Mark Byington, 1st season (UNCW, 1988) Assistant Coach - Rick Ray, 1st season (Grand View, 1994) Assistant Coach - Jon Cremins, 1st season (Valdosta State, 2007) Assistant Coach - Xavier Joyner, 1st season (Husson, 1995) Assistant Coach - Matt Bucklin, 1st season (Georgia, 2012)

Assistant Coach - Kenneth Mangrum, 1st season (North Texas, 2002)

Support Staff

Director of Operations - Andy Farrell, 1st season Video Coordinator - Brady Mast, 1st season Strength and Conditioning - Jon Sanderson, 1st season Athletic Trainer - Lance Schuemann, 1st season

PRONUNCIATIONS

0 Karris Bilal KARE-iss buh-LAWL 7 **Graham Calton** CALL-tin 11 AJ Hoggard HOE-guard HOLE-man 21 Hollman Smith 24 JaQualon Roberts juh-KWAY-lin 30 Chris Mañon mon-YŌWN 33 Kijani Wright key-JAWN-ee

Evan Miyakawa.



Vanderbilt's roster ranks ninth nationally in minutes played last season as the Dores welcomed some of the most experienced transfers in the country.



Combined starts among Vanderbilt's 2024-25 roster heading into the season.

BEATING BIG BLUE

- Vanderbilt rode four players in double figures and a havoc-generating defense to a 74-69 win over No. 9 Kentucky last time out.
- Vandy used a 13-2 run over the final five minutes of the first half to build a 41-27 edge at the break.
- In the second half, The Dores again proved clutch down the stretch, outscoring Kentucky 23-11 in the final eight minutes after trailing 58-51.
- Vanderbilt hit 12 threes in the game and was led by Jason Edwards with 18 points.
- The Dores forced 17 Cats' turnovers, including 10 steals.

TAKING DOWN TENNESSEE

- In their first meeting with rival Tennessee under head coach Mark Byington, the Dores earned a thrilling 76-75 win over the No. 6 Volunteers.
- There was nothing fluke-ish about the win, as the Dores erased an early 8-point deficit to lead by six at half. Vanderbilt would build the lead out to 16 in the second half before withstanding a late Vol rally.
- Jason Edwards led Vandy with 18 points. Jaylen Carey (14), Tyler Nickel (13) and AJ Hoggard (11) joined in double figures.
- Carey produced his best performance to date, dropping a double-double with his 14 points and 10 rebounds.
- Vanderbilt outscored Tennessee 34-28 in the paint, 18-9 on second chance points and 20-8 off the bench.
- According to Bart Torvik, Vanderbilt posted a 142.8 adjusted offensive efficiency, the Dores' highest mark of the year.
- Vanderbilt's 76 points are the most scored on Tennessee this season.

VALUING THE BASKETBALL

- Vanderbilt ranks 18th in the nation in turnover rate, committing a TO on just 14.3 percent of its possessions this season.
- On the flip side, the Dores' defense creates turnovers on 22.4 percent of opposing possessions which also ranks 13th nationally.
- Vanderbilt sits 10th among all D-I teams with a 13.9 percent steal rate.
- Vandy ranks 27th nationally, committing just 10.1 turnovers per game.
- The Commodores rank fifth nationally in turnover margin (+5.8) and eighth in steals per game (9.9).
- In the win over Kentucky, Vanderbilt had 21 assists to just five turnovers. Only three power conference teams have produced such a game in conference play this season.

DOUBLE-DOUBLE DEV

- Devin McGlockton notched his fourth double-double of the season on Tuesday at Alabama.
- McGlockton scored 10 points while pulling down 14 rebounds against the Tide.
- McGlockton's four double-doubles surpass his career total enter the season.
- The junior ranks third in the SEC in offensive rebounding, averaging 3.3 per game.

THE BLOCK HEARD 'ROUND BROADWAY

- Graduate Chris Mañon delivered the latest iconic moment in the Vanderbilt vs. Tennessee rivalry, with a game-saving block on Chaz Lanier with five seconds to play.
- Mañon chased down Lanier from behind to pin the potential game-tying layup before Grant Huffman saved the ball from bouncing out of bounds and give the Dores possession.
- The rejection was one of two on the afternoon for Mañon and his 18th of the season.

SIGNATURE WIN(S)

- Vanderbilt secured the first signature win of Mark Byington's tenure with the victory over No. 6 Tennessee.
- The win marked Vanderbilt's first win over an AP ranked foe since March 2023, snapping a skid of 10-straight losses to ranked opponents.
- The win also marked Vandy's first top-10 win since taking down then No. 6 Tennessee in 2023.
- It didn't take long to secure a second signature win, as the Dores downed No. 9 Kentucky seven days later.
- Vandy is now 104-269 all-time vs. ranked teams and 73-90 at home in such matchups.

CAREY COMES THROUGH

- Sophomore Jaylen Carey has put together his best performances in a Vanderbilt uniform in SEC play.
- The sophomore dropped a double-double with 14 points and 10 boards against Tennessee.
- Carey went also for 14 points while grabbing eight boards to help the Dores to victory at LSU in the opener.
- The 14 points marked a season best and matched Carey's career high against DI opposition.
- Carey continued his strong run with 10 points and six boards against Kentucky.
- He posted a season-best 15 points at Florida on 7-of-9 shooting.

GLOCK ON THE BOARDS

- Devin McGlockton has seven 10+ rebound games this season after a 14-board performance at Alabama.
- The seven games are more than McGlockton had in his two seasons at Boston College combined.
- McGlockton is among the nation's leaders in offensive boards, averaging 3.4 per game to rank 24th in the country and second in the SEC.

EDWARDS MEANS DOUBLE DIGITS

- Junior Jason Edwards reached double figures for the 20th time this season with 21 points at Oklahoma.
- In his two seasons at the D-I level, Edwards' 51 games in double figures are tied for seventh in the country.

Games Scoring 10+ points (since 2023-24)

| Player | Games |
|------------------|-------|
| Mark Sears | 56 |
| RJ Davis | 56 |
| Kam Jones | 56 |
| Jalen Jackson | 56 |
| Hunter Sallis | 54 |
| Ryan Kalkbrenner | 53 |
| Ryan Conwell | 52 |
| Jason Edwards | 52 |
| RJ Felton | 52 |
| Eric Dixon | 52 |
| Chaz Lanier | 52 |

TURNOVER TIME

- Vanderbilt forced 25 South Carolina turnovers in its win over the Gamecocks.
- The 25 turnovers created are the most by Vandy in an SEC game since Jan. 29, 2000, when the Dores turned Florida over 26 times.
- The game marks only the fourth time in the past decade an SEC team has created 25 or more turnovers in a conference game.
- The 25 turnovers are the most created in any major conference game (P5 vs. P5) this season.
- The Dores nabbed 15 steals, the most in any SEC game this season. It's the second most steals for Vanderbilt in an SEC game behind only a 16-steal performance against the Gamecocks in 1997.

BIG GAMES

DOUBLE-FIGURE SCORING GAMES

| Name | 24-25 | Career |
|------------------|-------|--------|
| Jason Edwards | 21 | 52 |
| Devin McGlockton | 14 | 42 |
| Tyler Nickel | 12 | 30 |
| AJ Hoggard | 10 | 65 |
| Jaylen Carey | 7 | 16 |
| MJ Collins | 6 | 20 |
| Chris Mañon | 2 | 51 |
| Tyler Tanner | 2 | 2 |
| Grant Huffman | 1 | 44 |

20+ POINT GAMES

| Name | 24-25 | Career |
|------------------|-------|--------|
| Jason Edwards | 7 | 21 |
| Devin McGlockton | 2 | 4 |
| Tyler Nickel | 1 | 2 |
| AJ Hoggard | - | 7 |
| MJ Collins | - | 1 |

30+ POINT GAMES

| Name | 24-25 | Career |
|------------------|-------|--------|
| Jason Edwards | 1 | 6 |
| Devin McGlockton | _ | 1 |

10+ REBOUND GAMES

| Name | 24-25 | Career |
|------------------|-------|--------|
| Devin McGlockton | 7 | 12 |
| Jaylen Carey | 2 | 3 |
| AJ Hoggard | - | 1 |

10+ ASSIST GAMES

| Name | 24-25 | Career |
|------------|-------|--------|
| AJ Hoggard | - | 7 |

DOUBLE-DOUBLES

| Name | 24-25 | Career |
|------------------|-------|--------|
| Devin McGlockton | 4 | 7 |
| Jaylen Carey | 2 | 3 |
| AJ Hoggard | - | 6 |

PROGRAM HISTORY

| Overall (122 seasons) 1,677-1,255 (.572) |
|---|
| SEC Record (91 seasons)723-716 (.502) |
| Record at Memorial Gymnasium862-278 (.756) |
| First game1900 • Nashville YMCA • L, 19-22 |
| NCAA Tournament appearances15 • 10-16 (.385) |
| Elite 8 |
| Sweet 16 6 • 1965, 1974, 1988, 1993, 2004, 2007 |
| NIT appearances14 • 24-13 (.649) |
| NIT title1990 |
| SEC regular season titles 3 • 1965, 1974, 1993 |
| SEC Tournament titles |
| Highest AP ranking2nd • Dec. 28, 1965 |

MEN'S BASKETBALL COMMUNICATIONS

Associate Director • Primary Contact Jacob Bell

jacob.d.bell@vanderbilt.edu • 361-549-3900

Credentials

sportssystems.com/vanderbilt

Media Hub

VUCommodores.com/MBBpressbox

| SEC STANDINGS | | | | | | | | * as of Feb. 6 |
|-------------------|-----|-------|-------|-------|------|------|---------|----------------|
| TEAM | SEC | SEC% | OVR | OVR% | HOME | ROAD | NEUTRAL | STREAK |
| Auburn | 9-0 | 1.000 | 21-1 | 0.955 | 10-0 | 5-1 | 6-0 | W14 |
| Alabama | 8-1 | 0.889 | 19-3 | 0.864 | 10-1 | 6-1 | 3-1 | W5 |
| Florida | 6-3 | 0.667 | 19-3 | 0.864 | 11-1 | 3-2 | 5-0 | W1 |
| Missouri | 6-3 | 0.667 | 17-5 | 0.773 | 15-0 | 2-4 | 0-1 | L1 |
| Texas A&M | 6-3 | 0.667 | 17-5 | 0.773 | 10-1 | 3-3 | 4-1 | W2 |
| Tennessee | 6-4 | 0.600 | 19-4 | 0.826 | 13-1 | 3-3 | 3-0 | W2 |
| Ole Miss | 6-4 | 0.600 | 17-6 | 0.739 | 11-2 | 3-3 | 3-1 | W1 |
| Mississippi State | 4-5 | 0.444 | 16-6 | 0.727 | 8-3 | 4-2 | 4-1 | L2 |
| Vanderbilt | 4-5 | 0.444 | 16-6 | 0.727 | 11-1 | 2-4 | 3-1 | L2 |
| Kentucky | 4-5 | 0.444 | 15-7 | 0.682 | 9-2 | 2-4 | 4-1 | L2 |
| Georgia | 4-6 | 0.400 | 16-7 | 0.696 | 13-1 | 1-5 | 2-1 | W1 |
| Texas | 4-6 | 0.400 | 15-8 | 0.652 | 10-4 | 3-3 | 2-1 | L1 |
| Oklahoma | 3-6 | 0.333 | 16-6 | 0.727 | 9-2 | 1-4 | 6-0 | L1 |
| Arkansas | 3-6 | 0.333 | 14-8 | 0.636 | 9-3 | 3-3 | 2-2 | W2 |
| LSU | 1-8 | 0.111 | 12-10 | 0.545 | 10-3 | 1-5 | 1-2 | L5 |
| South Carolina | 0-9 | 0.000 | 10-12 | 0.455 | 8-6 | 1-5 | 1-1 | L9 |

DORES DON'T QUIT

- Vanderbilt has shown a knack for the comeback in erasing early deficits in SEC play.
- Against No. 14 Mississippi State, the Dores trailed by 22 early in the second half, only to cut the lead to five with four minutes to play.
- At Missouri, the Tigers' hot-shooting start helped Mizzou build a 17-point lead in the first half. Vandy rallied down the stretch, closing within one with 5:30 to play.

HUFFMAN HITS HIGH

- Grad transfer Grant Huffman scored a season-high 12 points against Mississippi State.
- Huffman was 4-of-5 from the floor, including a pair of three-pointers, while adding a steal and assist.
- The veteran hit 1,000 career points against Mizzou.

TANNER FINALLY TURNS IT OVER

- Freshman Tyler Tanner's incredible run of turnoverfree basketball ended at 320 minutes. Tanner was whistled for an offensive foul to end the run.
- Tanner was assessed a second turnover against South Carolina after being tagged with an offsetting technical.
- Tanner committed his first two live ball turnovers at Oklahoma, going over 400 minutes before coughing it up.

BYINGTON'S BEGINNING

- At 12-1, Mark Byington's Commodores produced the best 13-game start under a first-year coach in program history.
- This season is just the fourth time the Dores navigated nonconference play with 1 or fewer losses in the shot clock era (1985).

STARTING SEC IN STYLE

- Vanderbilt earned an 80-72 win at LSU in head coach Mark Byington's SEC debut.
- The Commodores were the only SEC team to win on the road in the opening day of conference action.
- Vandy's win was its first in Baton Rouge since December 2016.
- The Dores out-rebounded the Tigers 37-27, including 17-5 on the offensive glass, and capitalized with an 18-4 edge in second chance points.

DORES CAN SCORE

- Vanderbilt ranks 39th nationally in scoring offense, averaging 80.9 ppg.
- The Dores have reached 80 points 12 times this season. In 2023-24, Vandy hit 80 on just two occasions.

HELPFUL HOGGARD

- For the second time this season, AJ Hoggard dished out eight assists in the win over New Orleans.
- He's racked up five or more assists eight times this season.
- Hoggard's 90 assists lead the Dores while his 4.5 assists per game ranks fourth in the SEC.

TERRIFIC TANNER

- True freshman Tyler Tanner began his career with 320 minutes of turnover-free basketball.
- He was the only player in the country to play more than 200 minutes this season without committing a turnover.
- Since 1996-97, Tanner's 270 minutes are the most by any player to not commit a turnover in nonconference action. Only three other players have played more than 200 minutes without a TO in nonconference games.

ZERO TURNOVERS IN NONCON (200+MIN)

| <u>Player</u> | School | Year | Mins |
|---------------|------------|-------|------|
| Tyler Tanner | Vanderbilt | 24-25 | 270 |
| Kerwin Walton | Texas Tech | 23-24 | 231 |
| Obij Aget | New Mexico | 16-17 | 208 |
| Puff Johnson | Penn State | 23-24 | 204 |

- Tanner leads all freshman with 41 steals this season.
- He's also had multiple steals in 13-of-18 games with three or more takeaways in seven contests.

HOGGARD TAKEOVER

- AJ Hoggard delivered in the clutch at LSU, scoring 12 of his team-high 17 points in the final 6:26 of the game.
- With LSU leading 56-55 with 6:34 to play, Hoggard scored nine of Vandy's next 11 points to push the Dores in front by seven.
- Hoggard's 12-point finishing stretch included a pair of threes and an and-1 jumper.

EDWARDS' ELECTRIC RUN

- Junior Jason Edwards scored in double figures in 41-straight games dating back to last season at North Texas before having the run snapped against Mississippi State. The streak was the longest active streak in D-I basketball.
- He is averaging 17.3 ppg to lead the Dores this season and ranks eighth in the SEC in scoring.
- Edwards has reached double figures in 20-of-21 games this season and surpassed 15 points 17 times.
- The guard recorded his first 30-point game in the black and gold in the win vs. TCU. It was the sixth 30-point game of his career at the D-I level. He is tied for 11th among active players in career 30-point games.

SEC STAT RANKINGS

| TEAM | | |
|-------------------------------|------|-------|
| STAT | RANK | VALUE |
| Assist-Turnover Ratio | 6th | 1.4 |
| Assists per Game | 8th | 14.6 |
| Bench Points | 3rd | 32.0 |
| Blocks per Game | 12th | 4.2 |
| Effective FG% | 9th | 52.9 |
| Fast Break Points | 6th | 13.2 |
| Field Goal % | 10th | 46.2 |
| Field Goal % Defense | 16th | 45.4 |
| Fouls per Game | 8th | 16.9 |
| Free Throw Attempts per Game | 12th | 20.2 |
| Free Throw % | 6th | 73.9 |
| Free Throws Made per Game | 11th | 15.0 |
| Rebound Margin | 14th | 0.0 |
| Defensive Rebounds per Game | 16th | 23.2 |
| Offensive Rebounds per Game | 8th | 11.5 |
| Total Rebounds per Game | 14th | 34.6 |
| Scoring Defense | 12th | 71.6 |
| Scoring Margin | 9th | +9.3 |
| Scoring Offense | 6th | 80.9 |
| Three Point Attempts per Game | 8th | 25.3 |
| Three Point % | 12th | 32.9 |
| Three Point % Defense | 16th | 37.1 |
| Three Pointers per Game | 10th | 8.3 |
| Turnover Margin | 2nd | +5.5 |
| Turnovers Forced per Game | 1st | 15.6 |
| Steals per Game | 2nd | 9.6 |
| Turnovers per game | 4th | 10.2 |
| | | |

SEC INDIVIDUAL LEADERS

| STAT | PLAYER | RANK | VALUE |
|----------|------------------|------|-------|
| Ast/TO | AJ Hoggard | 9th | 2.0 |
| Assists | AJ Hoggard | 4th | 96 |
| Ast/Gm | AJ Hoggard | 5th | 4.6 |
| Dbl-Dbl | Devin McGlockton | 7th | 4 |
| FG Att. | Jason Edwards | 9th | 265 |
| FG% | Jason Edwards | 10th | 45.3 |
| FT Att. | Jason Edwards | 5th | 123 |
| FT% | Jason Edwards | 10th | 84.6 |
| FT Made | Jason Edwards | 3rd | 104 |
| Points | Jason Edwards | 5th | 387 |
| PPG | Jason Edwards | 5th | 17.6 |
| Reb. | Devin McGlockton | 8th | 173 |
| O Reb/Gm | Devin McGlockton | 2nd | 3.4 |
| Reb/Gm | Devin McGlockton | 8th | 7.9 |
| Steals | Tyler Tanner | 3rd | 46 |
| Stl/Gm | Tyler Tanner | 3rd | 2.1 |
| | | | |

POINT GUARD U

- Yes, all 18 Commodores are listed as point guards.
- Coach Byington's system features a "positionless" concept: Everyone is interchangeable in the offense, everyone can bring the ball up the floor, everyone can initiate the offense, everyone can shoot.
 - "To me there's only two positions; you're either player or you're not a player. If you ask somebody 'What is a point guard?' they'll say 'It's a playmaker, it's a decision maker, it's somebody that brings the ball down the court.' Well, we have a lot of guys that do that."

DORE DETAILS



I JASON EDWARDS

6-1 • 175 • Jr.

| | | MIN/G | | | | | | | | | |
|--------|-------|-------|------|------|------|-----|-----|----|---|------|--|
| 24-25 | 22-13 | 24.3 | .453 | .374 | .846 | 2.1 | 1.5 | 19 | 0 | 17.6 | |
| CAREER | 56-35 | 29.3 | .434 | .358 | .823 | 2.3 | 1.4 | 47 | 4 | 18.5 | |

· 40-straight games in double figures

- All-AAC first team selection in 23-24
- 23-24 NABC first team All-District
- · Scored 650 points, 5th in UNT history
- Six games of 30+ points
- CSC Academic All-District in 23-24

CAREER SEASON 37 vs. Tulane (1/6/24) PTS 30 vs. TCU (12/8/24) 5, 5x last vs. UNO (12/30/24)

5 vs. UMES (11/4/24) AST 6 vs. UMES (11/4/24)



2 MJ COLLINS JR.

6-4 • 190 • Jr.

| | GP-GS | MIN/G | FG% | 3FG% | F1% | R/G | A/G | SIL | RLK | PTS/G |
|--------|-------|-------|------|------|------|-----|-----|-----|-----|-------|
| 24-25 | 22-1 | 21.7 | .425 | .294 | .722 | 2.4 | 0.5 | 15 | 0 | 7.7 |
| CAREER | 88-45 | 25.7 | .366 | .280 | .793 | 2.5 | 1.7 | 57 | 4 | 6.2 |

- · Has two, 11-0 runs on his own this season (Nevada, VT)
- Averaged 12.3 ppg in March 2024 on 45% FG and 42% from 3-pt range
- Earned All-ACC Academic honors in 23-24

TOP GAMES

REB 5, 2x last vs. UNO (12/30/24)

TOP GAMES

CAREER SEASON 20 vs. Louisville (12/3/23) PTS 15, 2x last at VT (12/4/24) 8, Notre Dame (3/9/24) REB 5 at Mizzou (1/11/25) 7 vs. Clemson (1/10/24) AST 2 vs. UMES (11/4/24)



3 TYLER TANNER

6-0 • 170 • Fr.

| | | MIN/G | | | | | | | | |
|--------|------|-------|------|------|------|-----|-----|----|---|-----|
| 24-25 | 22-0 | 20.4 | .473 | .277 | .714 | 2.2 | 2.0 | 46 | 4 | 6.1 |
| CAREER | 22-0 | 20.4 | .473 | .277 | .714 | 2.2 | 2.0 | 46 | 4 | 6.1 |

- Two-time Tennessee Gatorade Player of the Year
- 2024 TSSAA Division II-AA Mr. Basketball
- Avg. 26.2 ppg, 4.4 reb, 3.5 stl, 3.3 ast as Sr.
- No. 1 recruit in Tenn., top-150 nationally
- Mom & Dad played basketball at Rice

CAREER SEASON PTS 16 vs. UNO (12/30/24) **REB** 7 vs. UNO (12/30/24) **AST** 5 vs. Austin Peay (12/21/24)



4 GRANT HUFFMAN

6-4 • 190 • Gr.

| | GP-GS | MIN/G | FG% | 3FG% | FT% | R/G | A/G | STL | BLK | PTS/0 |
|--------|--------|-------|------|------|------|-----|-----|-----|-----|-------|
| 24-25 | | | | | | | | | | |
| CAREER | 138-85 | 24.9 | .466 | .292 | .665 | 3.1 | 2.9 | 154 | 19 | 7.: |

- Matched career-high with 4 steals at VT
- Played four seasons at Davidson
- Averaged career-best 12.8 points, 5.3 assists and 5.1 rebounds in '23-24
- Led A-10 and ranked top-40 nationally in assists per game last season

TOP GAMES

TOP GAMES

SEASON CAREER 24, 2x, at Fordham (1/17/24) PTS 12 vs. Miss St. (1/7/25) **REB** 5 vs. Cal (11/13/24) 8, 2x last at St. Joe's (3/9/24) **AST** 6 vs. Cal (11/13/24) 11 at Charlotte (11/29/23)



5 TYLER NICKEL

6-7 • 220 • Jr.

| | GP-GS | MIN/G | FG% | 3FG% | FT% | R/G | A/G | STL | BLK | PTS/G |
|--------|-------|-------|------|------|------|-----|-----|-----|-----|-------|
| | 22-22 | | | | | | | | | |
| CAREER | 80-29 | 18.3 | .422 | .374 | .833 | 1.8 | 0.9 | 30 | 22 | 7.0 |

- Made career-high six threes against Seton Hall (Nov. 22)
- Played 23-24 season at Virginia Tech and 22-23 season at North Carolina
- Shot 39.9% from three-point range in

TOP GAMES

CAREER SEASON PTS 24 vs. Seton Hall (11/22/24) 24 vs. Clemson (1/10/24) 8 vs. SEMO (11/10/24) **REB** 8 vs. SEMO (11/10/24) **AST** 2, 4x last vs. UNO (12/30/24) 6 vs. Virginia (2/19/24)



11 AJ HOGGARD

6-4 • 220 • Gr. • HOE-guard

| | GP-GS | MIN/G | FG% | 3FG% | FI% | R/G | A/G | SIL | BLK | PTS/G |
|--------|---------|-------|------|------|------|-----|-----|-----|-----|-------|
| | 21-20 | | | | | | | | | |
| CAREER | 152-103 | 24.0 | .407 | .308 | .736 | 2.8 | 4.6 | 143 | 49 | 8.9 |

- Played four seasons at Michigan State
- Ranks third among active players with 609 career assists
- · Shot career-best .347 from three in 23-24
- Led nation in assist rate in 2021-22

TOP GAMES

CAREER SEASON 25 vs. Kansas State (3/23/23) PTS 18 vs. Nevada (11/21/24) 10 vs. Maryland (2/7/23) **REB** 5 vs. Cal (11/13/24) 14 at Nebraska (2/28/23) **AST** 8, 2x last vs. UNO (12/30/24)



12 ALEX HEMENWAY

6-4 • 190 • Gr. GD-GS MIN/G EG% 3EG% ET% D/G A/G STI RIK DTS/G

| | 0. 00 | | . 0 /0 | 31 0 /0 | 1 1 /0 | ,0 | 740 | ٠. ـ | DLIN | |
|--------|-------|------|--------|---------|--------|-----|-----|------|------|-----|
| 24-25 | | | | | | | | | | |
| CAREER | 95-25 | 16.6 | .446 | .429 | .761 | 1.3 | 0.6 | 0.3 | 0.1 | 5.3 |

- · Played five seasons at Clemson · Battled injuries in final two seasons with
- One of the best 3-point shooters in the country, hitting at .429 for his career

TOP GAMES

| SEASON | CAREER |
|--------|-----------------------------------|
| PTS | 18 vs. USC Upstate (11/15/22) |
| REB | 6 vs. Cal (11/26/22) |
| AST | 3, 3x last vs. Winthrop (11/6/23) |
| | |



22 JAYLEN CAREY

6-8 • 265 • So.

| | GP-GS | MIN/G | FG% | 3FG% | FI% | R/G | A/G | SIL | RLK | PTS/G |
|--------|-------|-------|------|------|------|-----|-----|-----|-----|-------|
| 24-25 | 22-1 | 19.3 | .468 | .241 | .556 | 5.4 | 0.8 | 13 | 15 | 7.6 |
| CAREER | 58-1 | 16.5 | .574 | .265 | .532 | 4.7 | 0.8 | 37 | 26 | 7.2 |

- Played freshman season for coach Byington at JMU
- Son of Miami All-American & Pro-Bowler Vernon Carey, brother of Duke standout Vernon Carev Jr.
- Scored 13 points in SBC Championship

TOP GAMES

SEASON CAREER PTS 15 at Florida (2/4/25) 16 vs. Keystone (12/3/23) **REB** 10, 2x last vs. Tenn. (1/18/25) 10, 3x last vs. Tenn. (1/18/25)

AST 4 vs. Austin Peay (12/21/24) 4 vs. Austin Peay (12/21/24)



24 JAOUALON "JO" ROBERTS

6-8 • 230 • So. • juh-KWAY-lin CD CC MINIC FCO/ 3FCO/

| | | UP-U3 | MIIN/G | FG70 | 3FG70 | F I 70 | K/G | A/G | SIL | DLK | F13/0 |
|---|-------|-------|--------|------|-------|--------|-----|-----|-----|-----|-------|
| | 24-25 | 12-0 | 5.0 | .625 | .000 | .800 | 0.8 | 0.1 | 2 | 3 | 1.5 |
| C | AREER | 38-4 | 10.8 | .362 | .250 | .707 | 1.8 | 0.3 | 11 | 11 | 2.1 |

- Played in 26 games as a freshman
- · Scored season-best 10 points in SEC Tournament vs. Arkansas
- · Averaged 9.0 ppg and 3.7 reb over final three games

TOP GAMES

TOP GAMES

PTS 11 vs. Tenn. Tech (11/29/24)

REB 8 vs. Austin Peay (12/21/24)

SEASON

CAREER SEASON PTS 9 vs. UMES (11/4/24) 10 vs. Arkansas (3/13/24) 7 vs. Florida (3/9/24) **REB** 3 vs. UMES (11/4/24) 2, 2x last vs. LSU (3/2/24) AST 1 vs. Jackson St. (11/16/24)

CAREER

25 vs. Dartmouth (2/17/24)

7 vs. Columbia (1/9/24)

7 vs. Arizona St. (3/4/24)

3 vs. Bakersfield (11/9/23)

11, 2x last vs. Princeton (1/27/24)



30 CHRIS MAÑON

6-5 • 215 • Gr. • mon-YŌWN

| | GP-GS | MIN/G | FG% | 3FG% | FT% | R/G | A/G | STL | BLK | PTS/G |
|--------|--------|-------|------|------|------|-----|-----|-----|-----|-------|
| 24-25 | 22-15 | 16.5 | .500 | .174 | .781 | 3.0 | 1.3 | 35 | 22 | 4.7 |
| CAREER | 105-73 | 19.4 | .532 | .301 | .717 | 3.6 | 2.1 | 208 | 62 | 9.8 |

- · Played three seasons at Cornell
- Unanimous 2023-24 All-Ivy first team selection
- First-team NABC All-District
- Led Ivy with 2.17 steals per game
- 21 double-digit scoring games in 23-24
 - **AST** 3, 2x last vs. UNO (12/30/24)

RFR

ΔST

| TOP GAMES | |
|-----------|--------------------------------|
| SEASON | CAREER |
| PTS | 12, 2x vs. Oregon St. (2/3/24) |



33 KIJANI WRIGHT

6-9 • 235 • Jr. • key-JAWN-ee

| | GP-GS | MIN/G | FG% | 3FG% | FI% | R/G | A/G | STL | BLK | PTS/G |
|--------|-------|-------|------|------|-----|-----|-----|-----|-----|-------|
| 24-25 | | | | | | | | | | |
| CAREER | 57-0 | 10.0 | 5/10 | 000 | 691 | 2.2 | 0.4 | Λ1 | 0.4 | 2.0 |

- · Played first two seasons at USC Former McDonald's All-American and a
- top-60 recruit • Won gold with Team USA at 2019 FIBA
- Americas Championship (U16)

TOP GAMES

| ı | | | | |
|---|------|----------------------------|-----------------------------|--|
| | SEAS | ON | CAREER | |
| | PTS | 24 vs. UMES (11/4/24) | 30 at Georgia Tech (1/6/24) | |
| | REB | 19 vs. SEMO (11/10/24) | 19 vs. SEMO (11/10/24) | |
| | AST | 2. 4x last at VT (12/4/24) | 5 at UNLV (3/24/24) | |



6-7 • 230 • Jr. GD-GS MIN/G EG% 3EG% ET% D/G A/G STI RIK DTS/G

| | GF-G3 | MIN/O | F G 70 | 31070 | F 1 70 | K/G | n/0 | JIL | DLK | F 13/0 |
|--------|-------|-------|--------|-------|--------|-----|-----|-----|-----|--------|
| 24-25 | 22-22 | 24.3 | .624 | .400 | .674 | 7.9 | 0.9 | 14 | 27 | 11.5 |
| CAREER | 91-68 | 24.1 | .584 | .395 | .732 | 5.8 | 1.0 | 51 | 80 | 9.0 |

- Played first two seasons at Boston College • Ranked fourth in ACC with 2.64 offensive rebounds per game in 23-24
- First Dore to ever shoot 1.000 on 10+ FGA in 24-pt, 13-reb debut vs. UMES (11/4)

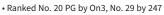
VANDERBILT COMMODORES // THE FIRST IN COLLEGE BASKETBALL



O KARRIS BILAL

6-2 • 190 • Fr. • CARE-iss buh-LAWL

| | GP-GS | MIN/G | FG% | 3FG% | FT% | R/G | A/G | STL | BLK | PTS/G |
|--------|-------|-------|-----|------|-----|-----|-----|-----|-----|-------|
| 24-25 | | | | | | | | | | |
| CAREER | | | | | | | | | | |



- Avg. 26.0 ppg, 5.4 reb in 2023-24
- Two-time Georgia All-State selection
- Two-time 6A best scorer in Ga.



| SEASON | CAREER |
|--------|--------------------------|
| PTS | 25 vs. Yale (3/14/23) |
| REB | 10 vs. Ole Miss (2/4/23) |
| AST | 4 vs. MVSU (12/13/20) |



7 GRAHAM CALTON

6-4 • 225 • Sr. • *CALL-tin*

| | GP-GS | MIN/G | FG% | 3FG% | FT% | R/G | A/G | STL | BLK | PTS/G |
|--------|-------|-------|------|------|------|-----|-----|-----|-----|-------|
| 24-25 | 8-0 | 1.9 | .333 | .000 | .000 | 0.1 | 0.0 | 0 | 0 | 0.3 |
| CAREER | 25-0 | 3.5 | .167 | .133 | .222 | 0.3 | 0.1 | 4 | 0 | 0.4 |

• Majoring in Neuroscience

• Spent the summer interning as a research assistant for Dr. Carrie Jones at Vanderbilt

TOP GAMES

| SEAS | ON | CAREER |
|------|----|--------------------------------|
| PTS | | 4 at Tennessee (2/17/24) |
| REB | | 2 vs. Dartmouth (12/30/24) |
| ΔST | | 1. 2x last vs. SELA (12/30/22) |



10 JORDAN WILLIAMS

6-2 • 215 • R-So.

| | GP-GS | MIN/G | FG% | 3FG% | F1% | R/G | A/G | SIL | RFK | P15/G |
|--------|-------|-------|------|------|------|-----|-----|-----|-----|-------|
| 24-25 | 10-0 | 3.7 | .455 | .200 | .500 | 0.6 | 0.0 | 0 | 0 | 1.2 |
| CAREER | 37-10 | 8.7 | .333 | .243 | .625 | 1.1 | 0.4 | 8 | 3 | 1.4 |

• Began career at Texas A&M in 22-23

• Scored seven points at Florida (2/24/24)

• Redshirted in his first season in Nashville

• Produced two blocks at Memphis (12/23/24)

TOP GAMES

| SEAS | ON | CAREER | |
|------|-------------------------------|--------------------------------|--|
| PTS | 3 vs. Tenn. Tech (11/29/24) | 7 at Florida (2/24/24) | |
| REB | 1, 5x last vs. TTU (11/29/24) | 4, 2x last vs. Mizzou (2/3/24) | |
| AST | 3 vs. Tenn. Tech (11/29/24) | 3 vs. NC State (11/23/23) | |



15 COLESON MESSER

6-4 • 210 • R-Fr.

| | GP-GS | MIN/G | FG% | 3FG% | FT% | R/G | A/G | STL | BLK | PTS/G |
|--------|-------|-------|------|------|------|-----|-----|-----|-----|-------|
| 24-25 | 8-0 | 2.2 | .000 | .000 | .000 | 0.4 | 0.4 | 1 | 0 | 0.0 |
| CAREER | 8-0 | 2.2 | .000 | .000 | .000 | 0.4 | 0.4 | 1 | 0 | 0.0 |

TOP GAMES

SEASON CAREER PTS REB 1, 2x last vs. Cit. (12/18/24) **AST** 1, 2x last vs. Cit. (12/18/24)



21 HOLLMAN SMITH

5-10 • 185 • Gr. • WHOLE-man

| | GP-GS | MIN/G | FG% | 3FG% | FT% | R/G | A/G | STL | BLK | PTS/G |
|--------|-------|-------|------|------|-------|-----|-----|-----|-----|-------|
| 24-25 | 6-0 | 1.6 | .000 | .000 | .000 | 0.5 | 0.0 | 0 | 0 | 0.0 |
| CAREER | 38-0 | 2.9 | .324 | .261 | 1.000 | 0.6 | 0.1 | 3 | 0 | 0.9 |

• Played four seasons for coach Byington at James Madison

• Earned undergrad degree in poitical science

TOP GAMES

| SEAS | ON | CAREER |
|------|----------------------|----------------------------------|
| PTS | | 6 vs. Valley Forge (11/7/22) |
| REB | 2 vs. UMES (11/4/24) | 4 vs. Gallaudet (12/10/22) |
| AST | | 1. 3x last at Buffalo (11/12/22) |



25 MILES KEEFFE

6-5 • 200 • Jr. • *KEEF*

| | GP-GS | MIN/G | FG% | 3FG% | FT% | R/G | A/G | STL | BLK | PTS/G |
|--------|-------|-------|------|------|------|-----|-----|-----|-----|-------|
| | 8-0 | | | | | | | | | |
| CAREER | 16-1 | 3.1 | .222 | .200 | .875 | 0.4 | 0.1 | 0 | 0 | 0.8 |

• Spent summer interning with Alta Park Capital in New York City

TOP GAMES

| 101 | OAIIIE | |
|------|-------------------------------|-------------------------------|
| SEAS | ON | CAREER |
| PTS | 7 vs. Citadel (12/18/24) | 7 vs. Citadel (12/18/24) |
| REB | 2 vs. Citadel (12/18/24) | 2 vs. Citadel (12/18/24) |
| AST | 1, 2x last vs. UNO (12/30/24) | 1, 2x last vs. UNO (12/30/24) |

THREE BALLS

CHARITY STRIPE

NATIONAL LEADERS

| | | | POINT | | | | POINT | | | | |
|---------------|---------|-------|--------------|----------------|-------|-------|--------------|-----------|------------------|------|-------|
| GAME | VANDY | OPP | DIFFERENTIAL | GAME | VANDY | OPP | DIFFERENTIAL | STAT | PLAYER | RANK | VALUE |
| UMES | 8-34 | 7-21 | +3 | UMES | 22-33 | 10-19 | +12 | TO Margin | Team | 5th | 6.0 |
| SEMO | 3-25 | 12-25 | -27 | SEMO | 32-41 | 8-13 | +24 | Stl/Gm | Team | 8th | 9.9 |
| Cal | 7-25 | 5-14 | +6 | Cal | 8-15 | 16-21 | -8 | Bench Pts | Team | 11th | 33.3 |
| Jackson St. | 16-38 | 7-19 | +27 | Jackson St. | 12-17 | 24-30 | -12 | TO Forced | Team | 15th | 15.9 |
| Nevada | 6-15 | 6-15 | | Nevada | 11-18 | 7-10 | +4 | Pt Margin | Team | 27th | +12.3 |
| Seton Hall | 10-27 | 7-21 | +9 | Seton Hall | 10-12 | 7-11 | +3 | TO/Gm | Team | 18th | 9.9 |
| Drake | 4-21 | 5-15 | -3 | Drake | 18-24 | 18-20 | | Ast/TO | Team | 31st | 1.5 |
| Tenn. Tech | 11-31 | 8-23 | +9 | Tenn. Tech | 10-12 | 8-10 | +2 | PPG | Team | 33rd | 81.9 |
| Virginia Tech | 9-27 | 8-29 | +3 | Virginia Tech | 13-18 | 10-13 | +3 | FB Pts | Team | 40th | 14.0 |
| TCU | 6-22 | 10-17 | -12 | TCU | 27-33 | 14-26 | +13 | | | | |
| The Citadel | 12-23 | 7-26 | +15 | The Citadel | 17-21 | 8-17 | +9 | | | | |
| Austin Peay | 8-18 | 2-19 | +18 | Austin Peay | 19-27 | 15-22 | +4 | O Reb/Gm | Devin McGlockton | 23rd | 3.4 |
| New Orleans | 14-34 | 4-17 | +30 | New Orleans | 14-15 | 14-23 | | Steals | Tyler Tanner | 31st | 44 |
| LSU | 8-26 | 5-18 | +9 | LSU | 16-24 | 19-23 | -3 | Stl/Gm | Tyler Tanner | 31st | 2.2 |
| Miss St. | 5-26 | 6-16 | -3 | Miss St. | 15-20 | 16-19 | -1 | | | | |
| Mizzou | 8-18 | 10-24 | -6 | Mizzou | 16-20 | 17-25 | -1 | | | | |
| South Carolin | ia 4-21 | 7-16 | -9 | South Carolina | 16-21 | 18-23 | -2 | | | | |
| Tennessee | 8-21 | 10-21 | -6 | Tennessee | 16-19 | 17-21 | -1 | | | | |
| Alabama | 11-26 | 8-22 | +9 | Alabama | 14-18 | 23-34 | -9 | | | | |
| Kentucky | 12-33 | 9-23 | +9 | Kentucky | 4-11 | 8-13 | -4 | | | | |
| Oklahoma | 7-26 | 11-20 | -12 | Oklahoma | 12-14 | 14-22 | -2 | | | | |
| Florida | 6-19 | 10-21 | -12 | Florida | 7-12 | 14-23 | -7 | | | | |
| | | | | | | | | | | | |

BENCH PRODUCTION

SPECIALTY STATS

IMPACT RUNS

| | | | VANDY LEADING | | | OFF | SECOND | | (S | tart Sco | re) | |
|---------------|-----------|------|---------------------|----------------|-------|-----|--------|----|---------------|----------|-----------------|-------------|
| GAME | VU-OPP | DIFF | BENCH SCORER | GAME | PAINT | TO | CHANCE | FB | GAME | RUN | TIME | FINAL SCORE |
| UMES | 39-15 | +24 | Carey, 13 | UMES | 52 | 25 | 26 | 17 | SEMO | 14-4 | 18:51-16:10 (2) | W, 85-76 |
| SEMO | 33-16 | +17 | Hoggard, 11 | SEMO | 42 | 12 | 22 | 2 | | (42-41) | | |
| Cal | 28-24 | +4 | Tanner, 14 | Cal | 50 | 32 | 5 | 30 | Cal | 12-0 | 9:50-7:45 (1) | W, 85-69 |
| Jackson St. | 33-16 | +17 | Carey, 11 | Jackson St. | 32 | 25 | 10 | 20 | | (20-18) | | |
| Nevada | 24-28 | -4 | Collins, 15 | Nevada | 38 | 17 | 10 | 10 | Jackson St. | 11-0 | 12:28-9:58 (1) | W, 94-81 |
| Seton Hall | 16-23 | -7 | Carey, 6 | Seton Hall | 32 | 19 | 9 | 10 | | (18-17) | | |
| Drake | 25-11 | +14 | Mañon & Collins, 9 | Drake | 40 | 22 | 14 | 8 | Nevada | 20-4 | 13:12-7:54 (1) | W, 73-71 |
| Tenn. Tech | 44-20 | +24 | Edwards, 23 | Tenn. Tech | 36 | 21 | 14 | 23 | | (6-16) | | |
| Virginia Tech | n 49-20 | +29 | Edwards, 19 | Virginia Tech | 36 | 28 | 7 | 12 | Seton Hall | 11-0 | 8:48-5:42 (1) | W, 76-60 |
| TCU | 52-26 | +26 | Edwards, 30 | TCU | 38 | 22 | 15 | 27 | | (15-15) | | |
| The Citadel | 54-26 | +28 | Edwards, 19 | The Citadel | 52 | 35 | 18 | 15 | Tenn. Tech | 11-0 | 16:54-14:23 (2) | W, 87-56 |
| Austin Peay | 43-10 | +33 | Edwards, 16 | Austin Peay | 42 | 25 | 6 | 21 | | (45-36) | | |
| New Orleans | 49-27 | +22 | Edwards, 17 | New Orleans | 44 | 34 | 23 | 24 | Virginia Tech | 11-0 | 11:28-9:05 (1) | W, 80-64 |
| LSU | 40-8 | +32 | Carey & Collins, 14 | LSU | 36 | 18 | 18 | 11 | | (15-16) | | |
| Miss St. | 18-11 | +7 | Tanner, 9 | Miss St. | 30 | 11 | 13 | 4 | TCU | 9-0 | 9:02-5:28 (2) | W, 83-74 |
| Mizzou | 36-18 | +18 | Edwards, 20 | Mizzou | 24 | 19 | 12 | 6 | | (59-58) | | |
| South Caroli | ina 19-15 | +4 | Collins, 9 | South Carolina | 34 | 22 | 11 | 5 | Tennessee | 12-0 | 18:39-16:39 (2) | W, 76-75 |
| Tennessee | 20-8 | +12 | Carey, 14 | Tennessee | 34 | 21 | 18 | 9 | | (41-40) | | |
| Alabama | 22-52 | -30 | Collins, 10 | Alabama | 34 | 8 | 11 | 16 | | | | |
| Kentucky | 22-13 | +9 | Carey, 10 | Kentucky | 32 | 14 | 9 | 10 | | | | |
| Oklahoma | 34-12 | -22 | Tanner, 6 | Oklahoma | 30 | 16 | 5 | 6 | | | | |
| Florida | 26-21 | +5 | Carey, 15 | Florida | 42 | 15 | 9 | 4 | | | | |

DORES AT TIPOFF

| DATE | OPPONENT | STARTING FIVE |
|---------|-------------------|---|
| Nov. 4 | UMES | Edwards-Collins JrHuffman-Nickel-McGlockton |
| Nov. 10 | SEMO | Edwards-Huffman-Nickel-Carey-McGlockton |
| Nov. 13 | Cal | Edwards-Huffman-Nickel-Hoggard-McGlockton |
| Nov. 16 | Jackson State | Edwards-Huffman-Nickel-Hoggard-McGlockton |
| Nov. 21 | vs. Nevada | Edwards-Huffman-Nickel-Hoggard-McGlockton |
| Nov. 22 | vs. Seton Hall | Edwards-Huffman-Nickel-Hoggard-McGlockton |
| Nov. 24 | vs. Drake | Edwards-Huffman-Nickel-Hoggard-McGlockton |
| Nov. 29 | Tennessee Tech | Mañon-Huffman-Nickel-Hoggard-McGlockton |
| Dec. 4 | at Virginia Tech | Mañon-Huffman-Nickel-Hoggard-McGlockton |
| Dec. 8 | vs. TCU | Mañon-Huffman-Nickel-Hoggard-McGlockton |
| Dec. 18 | The Citadel | Mañon-Huffman-Nickel-Hoggard-McGlockton |
| Dec. 21 | Austin Peay | Mañon-Huffman-Nickel-Hoggard-McGlockton |
| Dec. 30 | New Orleans | Mañon-Huffman-Nickel-Hoggard-McGlockton |
| Jan. 4 | at LSU | Mañon-Huffman-Nickel-Hoggard-McGlockton |
| Jan. 7 | Mississippi State | Mañon-Huffman-Nickel-Hoggard-McGlockton |
| Jan. 11 | at Mizzou | Mañon-Huffman-Nickel-Hoggard-McGlockton |
| Jan. 15 | South Carolina | Mañon-Edwards-Nickel-Hoggard-McGlockton |
| Jan. 18 | Tennessee | Mañon-Edwards-Nickel-Hoggard-McGlockton |
| Jan. 21 | at Alabama | Mañon-Edwards-Nickel-Hoggard-McGlockton |
| Jan. 25 | Kentucky | Mañon-Edwards-Nickel-Hoggard-McGlockton |
| Feb. 1 | at Oklahoma | Mañon-Edwards-Nickel-Hoggard-McGlockton |
| Feb. 4 | at Florida | Mañon-Edwards-Nickel-Hoggard-McGlockton |

DATE OPPONENT STARTING FIVE



MARK BYINGTON

- First Season at Vanderbilt
- 29th Head Coach in program history
- Native of Salem, Va.

EDUCATION

UNC Wilmington (1998) - Bachelor's Degree in Physical Education **Virginia (2003)** - Master's Degree in Sport Psychology

| | | COACHING CAREER | | |
|---------|------------------|--------------------|---------|----------|
| YEAR | TEAM | POSITION | RECORD | NOTE |
| 2002-04 | Charleston | Assistant Coach | | |
| 2004-05 | Virginia | Assistant Coach | | |
| 2005-12 | Charleston | Assistant Coach | | |
| 2012 | Charleston | Interim Head Coach | 7-4 | |
| 2012-13 | Virginia Tech | Assistant Coach | | |
| 2013-14 | Georgia Southern | Head Coach | 15-19 | |
| 2014-15 | Georgia Southern | Head Coach | 22-9 | |
| 2015-16 | Georgia Southern | Head Coach | 14-17 | |
| 2016-17 | Georgia Southern | Head Coach | 18-15 | |
| 2017-18 | Georgia Southern | Head Coach | 21-12 | |
| 2018-19 | Georgia Southern | Head Coach | 21-12 | |
| 2019-20 | Georgia Southern | Head Coach | 20-13 | |
| 2020-21 | James Madison | Head Coach | 13-7 | |
| 2021-22 | James Madison | Head Coach | 15-14 | |
| 2022-23 | James Madison | Head Coach | 22-11 | |
| 2023-24 | James Madison | Head Coach | 32-4 | NCAA R32 |
| 2024-25 | Vanderbilt | Head Coach | 16-5 | |
| CAREER | 12 seasons as HC | | 237-143 | (.625) |

PLAYING CAREER

1994-98 UNC Wilmington

- 1997-98 All-CAA Defensive Team
- 1997-98 Second Team All-CAA
- 38% career three-point shooter

VANDERBILT RECORD

OVERALL: 16-6 **SEC:** 4-5

SEC TOURNAMENT: 0-0

NIT: 0-0

 YEAR
 RECORD
 SEC
 SEC TOUR
 POST

 2024-25
 16-6
 4-5

JOURNEY TO NASHVILLE

2023-24

- Led JMU to a school-record 32-4 mark and its first NCAA Tournament victory
- Opened season with a victory at No. 4 Michigan State
- Had JMU ranked in the AP Poll for eight weeks
- Defeated Wisconsin in opening round of NCAA Tournament

2022-23

- Led JMU to a 22-11 season and the highest NET ranking in program history
- Named Virginia State Coach of the Year

2021-22

 Guided Dukes to a 22-win season including victories over Virginia and Florida Atlantic

2020-21

 Voted CAA Coach of the Year in his first season at JMU after helping Dukes to a regular season championship

2013-20

- Built Georgia Southern into perennial contender in the Sun Belt, highlighted by four, 20-win seasons
- Named the NABC District 24 Coach of the Year in 2014-15
- Mentored Tookie Brown to Georgia Southern's first Sun Belt Player of the Year and the first player in league history to be first team allconference four times

PACE OF PLAY

Byington Led Teams' National Rank in PPG

| YEAR | TEAM | RANK | PPG |
|---------|------------------|-------|------|
| 2023-24 | James Madison | 11th | 83.2 |
| 2022-23 | James Madison | 14th | 80.5 |
| 2021-22 | James Madison | 68th | 75.1 |
| 2020-21 | James Madison | 37th | 78.1 |
| 2019-20 | Georgia Southern | 60th | 75.6 |
| 2018-19 | Georgia Southern | 15th | 82.6 |
| 2017-18 | Georgia Southern | 109th | 75.9 |
| 2016-17 | Georgia Southern | 118th | 75.5 |
| 2015-16 | Georgia Southern | 109th | 75.9 |
| 2014-15 | Georgia Southern | 154th | 68.1 |
| 2013-14 | Georgia Southern | 187th | 70.7 |
| | | | |

- \bullet Byington's teams have scored 75+ ppg in 10 of his 11 seasons as a HC
- In the past six seasons, each of Byington's squad has ranked among the top-70 nationally in scoring, including four top-40 marks and three top-15 performances
- \bullet In each of his final two seasons at JMU, the Dukes ranked top-15 in scoring markgin as well (9th 2023-24 | 1tth 2022-23)

LAST TIME A COMMODORE...

Scored 25-29 points – Jason Edwards (20) at Florida, 2/4/2025 Scored 30-34 points – Jason Edwards (30) vs. TCU, 12/8/2024 Scored 35-39 points – Scotty Pippen Jr. (36) at Cincinnati, 3/4/2021 Scored 40+ points – Shan Foster (42) vs. Mississippi State, 3/5/2008

Two players scored at least 20 points

Devin McGlockton (22) and Jason Edwards (21) at Oklahoma, 2/1/2025

Three players scored at least 20 points

Derrick Byars (28), Shan Foster (21) and Ross Neltner (20) vs. Toledo, 12/2/2006

Two players scored at least 30 points

Saben Lee (33) and Maxwell Evans (31) vs. LSU, 2/5/2020

Scored at least 20 points in three straight games - Tyrin Lawrence: 21 at Arkansas, 2/27/24; 21 vs. LSU, 3/2/24, 23 at Kentucky, 3/6/24

Scored 20 points in four straight games – Liam Robbins: 32 at Florida, 2/11/23; 24 at South Carolina, 2/14/23; 24 vs. Auburn, 2/18/23, 23 at LSU, 2/22/23

Scored 20 points in five straight games

Scotty Pippen Jr.: 23 at Tennessee, 2/12/22; 29 at Auburn, 2/16/22; 24 vs. Texas A&M, 2/19/22, 26 vs. Alabama, 2/22/22; 32 at Mississippi State, 2/26/2022

Scored 20 points in six straight games – Scotty Pippen Jr.: 23 at Tennessee, 2/12/22; 29 at Auburn, 2/16/22; 24 vs. Texas A&M, 2/19/22, 26 vs. Alabama, 2/22/22; 32 at Mississippi State, 2/26/2022; 29 vs. Florida, 3/1/2022

Scored 20 points in seven straight games – Scotty Pippen Jr.: 23 at Tennessee, 2/12/22; 29 at Auburn, 2/16/22; 24 vs. Texas A&M, 2/19/22, 26 vs. Alabama, 2/22/22; 32 at Mississippi State, 2/26/2022; 29 vs. Florida, 3/1/2022; 22 at Ole Miss, 3/5/2022

Five players scored in double figures – at LSU, 1/4/25: AJ Hoggard (17), Jaylen Carey (14), MJ Collins (14), Jason Edwards (12), Tyler Nickel (11)

Six players scored in double figures – vs. Florida, 2/25/23: Liam Robbins (18), Ezra Manjon (15), Tyrin Lawrence (13), Colin Smith (11), Myles Stute (11), Trey Thomas (11) Seven players scored in double figures – vs. Detroit, 12/2/2015: Damian Jones (10), Wade Baldwin IV (20), Riley LaChance (10), Nolan Cressler (14), Joe Toye (10), Matthew Fisher-Davis (12) and Josh Henderson (11)

Eight players scored in double figures – vs. Savannah State, 11/27/2018: Aaron Nesmith (20), Simisola Shittu (17), Maxwell Evans (16), Yanni Wetzell (15), Joe Toye (13), Saben Lee (11), Matt Ryan (11) and Matthew Moyer (10)

Four players with 15 or more points – at Kentucky, 1/5/2021: Scotty Pippen Jr. (18), Dylan Disu (18), Jordan Wright (18) and Myles Stute (16)

Double-Double – Devin McGlockton (10 pts, 14 reb) at Alabama, 1/21/2025

20 points and 10 rebounds

Devin McGlockton (24 pts, 13 reb) vs. UMES, 11/4/2024

30 points and 10 rebounds

Jeff Roberson (30 points, 10 rebounds) at Auburn, 2/3/2018

Back-to-back 20-point, 10-rebound games – Matt Freije: vs. South Carolina (26 points, 11 rebounds) 1/28/2004 and vs. Kentucky (20 points, 11 rebounds) 1/31/2004

Double-Double in points and rebounds

Jaylen Carey (14 pts, 10 reb) vs. No. 6 Tennessee, 1/18/2025

Double-Double in points and assists

Scotty Pippen Jr.: 18 points, 12 assists vs. Mississippi State, 1/9/2021

Double-Double in points and blocks

Luke Kornet: 11 points, 10 blocks vs. Auburn, 1/12/2016

Double-Double in points and steals – Never

Double-Double in two Consecutive games – Devin McGlockton: vs. UMES (24 pts, 13 reb), 11/4/24; vs. SEMO (14 pts, 19 reb) 11/10/24

Double-Double in three consecutive games – Jeff Roberson: vs. Austin Peay (13 points, 10 rebounds), 11/10/2017; at Belmont (13 points, 12 rebounds), 11/13/2017; vs. UNC Asheville (17 points, 12 rebounds), 11/17/2017

Two players record a double-double – Devin McGlockton (24 pts, 13 reb) and Jaylen Carey (13 pts, 10 reb) vs. UMES, 11/4/2024

Triple-Double – Luke Kornet (11 points, 11 rebounds, 10 blocks) vs. Auburn, 1/12/2016

Made 10 field goals in a game – Devin McGlockton (10) vs. UMES, 11/4/2024

Made 16 field goals in a game – Shan Foster vs. Mississippi State, 3/5/2008

Attempted 20 field goals in a game - Scotty Pippen Jr. (21) at Xavier, 3/22/2022

Made 6 3-pointers in a game – Tyler Nickel vs. Seton Hall, 11/22/2024

Made 7 3-pointers in a game – Myles Stute at Texas A&M, 1/28/2023

Made 8 3-pointers in a game – Scotty Pippen Jr. at SMU, 12/4/2021

Made 9 3-pointers in a game – Shan Foster vs. Mississippi State, 3/5/2008

Attempted 10 3-pointers in a game – Tyler Nickel vs. New Orleans, 12/30/2024
Attempted 14 3-pointers in a game – Myles Stute at Texas A&M, 1/28/2023
Attempted 15 3-pointers in a game – John Jenkins (16) vs. Oregon, 11/11/2011

Made 10-14 free throws in a game – Ezra Manjon (12) vs. UNCG, 11/14/2023

Made 15-19 free throws in a game – Liam Robbins (17) vs. Auburn, 2/18/2023

Attempted 20+ free throws in a game – Liam Robbins (20) vs. Auburn, 2/18/2023

10-14 rebounds in a game – Jaylen Carey (10) vs. No. 6 Tennessee, 1/18/2025 15 rebounds in a game – Dylan Disu (15) at Alabama, 2/20/2021 16 rebounds in a game – Dylan Disu (16) vs. Kentucky, 2/17/2021 19 rebounds in a game – Devin McGlockton (19) vs. SEMO, 11/10/2024

At least 10 rebounds in three consecutive games – Dylan Disu: 10 vs. Auburn, 2/9/2021; 10 at Mississippi State, 2/13/2021; 16 vs. Kentucky, 2/17/2021

At least 10 rebounds in four consecutive games – Dylan Disu: 10 vs. Auburn, 2/9/2021; 10 at Mississippi State, 2/13/2021; 16 vs. Kentucky, 2/17/2021, 15 at Alabama, 2/20/2021

 $\boldsymbol{8}$ assists – AJ Hoggard (8) vs. New Orleans, 12/30/2024

9 assists – Ezra Manjon (9) vs. Kentucky, 2/6/2023

10 assists – Scotty Pippen Jr. (12) vs. Mississippi State, 1/9/2021

11 assists – Scotty Pippen Jr. (12) vs. Mississippi State, 1/9/2021

12 assists – Scotty Pippen Jr. (12) vs. Mississippi State, 1/9/2021

13 assists - Mario Moore (13) vs. Arkansas, 2/19/2005

14 assists – Billy McCaffrey (14) vs. Kentucky, 1/13/1993

5 or more assists in five consecutive games – Ezra Manjon

7 vs. Ole Miss, 2/4/2023; 5 vs. Tennessee, 2/8/2023; 8 at Florida, 2/11/2023;

6 at South Carolina, 2/14/2023; 5 vs. Auburn, 2/18/2023

8 or more assists in two consecutive games

Scotty Pippen: 8 at Kentucky, 1/5/2021; 12 vs. Mississippi State, 1/9/2021

4 blocked shots - Devin McGlockton vs. SEMO, 11/10/2024

5 blocked shots - Liam Robbins vs. Florida, 2/25/2023

6 blocked shots - Liam Robbins vs. South Carolia, 1/3/2023

8 blocked shots - Liam Robbins vs. Fresno State, 11/24/2022

9 blocked shots - Liam Robbins at LSU, 2/22/2023

10 blocked shots – Luke Kornet vs. Auburn, 1/12/2016

5 steals - Chris Mañon vs. The Citadel, 12/18/2024

6 steals - Scotty Pippen Jr vs. Alabama, 2/22/2022

8 steals – James Strong vs. Morehead State, 11/24/1998

Played every minute - Saben Lee vs Texas A&M, 3/13/19

Played more than 40 minutes - Scotty Pippen Jr. (43), vs. Dayton, 3/20/2022

All 5 starters played 40 minutes – Steve Tchiengang (40), Brad Tinsley (40), Lance Goulbourne (41), Jeffery Taylor (41) and John Jenkins (41), at Louisville, 12/2/2011

Technical foul - AJ Hoggard vs. South Carolina, 1/25/2025

Ejection - Ezra Manjon vs. Arkansas, 1/14/2023

Three fouled out – Saben Lee, Clevon Brown, Djery Baptiste vs. Tennessee, 1/9/2018

LAST TIME VANDERBILT...

Team started game with opponent technical foul - Furman bench, 12/22/2008

Scored 100 or more points - 100 vs. New Orleans, 12/30/2024 (W, 100-56)

Scored 100 or more points in an SEC game - 102 at Ole Miss, 2/16/2012 (W, 102-76)

Scored 110 or more points – 120 vs. Savannah State, 11/27/2018 (W, 120-85)

Scored 110 or more points in an SEC game – 111 vs. Alabama, 2/21/1972 (W, 111-91)

Scored 120 or more points – 120 vs. Savannah State, 11/27/2018 (W, 120-85)

Scored 120 or more points in an SEC game - 130 vs. Ole Miss, 12/22/1970 (W, 130-112)

Scored 130 or more points – 130 vs. Ole Miss, 12/22/1970 (W, 130-112)

Scored between 41-50 points - 48 at Florida, 1/22/2022 (L, 42-61) Scored 40 points or fewer - 37 vs. VCU, 11/17/21 (L, 37-48)

Scored 20 or fewer points in half - 20 (first) at Florida, 2/24/2024 (L, 64-77)

Scored 90 or more points in three consecutive games - 95 vs. Bradley, 11/24/2007 (W, 95-86); 91 vs. South Alabama, 11/29/2007 (W, 91-88); 92 vs. Georgia Tech, 12/1/2007 (W, 92-79)

Scored 100 points in two consecutive games - 111 vs. North Alabama, 12/20/1980 (W, 111-79) and 111 vs. Memphis, 12/23/1980 (W, 111-96)

Scored 100 points in three consecutive games - Never

Scored 100 points in consecutive SEC games – 104 vs. LSU 2/19/1972, (W, 104-83) and 111 vs. Alabama 2/21/1972, (W, 111-91)

Won by 60 or more - 71 vs. Union (Tenn.) (W, 95-24), 1911-12 Won game by 50 or more - 52 vs. The Citadel (W, 105-53) 12/18/2024

Lost by 25 or more - 30 at Oklahoma (L, 67-97), 2/1/2025

Game decided by one point - vs. No. 6 Tennessee (W, 76-75), 1/18/2025

Two consecutive games decided by one point – at South Carolina (L, 70-71) 1/7/1998 and vs. Tennessee, (W, 80-79) 1/10/1998)

Three consecutive games decided by one point - Never

Shot 60 percent or better - .604 vs. Austin Peay, 12/21/2024 (W, 85-55) **Shot less than 30 percent from the field** - .268 at Auburn, 1/31/2024 (L, 54-81)

Shot 60 percent or better from 3 - .643 vs. Purdue, 12/13/14 (W, 81-71)

Shot 90 percent or better from free throw line (min. 10 att.)

.933, vs. New Orleans (14-15), 12/30/2024

Shot less than 50 percent from free throw line

.364, vs. Kentucky (4-11), 1/25/2025

Attempted five or fewer free throws - 3 at Texas A&M, 1/31/2017 Attempted 30-39 free throws - 32 (23-32) at Arkansas, 2/27/2024

Attempted 40+ free throws – 45 (31-45) vs. Alabama, 3/10/2022

Made 30 free throws - 31 vs. Alabama, 3/10/2022

Made 15 3s - 16 vs. Jackson State, 11/16/2024 Made 0 3s - 0-for-25 vs. Tennessee, 1/18/2020

Had 20 turnovers – 21 vs. Tennessee, 1/18/2022 Had 1 or fewer turnovers - 1 vs. UMES, 11/4/2024

Had 10 blocks - 11 vs. Jackson State, 11/16/2024

Had 10-14 steals - 10 vs. Kentucky, 1/25/2025 Had 15+ steals - 15 vs. South Carolina, 1/15/2025

Won in overtime – vs. South Carolina, 1/3/2023 (W, 84-79)

Lost in overtime - vs. Temple, 12/7/2021 (L, 72-68)

Played two overtimes - vs. Yale, 1/3/2015 (W, 79-74)

Played three overtimes - at Ole Miss, 2/17/1982 (L, 51-48)

Played four overtimes – at Ole Miss, 2/17/1982 (L, 51-48)

Played consecutive overtime games vs. Xavier, 11/28/2011 & at Louisville, 12/2/2011

Scored 90 or more points at Memorial Gym – 109, Kentucky 2/6/2024 (L, 77-109)

Scored 100 or more points – 109, Kentucky 2/6/2024 (L, 77-109)

Scored 110 or more points - 120, Kentucky 2/7/1996 (L, 81-120)

Scored 120 or more points - 120, Kentucky 2/7/1996 (L, 81-120)

Scored between 40-49 points - 43, Morehead State, 11/18/22 (W, 76-43) Scored fewer than 40 points - 36, Mississippi Valley State, 11/29/21 (W, 75-36)

Shot 60 percent or better - .632, at Oklahoma, 2/1/2025 (L, 67-97)

Shot less than 30 percent - .286, Alabama A&M,12/2/2023 (W, 78-59)

Shot 60 percent or better from 3 – .667 (6-9), Kentucky, 2/11/2020 Shot less than 15 percent from 3 - .105 (2-19), Austin Peay, 12/18/2024

Held to one 3 - Southeastern Louisiana, 12/30/2022 (W, 12/30/2022) Held without a 3 - Nebraska, 11/18/2010 (W, 59-49)

Shot 90 percent or better from free throw line - .929, Florida, 3/9/2024 (W, 79-78) Shot less than 50 percent from free throw line - .471, The Citadel, 12/18/2024 (W, 105-52)

Attempted zero free throws – TCU, 1/27/2018

Attempted five or fewer free throws - vs. Kentucky (2), 1/24/2023

Attempted 35 free throws – at Memphis (35), 12/23/2023 Attempted 40 free throws - Mississippi State (42), 2/12/2007 Attempted 45 or more free throws - South Carolina (49), 1/28/2009

Made 0 free throws - TCU, 1/27/2018

Made 30 free throws - South Carolina (32), 1/28/2009

Made 15 3s - 15, Kentucky, 2/6/2024

Attempted 30 or more 3s - vs Alabama (34), 3/10/2022

Had 20 or more turnovers - New Orleans (22), 12/30/2024

LAST TIME OUT

Vanderbilt at Florida rena at Stephen C. O'Conn 2024-25 Men's Basketball

| | | | | | | | | | | | | | | | OII | icials: | Cour | iney G |
|-------|-----------------------|---|-------|----------|----------|------|----|-----|-----|----|-----|----|----|----|-----|---------|------|--------|
| Vande | erbilt - 75 | | Re | cord: 16 | -6 (4-5) |) | | | | | | | | | | | | |
| | | | | FG | 3P | FT | Re | bou | nds | Fo | uls | TP | AS | Τ0 | СТ | Blo | cks | +/- |
| NO. | Name | | Min | M-A | M-A | M-A | OR | DR | TOT | PF | FD | IP | AS | 10 | 31 | BS | BA | +/- |
| 5 | Tyler Nickel | F | 22:56 | 2-5 | 1-3 | 0-0 | 1 | 4 | 5 | 1 | 0 | 5 | 1 | 1 | 0 | 0 | 1 | -2 |
| 99 | Devin McGlockton | F | 27:37 | 6-9 | 1-2 | 1-2 | 4 | 4 | 8 | 5 | 1 | 14 | 0 | 0 | 1 | 0 | 0 | -9 |
| 1 | Jason Edwards | G | 30:45 | 7-13 | 1-3 | 5-7 | 0 | 0 | 0 | 2 | 9 | 20 | 1 | 2 | 0 | 0 | 1 | -11 |
| 11 | A.J. Hoggard | G | 28:27 | 3-11 | 1-3 | 0-0 | 0 | 2 | 2 | 1 | 0 | 7 | 6 | 2 | 1 | 0 | 2 | -5 |
| 30 | Chris Manon | G | 13:49 | 1-3 | 0-2 | 1-1 | 0 | 1 | 1 | 1 | 1 | 3 | 0 | 2 | 1 | 1 | 0 | -5 |
| 2 | MJ Collins | | 22:52 | 5-7 | 1-2 | 0-2 | 0 | 4 | 4 | 1 | 1 | 11 | 0 | 0 | 0 | 0 | 0 | -4 |
| 4 | Grant Huffman | | 07:17 | 0-2 | 0-1 | 0-0 | 0 | 0 | 0 | 2 | 1 | 0 | 0 | 1 | 0 | 0 | 0 | -4 |
| 22 | Jaylen Carey | | 22:33 | 7-9 | 1-2 | 0-0 | 2 | 3 | 5 | 5 | 1 | 15 | 1 | 1 | 1 | 1 | 0 | -3 |
| 3 | Tyler Tanner | | 21:47 | 0-2 | 0-1 | 0-0 | 0 | 2 | 2 | 2 | 0 | 0 | 2 | 0 | 1 | 0 | 0 | -9 |
| 24 | JaQualon "JQ" Roberts | | 01:59 | 0-0 | 0-0 | 0-0 | 0 | 0 | 0 | 0 | 0 | 0 | 0 | 0 | 0 | 0 | 0 | -3 |
| Tean | n | | | | - | | 2 | 0 | 2 | | | 0 | | 2 | | | | |
| Tota | ls | | | 31-61 | 6-19 | 7-12 | 9 | 20 | 29 | 20 | 14 | 75 | 11 | 11 | 5 | 2 | 4 | -11 |

| | 1st FG% | 15-28 | 53.6% |
|---|---------------------|-----------|-------------|
| | 3PT% | 3-10 | 30.0% |
| | FT% | 3-5 | 60% |
| ı | 2 nd FG% | 16-33 | 48.5% |
| | 3PT% | 3-9 | 33.3% |
| | FT% | 4-7 | 57.1% |
| | GM FG% | 31-61 | 50.8% |
| | 3PT% | 6-19 | 31.6% |
| | FT% | 7-12 | 58.3% |
| | Dead | Ball Rebo | ounds: 1. C |

| | | | | | | | | | | | | ie | CHIII | Cai | roui | Silivi | JINE | | | | |
|-------|-------------------|-------|----------|----------|-----|----|-----|-----|----|-----|----|----|-------|-----|------|--------|------|----------------|---------|-----------|------------|
| lorio | ia - 86 | Re | cord: 19 | -3 (6-3) | | | | | | | | | | | | | | | | | |
| | | | FG | 3P | FT | Re | bou | nds | Fo | uls | ŦΩ | 40 | то | СТ | Blo | cks | +/- | | Shootin | ng By Pe | riod |
| NO. | Name | Min | M-A | M-A | M-A | OR | DR | тот | PF | FD | IP | AS | 10 | 31 | BS | ВА | +/- | 18 | FG% | 13-26 | 50.0% |
| 21 | Alex Condon F | 30:38 | 7-11 | 0-3 | 5-8 | 3 | 6 | 9 | 1 | 6 | 19 | 4 | 0 | 0 | 2 | 0 | 5 | | 3PT% | 3-10 | 30.0% |
| 9 | Rueben Chinyelu C | 11:53 | 2-3 | 0-0 | 0-0 | 1 | 1 | 2 | 4 | 1 | 4 | 0 | 1 | 0 | 0 | 0 | -2 | | FT% | 6-11 | 54.5% |
| 5 | Will Richard G | 39:01 | 8-11 | 5-7 | 0-0 | 1 | 6 | 7 | 1 | 1 | 21 | 3 | 0 | 0 | 0 | 1 | 9 | 2 ⁿ | d FG% | 18-28 | 64.3% |
| 11 | Denzel Aberdeen G | 35:18 | 4-12 | 1-4 | 4-7 | 0 | 2 | 2 | 2 | 4 | 13 | 3 | 0 | 0 | 0 | 0 | 10 | | 3PT% | 7-11 | 63.6% |
| 15 | Alijah Martin G | 26:21 | 4-5 | 0-1 | 0-0 | 0 | 1 | 1 | 1 | 0 | 8 | 4 | 5 | 0 | 0 | 0 | 3 | | FT% | 8-12 | 66.7% |
| 7 | Urban Klavzar | 12:37 | 2-4 | 2-2 | 0-0 | 0 | 0 | 0 | 0 | 0 | 6 | 0 | 0 | 1 | 0 | 1 | 2 | GI | IFG% | 31-54 | 57.4% |
| 10 | Thomas Haugh | 28:02 | 1-2 | 1-2 | 5-6 | 4 | 5 | 9 | 2 | 6 | 8 | 4 | 2 | 1 | 1 | 0 | 13 | | 3PT% | 10-21 | 47.6% |
| 4 | Sam Alexis | 09:28 | 2-4 | 1-2 | 0-2 | 0 | 1 | 1 | 1 | 2 | 5 | 2 | 0 | 0 | 1 | 0 | 6 | | FT% | 14-23 | 60.9% |
| 20 | Isaiah Brown | 06:44 | 1-2 | 0-0 | 0-0 | 0 | 2 | 2 | 2 | 0 | 2 | 0 | 2 | 0 | 0 | 0 | 9 | | Dead I | Ball Rebo | unds: 2, 0 |
| Tear | n | | | | | 1 | 1 | 2 | | | 0 | | 0 | _ | | | | | | | |

| 1st FG% | 13-26 | 50.0% |
|---------------------|-----------|------------|
| 3PT% | 3-10 | 30.0% |
| FT% | 6-11 | 54.5% |
| 2 nd FG% | 18-28 | 64.3% |
| 3PT% | 7-11 | 63.6% |
| FT% | 8-12 | 66.7% |
| GM FG% | 31-54 | 57.4% |
| 3PT% | 10-21 | 47.6% |
| FT% | 14-23 | 60.9% |
| Dead | Ball Rebo | unds: 2, 0 |

31-54 10-21 14-23 10 25 35 14 20 86 20 10 2 4 2 11

| | VAN | FLA | Points from | VAN | ΕΙΛ | | | | |
|------------------|--------------------------|---------------------------|---------------|------|-----|--------|------|---------|--------|
| Biggest lead | et | a cond a sec | FOILIS ITOILI | VAIV | FLA | Period | by P | eriod S | coring |
| | , | 16 (2 nd 0:52) | Turnovers | 15 | 13 | | 1st | 2nd | TOT |
| Best Scoring Run | 8(1 st 17:19) | 8(2 nd 7:41) | Paint | 42 | 40 | | | | |
| Lead Changes | 1 | 2 | Second Chance | 9 | 13 | VAN | 36 | 39 | 75 |
| Times Tied | 1 | 11 | Fast Breaks | 4 | 11 | FLA | 35 | 51 | 86 |
| Time with Lead | 12:54 | 19:01 | Bench | 26 | 21 | FLA | 35 | 51 | 00 |

Totals



JASON EDWARDS

1

Junior 6'1" // 175 Atlanta, Ga. North Texas

TOP GAMES OF 2024-25

30 pts, 13-14 FT vs. TCU (12/8/24)

18 pts, 4 ast vs. Kentucky (1/25/25)

18 pts, 3 ast, 0 TO vs. Tennessee (1/18/25)

23 pts, 4-8 3pt vs. Tenn. Tech (11/29/24)

26 pts vs. Drake (11/24/24)

19 pts, 6 ast vs. UMES (11/4/24)

| | | | | Field G | oals | 3-Poir | nt | F-Thro | ws | | Rebo | unds | | | | | | | Sco | ring |
|---------|-------|-------|-----------|---------|------|----------|------|---------|------|-----|------|------|-----|-------|----|-----|-----|-----|------|------|
| SEASON | TEAM | GP-GS | MIN/AVG | FG-FGA | FG% | 3FG-3FGA | 3FG% | FT-FTA | FT% | OFF | DEF | TOT | AVG | PF-FO | Α | то | BLK | STL | PTS | AVG |
| 2023-24 | UNT | 34-22 | 1108/32.6 | 214-504 | .425 | 84-240 | .350 | 138-171 | .807 | 5 | 76 | 81 | 2.4 | 49-0 | 47 | 77 | 4 | 28 | 650 | 19.1 |
| 2024-25 | VU | 22-13 | 534/24.3 | 120-265 | .453 | 43-115 | .374 | 104-123 | .846 | 4 | 42 | 46 | 2.1 | 34-0 | 33 | 37 | 0 | 19 | 387 | 17.6 |
| TOTAL F | OR VU | 22-13 | 534/24.3 | 120-265 | .453 | 43-115 | .374 | 104-123 | .846 | 4 | 42 | 46 | 2.1 | 34-0 | 33 | 37 | 0 | 19 | 387 | 17.6 |
| TOT | AL | 56-35 | 1642/29.3 | 334-769 | .434 | 127-355 | .358 | 242-294 | .823 | 9 | 118 | 127 | 2.3 | 83-0 | 80 | 114 | 4 | 47 | 1037 | 18.5 |

Single Game Highs

| Statistic | Value | |
|--------------|-------|---|
| Points | 37 | vs Tulane 01/06/24 |
| Rebounds | 5 | 5 times |
| Assists | 6 | vs UMES 11/04/24 |
| Steals | 3 | at Boise St. 12/05/23, at Seton Hall 03/23/24, vs Nevada 11/21/24 |
| Blocks | 1 | 4 times |
| FG Made | 11 | vs UAB 01/31/24, at UAB 02/18/24, vs Fla. Atlantic 03/06/24 |
| FG Attempts | 24 | vs UAB 01/31/24 |
| 3FG Made | 8 | vs Tulane 01/06/24 |
| 3FG Attempts | 11 | vs East Carolina 03/03/24 |
| FT Made | 13 | vs TCU 12/08/24 |
| FT Attempts | 14 | vs TCU 12/08/24 |

| | | | | Tota | I | 3-Pointe | ers | Free th | rows | | Rebo | unds | 5 | | | | | | | |
|-------------------|------------|----|--------|---------|------|----------|------|---------|-------|-----|------|------|-----|----|----|----|-----|-----|-----|------|
| Opponent | Date | GS | MIN | FG-FGA | PCT | 3FG-3FGA | PCT | FT-FTA | PCT | OFF | DEF | тот | AVG | PF | Α | то | BLK | STL | PTS | AVG |
| UMES | 11/04/2024 | * | 27:55 | 6-16 | .375 | 3-10 | .300 | 4-5 | .800 | 1 | 1 | 2 | 2.0 | 2 | 6 | 0 | 0 | 1 | 19 | 19.0 |
| Southeast Mo. St. | 11/10/2024 | * | 27:28 | 4-10 | .400 | 1-4 | .250 | 8-9 | .889 | 0 | 3 | 3 | 2.5 | 2 | 1 | 1 | 0 | 0 | 17 | 18.0 |
| California | 11/13/2024 | * | 18:57 | 7-13 | .538 | 2-4 | .500 | 0-0 | .000 | 0 | 1 | 1 | 2.0 | 3 | 1 | 2 | 0 | 1 | 16 | 17.3 |
| Jackson St. | 11/16/2024 | * | 27:40 | 6-13 | .462 | 2-9 | .222 | 2-2 | 1.000 | 0 | 1 | 1 | 1.8 | 0 | 4 | 1 | 0 | 1 | 16 | 17.0 |
| vs Nevada | 11/21/2024 | * | 29:04 | 5-10 | .500 | 2-3 | .667 | 4-5 | .800 | 1 | 2 | 3 | 2.0 | 2 | 2 | 3 | 0 | 3 | 16 | 16.8 |
| vs Seton Hall | 11/22/2024 | * | 14:52 | 4-7 | .571 | 2-5 | .400 | 0-0 | .000 | 0 | 0 | 0 | 1.7 | 3 | 2 | 2 | 0 | 1 | 10 | 15.7 |
| vs Drake | 11/24/2024 | * | 26:33 | 7-13 | .538 | 2-5 | .400 | 10-11 | .909 | 0 | 1 | 1 | 1.6 | 2 | 0 | 5 | 0 | 1 | 26 | 17.1 |
| Tennessee Tech | 11/29/2024 | | 23:37 | 8-15 | .533 | 4-8 | .500 | 3-4 | .750 | 0 | 5 | 5 | 2.0 | 0 | 1 | 2 | 0 | 1 | 23 | 17.9 |
| at Virginia Tech | 12/04/2024 | | 21:18 | 5-10 | .500 | 3-7 | .429 | 6-8 | .750 | 0 | 2 | 2 | 2.0 | 0 | 0 | 1 | 0 | 1 | 19 | 18.0 |
| vs TCU | 12/08/2024 | | 27:59 | 8-16 | .500 | 1-4 | .250 | 13-14 | .929 | 1 | 3 | 4 | 2.2 | 1 | 1 | 2 | 0 | 2 | 30 | 19.2 |
| The Citadel | 12/18/2024 | | 21:55 | 5-10 | .500 | 3-4 | .750 | 6-6 | 1.000 | 0 | 4 | 4 | 2.4 | 0 | 3 | 0 | 0 | 1 | 19 | 19.2 |
| Austin Peay | 12/21/2024 | | 20:45 | 5-8 | .625 | 1-3 | .333 | 5-8 | .625 | 0 | 2 | 2 | 2.3 | 2 | 0 | 2 | 0 | 1 | 16 | 18.9 |
| New Orleans | 12/30/2024 | | 19:12 | 5-14 | .357 | 3-8 | .375 | 4-4 | 1.000 | 0 | 5 | 5 | 2.5 | 0 | 2 | 1 | 0 | 2 | 17 | 18.8 |
| at LSU | 01/04/2025 | | 17:33 | 2-9 | .222 | 1-3 | .333 | 7-7 | 1.000 | 0 | 2 | 2 | 2.5 | 0 | 0 | 0 | 0 | 0 | 12 | 18.3 |
| Mississippi St. | 01/07/2025 | | 10:55 | 0-8 | .000 | 0-5 | .000 | 0-0 | .000 | 0 | 1 | 1 | 2.4 | 1 | 0 | 3 | 0 | 0 | 0 | 17.1 |
| at Missouri | 01/11/2025 | | 30:45 | 6-11 | .545 | 1-3 | .333 | 7-9 | .778 | 0 | 1 | 1 | 2.3 | 2 | 0 | 2 | 0 | 1 | 20 | 17.3 |
| South Carolina | 01/15/2025 | * | 25:12 | 3-8 | .375 | 2-3 | .667 | 5-6 | .833 | 0 | 0 | 0 | 2.2 | 2 | 1 | 3 | 0 | 1 | 13 | 17.0 |
| Tennessee | 01/18/2025 | * | 29:43 | 6-10 | .600 | 3-6 | .500 | 3-3 | 1.000 | 0 | 2 | 2 | 2.2 | 3 | 3 | 0 | 0 | 0 | 18 | 17.1 |
| at Alabama | 01/21/2025 | * | 28:10 | 8-20 | .400 | 2-4 | .500 | 3-4 | .750 | 1 | 3 | 4 | 2.3 | 4 | 0 | 1 | 0 | 0 | 21 | 17.3 |
| Kentucky | 01/25/2025 | * | 26:44 | 6-11 | .545 | 2-4 | .500 | 4-6 | .667 | 0 | 0 | 0 | 2.2 | 1 | 4 | 1 | 0 | 0 | 18 | 17.3 |
| at Oklahoma | 02/01/2025 | * | 26:36 | 7-20 | .350 | 2-10 | .200 | 5-5 | 1.000 | 0 | 3 | 3 | 2.2 | 2 | 1 | 3 | 0 | 1 | 21 | 17.5 |
| at Florida | 02/04/2025 | * | 30:45 | 7-13 | .538 | 1-3 | .333 | 5-7 | .714 | 0 | 0 | 0 | 2.1 | 2 | 1 | 2 | 0 | 0 | 20 | 17.6 |
| Totals | | 13 | 533:40 | 120-265 | .453 | 43-115 | .374 | 104-123 | .846 | 4 | 42 | 46 | 2.1 | 34 | 33 | 37 | 0 | 19 | 387 | 17.6 |

| 1 | Games Played | Minutes/ game | Points/ game | FG Pct | 3FG Pct | FT Pct | Rebounds/ game | Assists/ game | Turnovers/ game | Assist/Turnover ratio | Steals/ game | Blocks/ game |
|---|-----------------|------------------|-----------------|--------|------------|--------|-------------------|------------------|--------------------|-----------------------|-----------------|-----------------|
| | 22 | 24.3 | 17.6 | 45.3 | 37.4 | 84.6 | 2.1 | 1.5 | 1.7 | 0.9 | 0.9 | 0.0 |



MJ COLLINS JR.

2

Junior 6'4" // 190 Clover, S.C. Virginia Tech

TOP GAMES OF 2024-25

15 pts, 3-5 3pt vs. Nevada (11/21/24)

15 pts, 3 reb at Virginia Tech (12/4/24)

14 pts, 4 reb, 2 stl at LSU (1/4/25)

| | | | | Field G | oals | 3-Poi | nt | F-Thre | ows | | Rebo | unds | | | | | | | Sco | ring |
|---------|-------|-------|-----------|---------|------|----------|------|--------|------|-----|------|------|-----|-------|-----|----|-----|-----|-----|------|
| SEASON | TEAM | GP-GS | MIN/AVG | FG-FGA | FG% | 3FG-3FGA | 3FG% | FT-FTA | FT% | OFF | DEF | TOT | AVG | PF-FO | Α | то | BLK | STL | PTS | AVG |
| 2022-23 | VT | 34-16 | 840/24.7 | 49-141 | .348 | 18-68 | .265 | 24-30 | .800 | 16 | 64 | 80 | 2.4 | 46-0 | 49 | 18 | 0 | 12 | 140 | 4.1 |
| 2023-24 | VT | 32-28 | 945/29.5 | 85-248 | .343 | 30-107 | .280 | 38-45 | .844 | 15 | 74 | 89 | 2.8 | 39-0 | 87 | 39 | 4 | 30 | 238 | 7.4 |
| 2024-25 | VU | 22-1 | 477/21.7 | 62-146 | .425 | 20-68 | .294 | 26-36 | .722 | 18 | 35 | 53 | 2.4 | 18-0 | 12 | 21 | 0 | 15 | 170 | 7.7 |
| TOTAL F | OR VU | 22-1 | 477/21.7 | 62-146 | .425 | 20-68 | .294 | 26-36 | .722 | 18 | 35 | 53 | 2.4 | 18-0 | 12 | 21 | 0 | 15 | 170 | 7.7 |
| TOT | AL | 88-45 | 2263/25.7 | 196-535 | .366 | 68-243 | .280 | 88-111 | .793 | 49 | 173 | 222 | 2.5 | 103-0 | 148 | 78 | 4 | 57 | 548 | 6.2 |

Single Game Highs

| Siligle Gaille Highs | | |
|----------------------|-------|--|
| Statistic | Value | |
| Points | 20 | vs Louisville 12/03/23 |
| Rebounds | 9 | at Oklahoma 02/01/25 |
| Assists | 7 | vs Clemson 01/10/24 |
| Steals | 4 | vs Iowa St. 11/24/23 |
| Blocks | 2 | at Pittsburgh 02/24/24 |
| FG Made | 7 | vs Duke 01/29/24, at North Carolina 02/17/24 |
| FG Attempts | 15 | at North Carolina 02/17/24 |
| 3FG Made | 4 | vs Richmond 03/19/24 |
| 3FG Attempts | 9 | at Virginia Tech 12/04/24 |
| FT Made | 7 | vs Louisville 12/03/23 |
| FT Attempts | 7 | vs Louisville 12/03/23 |

| | - | | | Tota | al | 3-Point | ers | Free t | hrows | | Rebo | unds | 5 | | | | | | | |
|-------------------|------------|----|--------|--------|------|----------|-------|--------|-------|-----|------|------|-----|----|----|----|-----|-----|-----|-----|
| Opponent | Date | GS | MIN | FG-FGA | PCT | 3FG-3FGA | PCT | FT-FTA | PCT | OFF | DEF | тот | AVG | PF | Α | то | BLK | STL | PTS | AVG |
| UMES | 11/04/2024 | * | 19:18 | 2-7 | .286 | 1-4 | .250 | 0-0 | .000 | 1 | 2 | 3 | 3.0 | 2 | 2 | 1 | 0 | 1 | 5 | 5.0 |
| Southeast Mo. St. | 11/10/2024 | | 17:41 | 4-7 | .571 | 0-3 | .000 | 0-1 | .000 | 2 | 2 | 4 | 3.5 | 1 | 0 | 3 | 0 | 0 | 8 | 6.5 |
| California | 11/13/2024 | | 16:07 | 2-4 | .500 | 0-1 | .000 | 3-3 | 1.000 | 1 | 1 | 2 | 3.0 | 2 | 1 | 2 | 0 | 2 | 7 | 6.7 |
| Jackson St. | 11/16/2024 | | 11:30 | 2-3 | .667 | 0-1 | .000 | 0-0 | .000 | 0 | 0 | 0 | 2.3 | 2 | 2 | 1 | 0 | 1 | 4 | 6.0 |
| vs Nevada | 11/21/2024 | | 30:59 | 6-13 | .462 | 3-5 | .600 | 0-1 | .000 | 1 | 0 | 1 | 2.0 | 0 | 0 | 2 | 0 | 0 | 15 | 7.8 |
| vs Seton Hall | 11/22/2024 | | 23:46 | 1-3 | .333 | 0-2 | .000 | 0-0 | .000 | 0 | 1 | 1 | 1.8 | 0 | 1 | 1 | 0 | 1 | 2 | 6.8 |
| vs Drake | 11/24/2024 | | 22:08 | 3-6 | .500 | 1-3 | .333 | 2-2 | 1.000 | 0 | 0 | 0 | 1.6 | 1 | 0 | 2 | 0 | 0 | 9 | 7.1 |
| Tennessee Tech | 11/29/2024 | | 20:01 | 2-9 | .222 | 1-3 | .333 | 1-1 | 1.000 | 1 | 1 | 2 | 1.6 | 0 | 0 | 0 | 0 | 0 | 6 | 7.0 |
| at Virginia Tech | 12/04/2024 | | 23:28 | 5-12 | .417 | 3-9 | .333 | 2-2 | 1.000 | 0 | 3 | 3 | 1.8 | 0 | 1 | 0 | 0 | 0 | 15 | 7.9 |
| vs TCU | 12/08/2024 | | 24:25 | 2-6 | .333 | 1-3 | .333 | 2-2 | 1.000 | 2 | 1 | 3 | 1.9 | 1 | 1 | 0 | 0 | 0 | 7 | 7.8 |
| The Citadel | 12/18/2024 | | 15:18 | 2-3 | .667 | 1-1 | 1.000 | 1-2 | .500 | 0 | 1 | 1 | 1.8 | 1 | 0 | 0 | 0 | 2 | 6 | 7.6 |
| Austin Peay | 12/21/2024 | | 24:01 | 3-5 | .600 | 2-2 | 1.000 | 1-2 | .500 | 0 | 2 | 2 | 1.8 | 1 | 2 | 1 | 0 | 1 | 9 | 7.8 |
| New Orleans | 12/30/2024 | | 20:03 | 3-9 | .333 | 1-5 | .200 | 0-0 | .000 | 0 | 0 | 0 | 1.7 | 2 | 0 | 1 | 0 | 0 | 7 | 7.7 |
| at LSU | 01/04/2025 | | 25:36 | 5-6 | .833 | 1-2 | .500 | 3-5 | .600 | 1 | 3 | 4 | 1.9 | 0 | 0 | 0 | 0 | 2 | 14 | 8.1 |
| Mississippi St. | 01/07/2025 | | 15:54 | 0-5 | .000 | 0-3 | .000 | 2-3 | .667 | 1 | 0 | 1 | 1.8 | 1 | 0 | 1 | 0 | 0 | 2 | 7.7 |
| at Missouri | 01/11/2025 | | 27:39 | 3-7 | .429 | 2-5 | .400 | 5-5 | 1.000 | 2 | 3 | 5 | 2.0 | 1 | 0 | 1 | 0 | 0 | 13 | 8.1 |
| South Carolina | 01/15/2025 | | 26:53 | 3-8 | .375 | 1-4 | .250 | 2-2 | 1.000 | 1 | 2 | 3 | 2.1 | 0 | 0 | 1 | 0 | 2 | 9 | 8.1 |
| Tennessee | 01/18/2025 | | 25:59 | 2-6 | .333 | 0-2 | .000 | 0-0 | .000 | 0 | 3 | 3 | 2.1 | 0 | 0 | 0 | 0 | 1 | 4 | 7.9 |
| at Alabama | 01/21/2025 | | 20:52 | 5-9 | .556 | 0-2 | .000 | 0-0 | .000 | 2 | 0 | 2 | 2.1 | 0 | 1 | 1 | 0 | 0 | 10 | 8.0 |
| Kentucky | 01/25/2025 | | 20:47 | 2-8 | .250 | 1-5 | .200 | 0-0 | .000 | 0 | 0 | 0 | 2.0 | 1 | 0 | 0 | 0 | 1 | 5 | 7.9 |
| at Oklahoma | 02/01/2025 | | 21:53 | 0-3 | .000 | 0-1 | .000 | 2-3 | .667 | 3 | 6 | 9 | 2.3 | 1 | 1 | 3 | 0 | 1 | 2 | 7.6 |
| at Florida | 02/04/2025 | | 22:52 | 5-7 | .714 | 1-2 | .500 | 0-2 | .000 | 0 | 4 | 4 | 2.4 | 1 | 0 | 0 | 0 | 0 | 11 | 7.7 |
| Totals | | 1 | 477:08 | 62-146 | .425 | 20-68 | .294 | 26-36 | .722 | 18 | 35 | 53 | 2.4 | 18 | 12 | 21 | 0 | 15 | 170 | 7.7 |

| Games Played | Minutes/ game | Points/ game | FG Pct | 3FG Pct | FT Pct | Rebounds/ game | Assists/ game | Turnovers/ game | Assist/Turnover ratio | Steals/ game | Blocks/ game |
|-----------------|------------------|-----------------|--------|------------|--------|-------------------|------------------|--------------------|-----------------------|-----------------|-----------------|
| 22 | 21.7 | 7.7 | 42.5 | 29.4 | 72.2 | 2.4 | 0.5 | 1.0 | 0.6 | 0.7 | 0.0 |



TYLER TANNER

3

Freshman 6'0" // 170 Brentwood, Tenn. Brentwood Academy

TOP GAMES OF 2024-25

9 pts, 5 stl vs. TCU (12/8/24)

9 pts, 3 stl vs. UMES (11/4/24)

14 pts, 3 reb, 3 stl vs. Cal (11/13/24)

| | | | | | Field G | oals | 3-Poir | nt | F-Thr | ows | I | Rebo | unds | 5 | | | | | | Sco | ring |
|-------|-----|------|-------|----------|---------|------|----------|------|--------|------|-----|------|------|-----|-------|----|----|-----|-----|-----|------|
| SEAS | ON. | TEAM | GP-GS | MIN/AVG | FG-FGA | FG% | 3FG-3FGA | 3FG% | FT-FTA | FT% | OFF | DEF | тот | AVG | PF-FO | Α | то | BLK | STL | PTS | AVG |
| 2024- | -25 | VU | 22-0 | 448/20.4 | 53-112 | .473 | 13-47 | .277 | 15-21 | .714 | 13 | 36 | 49 | 2.2 | 38-0 | 44 | 4 | 4 | 46 | 134 | 6.1 |
| Т | ОТА | L | 22-0 | 448/20.4 | 53-112 | .473 | 13-47 | .277 | 15-21 | .714 | 13 | 36 | 49 | 2.2 | 38-0 | 44 | 4 | 4 | 46 | 134 | 6.1 |

Single Game Highs

| Single Gaine rights | | |
|---------------------|-------|---|
| Statistic | Value | |
| Points | 16 | vs New Orleans 12/30/24 |
| Rebounds | 7 | vs New Orleans 12/30/24 |
| Assists | 5 | vs Austin Peay 12/21/24 |
| Steals | 5 | vs TCU 12/08/24 |
| Blocks | 1 | 4 times |
| FG Made | 6 | vs California 11/13/24, vs New Orleans 12/30/24 |
| FG Attempts | 9 | vs New Orleans 12/30/24 |
| 3FG Made | 3 | vs Jackson St. 11/16/24 |
| 3FG Attempts | 6 | vs Jackson St. 11/16/24 |
| FT Made | 3 | at Virginia Tech 12/04/24, vs TCU 12/08/24 |
| FT Attempts | 4 | at Virginia Tech 12/04/24 |

| | | | | Tota | ıl | 3-Point | ers | Free tl | irows | I | Rebo | und | 5 | | | | | | | |
|-------------------|------------|----|--------|--------|------|----------|-------|---------|-------|-----|------|-----|-----|----|----|------|-----|-----|-----|-----|
| Opponent | Date | GS | MIN | FG-FGA | PCT | 3FG-3FGA | PCT | FT-FTA | PCT | OFF | DEF | тот | AVG | PF | Α | TO I | 3LK | STL | PTS | AVG |
| UMES | 11/04/2024 | | 18:49 | 4-8 | .500 | 1-5 | .200 | 0-0 | .000 | 0 | 0 | 0 | 0.0 | 1 | 3 | 0 | 0 | 3 | 9 | 9.0 |
| Southeast Mo. St. | 11/10/2024 | | 21:37 | 2-6 | .333 | 0-3 | .000 | 2-3 | .667 | 1 | 1 | 2 | 1.0 | 3 | 0 | 0 | 0 | 4 | 6 | 7.5 |
| California | 11/13/2024 | | 24:05 | 6-8 | .750 | 2-3 | .667 | 0-0 | .000 | 2 | 1 | 3 | 1.7 | 0 | 2 | 0 | 0 | 3 | 14 | 9.7 |
| Jackson St. | 11/16/2024 | | 21:10 | 3-6 | .500 | 3-6 | .500 | 0-0 | .000 | 0 | 2 | 2 | 1.8 | 3 | 2 | 0 | 1 | 2 | 9 | 9.5 |
| vs Nevada | 11/21/2024 | | 14:44 | 0-0 | .000 | 0-0 | .000 | 0-0 | .000 | 0 | 1 | 1 | 1.6 | 3 | 1 | 0 | 0 | 2 | 0 | 7.6 |
| vs Seton Hall | 11/22/2024 | | 20:46 | 2-3 | .667 | 0-1 | .000 | 0-0 | .000 | 0 | 1 | 1 | 1.5 | 1 | 1 | 0 | 0 | 1 | 4 | 7.0 |
| vs Drake | 11/24/2024 | | 26:36 | 3-5 | .600 | 1-3 | .333 | 0-0 | .000 | 0 | 2 | 2 | 1.6 | 0 | 2 | 0 | 0 | 3 | 7 | 7.0 |
| Tennessee Tech | 11/29/2024 | | 19:41 | 2-5 | .400 | 1-2 | .500 | 0-0 | .000 | 0 | 4 | 4 | 1.9 | 1 | 3 | 0 | 0 | 2 | 5 | 6.8 |
| at Virginia Tech | 12/04/2024 | | 18:36 | 3-4 | .750 | 0-1 | .000 | 3-4 | .750 | 0 | 3 | 3 | 2.0 | 3 | 3 | 0 | 0 | 1 | 9 | 7.0 |
| vs TCU | 12/08/2024 | | 27:20 | 3-6 | .500 | 0-2 | .000 | 3-3 | 1.000 | 0 | 4 | 4 | 2.2 | 3 | 3 | 0 | 0 | 5 | 9 | 7.2 |
| The Citadel | 12/18/2024 | | 20:06 | 3-6 | .500 | 1-3 | .333 | 0-0 | .000 | 0 | 1 | 1 | 2.1 | 1 | 3 | 0 | 0 | 2 | 7 | 7.2 |
| Austin Peay | 12/21/2024 | | 19:21 | 2-4 | .500 | 0-1 | .000 | 2-2 | 1.000 | 1 | 3 | 4 | 2.3 | 0 | 5 | 0 | 0 | 1 | 6 | 7.1 |
| New Orleans | 12/30/2024 | | 17:31 | 6-9 | .667 | 2-3 | .667 | 2-2 | 1.000 | 5 | 2 | 7 | 2.6 | 2 | 1 | 0 | 1 | 3 | 16 | 7.8 |
| at LSU | 01/04/2025 | | 14:48 | 0-4 | .000 | 0-3 | .000 | 0-0 | .000 | 0 | 1 | 1 | 2.5 | 3 | 0 | 0 | 0 | 1 | 0 | 7.2 |
| Mississippi St. | 01/07/2025 | | 25:51 | 4-7 | .571 | 0-2 | .000 | 1-2 | .500 | 1 | 4 | 5 | 2.7 | 1 | 2 | 0 | 0 | 2 | 9 | 7.3 |
| at Missouri | 01/11/2025 | | 10:25 | 0-1 | .000 | 0-0 | .000 | 0-0 | .000 | 0 | 0 | 0 | 2.5 | 3 | 2 | 1 | 0 | 2 | 0 | 6.9 |
| South Carolina | 01/15/2025 | | 20:52 | 2-5 | .400 | 0-3 | .000 | 0-2 | .000 | 1 | 1 | 2 | 2.5 | 3 | 3 | 1 | 0 | 3 | 4 | 6.7 |
| Tennessee | 01/18/2025 | | 17:59 | 1-4 | .250 | 0-0 | .000 | 0-1 | .000 | 0 | 0 | 0 | 2.3 | 2 | 0 | 0 | 1 | 1 | 2 | 6.4 |
| at Alabama | 01/21/2025 | | 19:00 | 2-6 | .333 | 1-1 | 1.000 | 0-0 | .000 | 1 | 1 | 2 | 2.3 | 3 | 1 | 0 | 0 | 1 | 5 | 6.4 |
| Kentucky | 01/25/2025 | | 22:29 | 3-6 | .500 | 1-2 | .500 | 0-0 | .000 | 0 | 2 | 2 | 2.3 | 0 | 4 | 0 | 0 | 2 | 7 | 6.4 |
| at Oklahoma | 02/01/2025 | | 24:51 | 2-7 | .286 | 0-2 | .000 | 2-2 | 1.000 | 1 | 0 | 1 | 2.2 | 0 | 1 | 2 | 1 | 1 | 6 | 6.4 |
| at Florida | 02/04/2025 | | 21:47 | 0-2 | .000 | 0-1 | .000 | 0-0 | .000 | 0 | 2 | 2 | 2.2 | 2 | 2 | 0 | 0 | 1 | 0 | 6.1 |
| Totals | | 0 | 448:22 | 53-112 | .473 | 13-47 | .277 | 15-21 | .714 | 13 | 36 | 49 | 2.2 | 38 | 44 | 4 | 4 | 46 | 134 | 6.1 |

| _ | | | | | | | | | | | |
|-----------------|------------------|-----------------|--------|------------|--------|-------------------|------------------|--------------------|-----------------------|-----------------|-----------------|
| Games Played | Minutes/ game | Points/ game | FG Pct | 3FG Pct | FT Pct | Rebounds/ game | Assists/ game | Turnovers/ game | Assist/Turnover ratio | Steals/ game | Blocks/ game |
| 22 | 20.4 | 6.1 | 47.3 | 27.7 | 71.4 | 2.2 | 2.0 | 0.2 | 11.0 | 2.1 | 0.2 |



Graduate
6'4" // 170
Aurora, Ohio
Davidson College

8 pts, 5 ast, 4 reb vs. TCU (12/8/24)

8 pts, 3 ast, 3 reb vs. Tenn. Tech (11/29/24)

6 pts, 6 ast, 5 reb vs. Cal (11/13/24)

| | | | | Field G | oals | 3-Poi | nt | F-Thro | ws | | Rebo | unds | ; | | | | | | Scor | ing |
|---------|-------|--------|-----------|---------|------|----------|------|---------|------|-----|------|------|-----|-------|-----|-----|-----|-----|------|------|
| SEASON | TEAM | GP-GS | MIN/AVG | FG-FGA | FG% | 3FG-3FGA | 3FG% | FT-FTA | FT% | OFF | DEF | TOT | AVG | PF-FO | Α | то | BLK | STL | PTS | AVG |
| 2020-21 | DC | 22-0 | 312/14.2 | 31-61 | .508 | 7-17 | .412 | 5-12 | .417 | 6 | 20 | 26 | 1.2 | 30-1 | 23 | 21 | 0 | 14 | 74 | 3.4 |
| 2021-22 | DC | 31-5 | 621/20.0 | 50-107 | .467 | 13-35 | .371 | 18-33 | .545 | 7 | 63 | 70 | 2.3 | 45-0 | 48 | 30 | 1 | 26 | 131 | 4.2 |
| 2022-23 | DC | 32-32 | 994/31.0 | 119-253 | .470 | 16-65 | .246 | 47-72 | .653 | 10 | 104 | 114 | 3.6 | 70-1 | 114 | 50 | 2 | 41 | 301 | 9.4 |
| 2023-24 | DC | 32-32 | 1088/34.0 | 156-344 | .453 | 18-67 | .269 | 81-112 | .723 | 24 | 140 | 164 | 5.1 | 77-2 | 169 | 66 | 11 | 46 | 411 | 12.8 |
| 2024-25 | VU | 21-16 | 417/19.9 | 33-69 | .478 | 5-18 | .278 | 16-22 | .727 | 7 | 40 | 47 | 2.2 | 42-1 | 44 | 21 | 5 | 27 | 87 | 4.1 |
| TOTAL F | OR VU | 21-16 | 417/19.9 | 33-69 | .478 | 5-18 | .278 | 16-22 | .727 | 7 | 40 | 47 | 2.2 | 42-1 | 44 | 21 | 5 | 27 | 87 | 4.1 |
| тот | AL | 138-85 | 3432/24.9 | 389-834 | .466 | 59-202 | .292 | 167-251 | .665 | 54 | 367 | 421 | 3.1 | 264-5 | 398 | 188 | 19 | 154 | 1004 | 7.3 |

Single Game Highs

| Single Game n | gus | |
|---------------|-------|--|
| Statistic | Value | |
| Points | 24 | at George Washington 01/13/24, at Fordham 01/17/24 |
| Rebounds | 8 | at Loyola Chicago 02/04/24, at Saint Joseph's 03/09/24 |
| Assists | 11 | at Charlotte 11/29/23 |
| Steals | 4 | 6 times |
| Blocks | 3 | vs La Salle 02/13/24 |
| FG Made | 10 | at George Washington 01/13/24, at Saint Louis 01/24/24, at Loyola Chicago 02/04/24 |
| FG Attempts | 19 | at Loyola Chicago 02/04/24 |
| 3FG Made | 3 | vs Fordham 03/11/22, at Saint Louis 02/15/23, at Duquesne 02/26/23 |
| 3FG Attempts | 6 | vs Guilford 11/07/22, vs VMI 11/13/22 |
| FT Made | 6 | vs Richmond 01/11/23 |
| FT Attempts | 8 | vs Massachusetts 03/02/24 |

| | | | | Tot | al | 3-Point | ers | Free th | irows | | Rebo | unds | 5 | | | | | | | |
|-------------------|------------|----|--------|--------|-------|----------|-------|---------|-------|-----|------|------|-----|----|----|----|-----|-----|-----|-----|
| Opponent | Date | GS | MIN | FG-FGA | PCT | 3FG-3FGA | PCT | FT-FTA | PCT | OFF | DEF | тот | AVG | PF | Α | то | BLK | STL | PTS | AVG |
| UMES | 11/04/2024 | * | 24:04 | 0-1 | .000 | 0-0 | .000 | 1-2 | .500 | 0 | 3 | 3 | 3.0 | 3 | 2 | 0 | 1 | 1 | 1 | 1.0 |
| Southeast Mo. St. | 11/10/2024 | * | 18:39 | 1-2 | .500 | 0-1 | .000 | 2-2 | 1.000 | 0 | 1 | 1 | 2.0 | 1 | 3 | 0 | 0 | 0 | 4 | 2.5 |
| California | 11/13/2024 | * | 24:35 | 3-5 | .600 | 0-0 | .000 | 0-0 | .000 | 0 | 5 | 5 | 3.0 | 0 | 6 | 1 | 0 | 4 | 6 | 3.7 |
| Jackson St. | 11/16/2024 | * | 19:31 | 2-4 | .500 | 1-2 | .500 | 2-2 | 1.000 | 1 | 2 | 3 | 3.0 | 3 | 3 | 0 | 1 | 0 | 7 | 4.5 |
| vs Nevada | 11/21/2024 | * | 18:55 | 1-2 | .500 | 0-1 | .000 | 0-0 | .000 | 0 | 1 | 1 | 2.6 | 0 | 1 | 2 | 0 | 4 | 2 | 4.0 |
| vs Seton Hall | 11/22/2024 | * | 24:54 | 2-2 | 1.000 | 0-0 | .000 | 2-2 | 1.000 | 2 | 3 | 5 | 3.0 | 2 | 2 | 4 | 0 | 2 | 6 | 4.3 |
| vs Drake | 11/24/2024 | * | 27:09 | 3-4 | .750 | 0-1 | .000 | 0-0 | .000 | 1 | 3 | 4 | 3.1 | 3 | 3 | 2 | 1 | 1 | 6 | 4.6 |
| Tennessee Tech | 11/29/2024 | * | 23:00 | 4-7 | .571 | 0-2 | .000 | 0-0 | .000 | 0 | 3 | 3 | 3.1 | 2 | 3 | 0 | 0 | 1 | 8 | 5.0 |
| at Virginia Tech | 12/04/2024 | * | 26:10 | 4-7 | .571 | 1-1 | 1.000 | 0-0 | .000 | 1 | 2 | 3 | 3.1 | 0 | 1 | 2 | 0 | 4 | 9 | 5.4 |
| vs TCU | 12/08/2024 | * | 26:29 | 2-6 | .333 | 0-2 | .000 | 4-6 | .667 | 1 | 3 | 4 | 3.2 | 4 | 5 | 1 | 0 | 0 | 8 | 5.7 |
| The Citadel | 12/18/2024 | * | 18:04 | 1-3 | .333 | 0-0 | .000 | 0-0 | .000 | 0 | 0 | 0 | 2.9 | 4 | 2 | 0 | 0 | 1 | 2 | 5.4 |
| Austin Peay | 12/21/2024 | * | 16:21 | 1-3 | .333 | 0-1 | .000 | 0-0 | .000 | 0 | 1 | 1 | 2.8 | 2 | 2 | 1 | 1 | 0 | 2 | 5.1 |
| New Orleans | 12/30/2024 | * | 20:56 | 2-7 | .286 | 1-2 | .500 | 0-0 | .000 | 0 | 3 | 3 | 2.8 | 1 | 5 | 0 | 1 | 3 | 5 | 5.1 |
| at LSU | 01/04/2025 | * | 24:10 | 2-3 | .667 | 0-1 | .000 | 0-0 | .000 | 1 | 0 | 1 | 2.6 | 4 | 1 | 2 | 0 | 3 | 4 | 5.0 |
| Mississippi St. | 01/07/2025 | * | 28:12 | 4-5 | .800 | 2-2 | 1.000 | 2-4 | .500 | 0 | 4 | 4 | 2.7 | 5 | 1 | 1 | 0 | 1 | 12 | 5.5 |
| at Missouri | 01/11/2025 | * | 11:52 | 0-0 | .000 | 0-0 | .000 | 2-2 | 1.000 | 0 | 0 | 0 | 2.6 | 3 | 0 | 1 | 0 | 0 | 2 | 5.3 |
| Tennessee | 01/18/2025 | | 12:42 | 0-1 | .000 | 0-0 | .000 | 0-0 | .000 | 0 | 2 | 2 | 2.5 | 2 | 0 | 2 | 0 | 0 | 0 | 4.9 |
| at Alabama | 01/21/2025 | | 13:19 | 0-2 | .000 | 0-0 | .000 | 1-2 | .500 | 0 | 1 | 1 | 2.4 | 1 | 2 | 0 | 0 | 1 | 1 | 4.7 |
| Kentucky | 01/25/2025 | | 13:15 | 0-1 | .000 | 0-1 | .000 | 0-0 | .000 | 0 | 3 | 3 | 2.5 | 0 | 1 | 0 | 0 | 1 | 0 | 4.5 |
| at Oklahoma | 02/01/2025 | | 17:28 | 1-2 | .500 | 0-0 | .000 | 0-0 | .000 | 0 | 0 | 0 | 2.4 | 0 | 1 | 1 | 0 | 0 | 2 | 4.4 |
| at Florida | 02/04/2025 | | 07:17 | 0-2 | .000 | 0-1 | .000 | 0-0 | .000 | 0 | 0 | 0 | 2.2 | 2 | 0 | 1 | 0 | 0 | 0 | 4.1 |
| Totals | | 16 | 417:01 | 33-69 | .478 | 5-18 | .278 | 16-22 | .727 | 7 | 40 | 47 | 2.2 | 42 | 44 | 21 | 5 | 27 | 87 | 4.1 |

| ĺ | Games Played | Minutes/ game | Points/ game | FG Pct | 3FG Pct | FT Pct | Rebounds/ game | Assists/ game | Turnovers/ game | Assist/Turnover ratio | Steals/ game | Blocks/ game |
|---|-----------------|------------------|-----------------|--------|------------|--------|-------------------|------------------|--------------------|-----------------------|-----------------|-----------------|
| | 21 | 19.9 | 4.1 | 47.8 | 27.8 | 72.7 | 2.2 | 2.1 | 1.0 | 2.1 | 1.3 | 0.2 |



Junior 6'7" // 220 Harrisonburg, Va. Virginia Tech

24 pts, 4 reb, 6 3pt vs. Seton Hall (11/22/24)

19 pts, 4 reb, 5-9 3pt at Alabama (1/21/25)

15 pts, 4 reb, 2 ast, 4-8 3-pt vs. Jackson St. (11/16/24)

| | | | | Field G | oals | 3-Poir | nt | F-Thro | ows | | Rebo | unds | | | | | | | Sco | ring |
|---------|-------|-------|-----------|---------|------|----------|------|--------|------|-----|------|------|-----|-------|----|----|-----|-----|-----|------|
| SEASON | TEAM | GP-GS | MIN/AVG | FG-FGA | FG% | 3FG-3FGA | 3FG% | FT-FTA | FT% | OFF | DEF | TOT | AVG | PF-FO | Α | то | BLK | STL | PTS | AVG |
| 2022-23 | UNC | 25-0 | 150/6.0 | 15-40 | .375 | 6-27 | .222 | 16-19 | .842 | 9 | 7 | 16 | 0.6 | 10-0 | 7 | 3 | 3 | 3 | 52 | 2.1 |
| 2023-24 | VT | 33-7 | 802/24.3 | 96-219 | .438 | 59-148 | .399 | 41-50 | .820 | 15 | 58 | 73 | 2.2 | 47-0 | 44 | 24 | 8 | 16 | 292 | 8.8 |
| 2024-25 | VU | 22-22 | 510/23.2 | 71-172 | .413 | 49-130 | .377 | 28-33 | .848 | 14 | 38 | 52 | 2.4 | 24-0 | 22 | 12 | 11 | 11 | 219 | 10.0 |
| TOTAL F | OR VU | 22-22 | 510/23.2 | 71-172 | .413 | 49-130 | .377 | 28-33 | .848 | 14 | 38 | 52 | 2.4 | 24-0 | 22 | 12 | 11 | 11 | 219 | 10.0 |
| тот | AL | 80-29 | 1462/18.3 | 182-431 | .422 | 114-305 | .374 | 85-102 | .833 | 38 | 103 | 141 | 1.8 | 81-0 | 73 | 39 | 22 | 30 | 563 | 7.0 |

Single Game Highs

| Siligle Gaille riiglis | | |
|------------------------|-------|--|
| Statistic | Value | |
| Points | 24 | vs Clemson 01/10/24, vs Seton Hall 11/22/24 |
| Rebounds | 8 | vs Southeast Mo. St. 11/10/24 |
| Assists | 6 | vs Virginia 02/19/24 |
| Steals | 2 | 5 times |
| Blocks | 3 | at North Carolina 02/17/24 |
| FG Made | 8 | vs Seton Hall 11/22/24, vs Clemson 01/10/24 |
| FG Attempts | 16 | vs Seton Hall 11/22/24 |
| 3FG Made | 6 | vs Seton Hall 11/22/24 |
| 3FG Attempts | 13 | vs Seton Hall 11/22/24 |
| FT Made | 6 | at Wake Forest 12/30/23 |
| FT Attempts | 7 | vs Wofford 11/19/23, at Wake Forest 12/30/23 |

| | | | | Tota | al | 3-Point | ers | Free t | hrows | | Rebo | unds | 5 | | | | | | | |
|-------------------|------------|----|--------|--------|------|----------|------|--------|-------|-----|------|------|-----|----|----|----|-----|-----|-----|------|
| Opponent | Date | GS | MIN | FG-FGA | PCT | 3FG-3FGA | PCT | FT-FTA | PCT | OFF | DEF | тот | AVG | PF | Α | то | BLK | STL | PTS | AVG |
| UMES | 11/04/2024 | * | 22:07 | 4-8 | .500 | 3-7 | .429 | 3-4 | .750 | 0 | 1 | 1 | 1.0 | 0 | 1 | 0 | 1 | 1 | 14 | 14.0 |
| Southeast Mo. St. | 11/10/2024 | * | 25:11 | 3-10 | .300 | 2-7 | .286 | 3-3 | 1.000 | 2 | 6 | 8 | 4.5 | 2 | 0 | 0 | 0 | 0 | 11 | 12.5 |
| California | 11/13/2024 | * | 23:30 | 3-6 | .500 | 1-4 | .250 | 1-2 | .500 | 1 | 1 | 2 | 3.7 | 0 | 1 | 0 | 1 | 1 | 8 | 11.0 |
| Jackson St. | 11/16/2024 | * | 23:15 | 5-10 | .500 | 4-8 | .500 | 1-2 | .500 | 1 | 3 | 4 | 3.8 | 0 | 2 | 0 | 1 | 0 | 15 | 12.0 |
| vs Nevada | 11/21/2024 | * | 20:28 | 1-6 | .167 | 0-4 | .000 | 2-2 | 1.000 | 1 | 1 | 2 | 3.4 | 1 | 0 | 1 | 0 | 0 | 4 | 10.4 |
| vs Seton Hall | 11/22/2024 | * | 25:31 | 8-16 | .500 | 6-13 | .462 | 2-2 | 1.000 | 0 | 4 | 4 | 3.5 | 0 | 0 | 0 | 1 | 1 | 24 | 12.7 |
| vs Drake | 11/24/2024 | * | 22:02 | 0-3 | .000 | 0-3 | .000 | 0-0 | .000 | 1 | 0 | 1 | 3.1 | 0 | 1 | 2 | 1 | 1 | 0 | 10.9 |
| Tennessee Tech | 11/29/2024 | * | 20:44 | 2-4 | .500 | 2-4 | .500 | 0-0 | .000 | 1 | 0 | 1 | 2.9 | 2 | 2 | 2 | 0 | 0 | 6 | 10.3 |
| at Virginia Tech | 12/04/2024 | * | 25:33 | 2-7 | .286 | 0-4 | .000 | 2-3 | .667 | 0 | 0 | 0 | 2.6 | 0 | 2 | 0 | 1 | 0 | 6 | 9.8 |
| vs TCU | 12/08/2024 | * | 19:10 | 3-6 | .500 | 3-6 | .500 | 0-0 | .000 | 0 | 2 | 2 | 2.5 | 3 | 0 | 0 | 0 | 2 | 9 | 9.7 |
| The Citadel | 12/18/2024 | * | 22:00 | 4-8 | .500 | 3-6 | .500 | 0-0 | .000 | 2 | 0 | 2 | 2.5 | 1 | 0 | 0 | 0 | 0 | 11 | 9.8 |
| Austin Peay | 12/21/2024 | * | 18:03 | 3-8 | .375 | 1-5 | .200 | 5-5 | 1.000 | 0 | 0 | 0 | 2.3 | 1 | 1 | 1 | 0 | 1 | 12 | 10.0 |
| New Orleans | 12/30/2024 | * | 25:44 | 7-14 | .500 | 5-10 | .500 | 0-0 | .000 | 1 | 3 | 4 | 2.4 | 1 | 2 | 0 | 0 | 1 | 19 | 10.7 |
| at LSU | 01/04/2025 | * | 23:01 | 4-8 | .500 | 3-6 | .500 | 0-0 | .000 | 1 | 1 | 2 | 2.4 | 2 | 1 | 0 | 1 | 1 | 11 | 10.7 |
| Mississippi St. | 01/07/2025 | * | 26:22 | 2-8 | .250 | 2-8 | .250 | 4-4 | 1.000 | 0 | 3 | 3 | 2.4 | 1 | 1 | 0 | 1 | 0 | 10 | 10.7 |
| at Missouri | 01/11/2025 | * | 16:54 | 1-2 | .500 | 1-2 | .500 | 0-0 | .000 | 0 | 2 | 2 | 2.4 | 2 | 1 | 1 | 0 | 0 | 3 | 10.2 |
| South Carolina | 01/15/2025 | * | 26:26 | 2-8 | .250 | 0-4 | .000 | 2-2 | 1.000 | 1 | 0 | 1 | 2.3 | 1 | 2 | 1 | 1 | 0 | 6 | 9.9 |
| Tennessee | 01/18/2025 | * | 23:02 | 4-8 | .500 | 4-7 | .571 | 1-1 | 1.000 | 0 | 0 | 0 | 2.2 | 1 | 1 | 0 | 0 | 0 | 13 | 10.1 |
| at Alabama | 01/21/2025 | * | 27:34 | 6-12 | .500 | 5-9 | .556 | 2-3 | .667 | 0 | 4 | 4 | 2.3 | 3 | 2 | 1 | 1 | 1 | 19 | 10.6 |
| Kentucky | 01/25/2025 | * | 27:30 | 4-7 | .571 | 3-6 | .500 | 0-0 | .000 | 1 | 3 | 4 | 2.4 | 0 | 1 | 1 | 0 | 1 | 11 | 10.6 |
| at Oklahoma | 02/01/2025 | * | 22:33 | 1-8 | .125 | 0-4 | .000 | 0-0 | .000 | 0 | 0 | 0 | 2.2 | 2 | 0 | 1 | 1 | 0 | 2 | 10.2 |
| at Florida | 02/04/2025 | * | 22:56 | 2-5 | .400 | 1-3 | .333 | 0-0 | .000 | 1 | 4 | 5 | 2.4 | 1 | 1 | 1 | 0 | 0 | 5 | 10.0 |
| Totals | | 22 | 509:35 | 71-172 | .413 | 49-130 | .377 | 28-33 | .848 | 14 | 38 | 52 | 2.4 | 24 | 22 | 12 | 11 | 11 | 219 | 10.0 |

| Games Played | Minutes/ game | Points/ game | FG Pct | 3FG Pct | FT Pct | Rebounds/ game | Assists/ game | Turnovers/ game | Assist/Turnover ratio | Steals/ game | Blocks/ game |
|-----------------|------------------|-----------------|--------|------------|--------|-------------------|------------------|--------------------|-----------------------|-----------------|-----------------|
| 22 | 23.2 | 10.0 | 41.3 | 37.7 | 84.8 | 2.4 | 1.0 | 0.5 | 1.8 | 0.5 | 0.5 |



JORDAN WILLIAMS

Sophomore
6'2" // 205
Houston, Texas
Texas A&M

| | | | | Field G | ioals | 3-Poi | nt | F-Thr | ows | | Rebo | unds | 6 | | | | | | Sco | ring |
|---------|------|-------|----------|---------|-------|----------|------|--------|------|-----|------|------|-----|-------|----|----|-----|-----|-----|------|
| SEASON | TEAM | GP-GS | MIN/AVG | FG-FGA | FG% | 3FG-3FGA | 3FG% | FT-FTA | FT% | OFF | DEF | тот | AVG | PF-FO | Α | то | BLK | STL | PTS | AVG |
| 2023-24 | VU | 27-10 | 284/10.5 | 14-46 | .304 | 8-32 | .250 | 4-6 | .667 | 11 | 25 | 36 | 1.3 | 38-0 | 14 | 14 | 3 | 8 | 40 | 1.5 |
| 2024-25 | VU | 10-0 | 37/3.7 | 5-11 | .455 | 1-5 | .200 | 1-2 | .500 | 1 | 5 | 6 | 0.6 | 1-0 | 0 | 3 | 0 | 0 | 12 | 1.2 |
| TOT | AL | 37-10 | 321/8.7 | 19-57 | .333 | 9-37 | .243 | 5-8 | .625 | 12 | 30 | 42 | 1.1 | 39-0 | 14 | 17 | 3 | 8 | 52 | 1.4 |

Single Game Highs

| Single Game inglis | | |
|--------------------|-------|--|
| Statistic | Value | |
| Points | 7 | at Florida 02/24/24 |
| Rebounds | 4 | vs Western Caro. 12/19/23, vs Missouri 02/03/24 |
| Assists | 3 | vs NC State 11/23/23 |
| Steals | 2 | vs Western Caro. 12/19/23, at Auburn 01/31/24, vs Texas A&M 02/13/24 |
| Blocks | 2 | at Memphis 12/23/23 |
| FG Made | 2 | 4 times |
| FG Attempts | 5 | vs Alabama 01/06/24 |
| 3FG Made | 2 | vs Alabama 01/06/24 |
| 3FG Attempts | 4 | vs Alabama 01/06/24 |
| FT Made | 2 | vs NC State 11/23/23, at Florida 02/24/24 |
| FT Attempts | 2 | 4 times |

| | - | | | Tot | al | 3-Pointe | ers | Free th | rows | F | Rebo | unds | 5 | | | | | | | |
|-------------------|------------|----|-------|--------|-------|----------|------|---------|------|-----|------|------|-----|----|---|----|-----|-----|-----|-----|
| Opponent | Date | GS | MIN | FG-FGA | PCT | 3FG-3FGA | PCT | FT-FTA | PCT | OFF | DEF | тот | AVG | PF | Α | то | BLK | STL | PTS | AVG |
| UMES | 11/04/2024 | | 03:54 | 0-2 | .000 | 0-2 | .000 | 0-0 | .000 | 0 | 1 | 1 | 1.0 | 0 | 0 | 0 | 0 | 0 | 0 | 0.0 |
| Southeast Mo. St. | 11/10/2024 | | 03:43 | 1-1 | 1.000 | 0-0 | .000 | 0-0 | .000 | 0 | 1 | 1 | 1.0 | 0 | 0 | 0 | 0 | 0 | 2 | 1.0 |
| California | 11/13/2024 | | 02:46 | 0-0 | .000 | 0-0 | .000 | 0-0 | .000 | 0 | 0 | 0 | 0.7 | 0 | 0 | 0 | 0 | 0 | 0 | 0.7 |
| Jackson St. | 11/16/2024 | | 05:41 | 0-1 | .000 | 0-1 | .000 | 0-0 | .000 | 0 | 1 | 1 | 8.0 | 1 | 0 | 1 | 0 | 0 | 0 | 0.5 |
| vs Seton Hall | 11/22/2024 | | 02:20 | 0-1 | .000 | 0-0 | .000 | 0-0 | .000 | 1 | 0 | 1 | 0.8 | 0 | 0 | 0 | 0 | 0 | 0 | 0.4 |
| Tennessee Tech | 11/29/2024 | | 02:53 | 1-2 | .500 | 1-2 | .500 | 0-0 | .000 | 0 | 1 | 1 | 8.0 | 0 | 0 | 0 | 0 | 0 | 3 | 0.8 |
| The Citadel | 12/18/2024 | | 05:27 | 1-1 | 1.000 | 0-0 | .000 | 0-0 | .000 | 0 | 0 | 0 | 0.7 | 0 | 0 | 1 | 0 | 0 | 2 | 1.0 |
| Austin Peay | 12/21/2024 | | 03:09 | 1-1 | 1.000 | 0-0 | .000 | 1-2 | .500 | 0 | 0 | 0 | 0.6 | 0 | 0 | 1 | 0 | 0 | 3 | 1.3 |
| New Orleans | 12/30/2024 | | 03:53 | 1-1 | 1.000 | 0-0 | .000 | 0-0 | .000 | 0 | 1 | 1 | 0.7 | 0 | 0 | 0 | 0 | 0 | 2 | 1.3 |
| at Oklahoma | 02/01/2025 | | 03:20 | 0-1 | .000 | 0-0 | .000 | 0-0 | .000 | 0 | 0 | 0 | 0.6 | 0 | 0 | 0 | 0 | 0 | 0 | 1.2 |
| Totals | | 0 | 37:06 | 5-11 | .455 | 1-5 | .200 | 1-2 | .500 | 1 | 5 | 6 | 0.6 | 1 | 0 | 3 | 0 | 0 | 12 | 1.2 |

| Games Played | Minutes/ game | Points/ game | FG Pct | 3FG Pct | FT Pct | Rebounds/ game | Assists/ game | Turnovers/ game | Assist/Turnover ratio | Steals/ game | Blocks/ game |
|-----------------|------------------|-----------------|--------|------------|--------|-------------------|------------------|--------------------|-----------------------|-----------------|-----------------|
| 10 | 3.7 | 1.2 | 45.5 | 20.0 | 50.0 | 0.6 | 0.0 | 0.3 | 0.0 | 0.0 | 0.0 |



AJ HOGGARD

Graduate
6'4" // 220
Coatesville, Pa.
Michigan State

17 pts, 4 ast, 1 stl at LSU (1/4/25)

13 pts, 8 ast, 3 stl vs. The Citadel (12/18/24)

15 pts, 4 ast, 4 reb vs. Tenn. Tech (11/29/24)

18 pts, 7 ast vs. Nevada (11/21/24)

13 pts, 4 reb, 3 ast, 3-5 3-pt vs. Jackson St. (11/16/24)

| | | | | Field Go | als | 3-Poir | nt | F-Thro | ws | | Rebo | unds | | | | | | | Scor | ing |
|---------|-------|---------|-----------|----------|------|----------|------|---------|------|-----|------|------|-----|-------|-----|-----|-----|-----|------|------|
| SEASON | TEAM | GP-GS | MIN/AVG | FG-FGA | FG% | 3FG-3FGA | 3FG% | FT-FTA | FT% | OFF | DEF | тот | AVG | PF-FO | Α | то | BLK | STL | PTS | AVG |
| 2020-21 | MSU | 26-8 | 345/13.3 | 23-75 | .307 | 3-18 | .167 | 15-25 | .600 | 4 | 45 | 49 | 1.9 | 31-0 | 51 | 28 | 5 | 9 | 64 | 2.5 |
| 2021-22 | MSU | 36-8 | 727/20.2 | 97-221 | .439 | 7-32 | .219 | 51-81 | .630 | 14 | 68 | 82 | 2.3 | 60-0 | 174 | 71 | 17 | 25 | 252 | 7.0 |
| 2022-23 | MSU | 34-33 | 1041/30.6 | 143-343 | .417 | 24-73 | .329 | 127-158 | .804 | 6 | 119 | 125 | 3.7 | 80-0 | 201 | 88 | 11 | 30 | 437 | 12.9 |
| 2023-24 | MSU | 35-34 | 1003/28.6 | 132-324 | .407 | 25-72 | .347 | 85-108 | .787 | 21 | 87 | 108 | 3.1 | 75-0 | 183 | 64 | 11 | 50 | 374 | 10.7 |
| 2024-25 | VU | 21-20 | 537/25.5 | 78-199 | .392 | 22-68 | .324 | 42-63 | .667 | 8 | 47 | 55 | 2.6 | 42-0 | 96 | 47 | 5 | 29 | 220 | 10.5 |
| TOTAL F | OR VU | 21-20 | 537/25.5 | 78-199 | .392 | 22-68 | .324 | 42-63 | .667 | 8 | 47 | 55 | 2.6 | 42-0 | 96 | 47 | 5 | 29 | 220 | 10.5 |
| TOT | AL | 152-103 | 3651/24.0 | 473-1162 | .407 | 81-263 | .308 | 320-435 | .736 | 53 | 366 | 419 | 2.8 | 288-0 | 705 | 298 | 49 | 143 | 1347 | 8.9 |

Single Game Highs

| Single Game Highs | | |
|-------------------|-------|---|
| Statistic | Value | |
| Points | 25 | vs Kansas St. 03/23/23 |
| Rebounds | 10 | vs Maryland 02/07/23 |
| Assists | 14 | at Nebraska 02/28/23 |
| Steals | 4 | vs Iowa 01/26/23, vs California 11/13/24, at Indiana 03/10/24 |
| Blocks | 2 | 6 times |
| FG Made | 8 | 4 times |
| FG Attempts | 19 | at Illinois 01/11/24 |
| 3FG Made | 3 | 4 times |
| 3FG Attempts | 6 | vs Villanova 11/18/22, vs Southeast Mo. St. 11/10/24 |
| FT Made | 12 | at Iowa 02/25/23, vs Illinois 02/10/24 |
| FT Attempts | 14 | at Iowa 02/25/23 |

| | | | | Tot | al | 3-Point | ers | Free th | nrows | | Rebo | unds | 5 | | | | | | | |
|-------------------|------------|----|--------|--------|-------|----------|-------|---------|-------|-----|------|------|-----|----|----|----|-----|-----|-----|------|
| Opponent | Date | GS | MIN | FG-FGA | PCT | 3FG-3FGA | PCT | FT-FTA | PCT | OFF | DEF | тот | AVG | PF | Α | то | BLK | STL | PTS | AVG |
| Southeast Mo. St. | 11/10/2024 | | 23:54 | 2-11 | .182 | 0-6 | .000 | 7-10 | .700 | 0 | 2 | 2 | 2.0 | 4 | 4 | 2 | 1 | 2 | 11 | 11.0 |
| California | 11/13/2024 | * | 25:03 | 4-9 | .444 | 1-3 | .333 | 0-0 | .000 | 0 | 5 | 5 | 3.5 | 4 | 5 | 0 | 0 | 4 | 9 | 10.0 |
| Jackson St. | 11/16/2024 | * | 27:27 | 4-8 | .500 | 3-5 | .600 | 2-3 | .667 | 0 | 4 | 4 | 3.7 | 1 | 3 | 2 | 1 | 1 | 13 | 11.0 |
| vs Nevada | 11/21/2024 | * | 26:41 | 7-12 | .583 | 0-1 | .000 | 4-7 | .571 | 1 | 1 | 2 | 3.3 | 1 | 7 | 3 | 1 | 1 | 18 | 12.8 |
| vs Seton Hall | 11/22/2024 | * | 27:07 | 2-8 | .250 | 1-3 | .333 | 2-3 | .667 | 0 | 3 | 3 | 3.2 | 2 | 6 | 1 | 0 | 1 | 7 | 11.6 |
| vs Drake | 11/24/2024 | * | 23:18 | 4-12 | .333 | 0-3 | .000 | 1-4 | .250 | 2 | 1 | 3 | 3.2 | 4 | 1 | 2 | 0 | 1 | 9 | 11.2 |
| Tennessee Tech | 11/29/2024 | * | 22:26 | 6-9 | .667 | 1-2 | .500 | 2-2 | 1.000 | 1 | 3 | 4 | 3.3 | 2 | 4 | 2 | 0 | 1 | 15 | 11.7 |
| at Virginia Tech | 12/04/2024 | * | 28:00 | 2-7 | .286 | 1-4 | .250 | 0-0 | .000 | 0 | 1 | 1 | 3.0 | 0 | 3 | 2 | 0 | 0 | 5 | 10.9 |
| vs TCU | 12/08/2024 | * | 16:27 | 1-4 | .250 | 0-1 | .000 | 2-4 | .500 | 0 | 1 | 1 | 2.8 | 2 | 1 | 4 | 0 | 1 | 4 | 10.1 |
| The Citadel | 12/18/2024 | * | 22:08 | 4-8 | .500 | 2-2 | 1.000 | 3-4 | .750 | 1 | 2 | 3 | 2.8 | 2 | 8 | 1 | 0 | 3 | 13 | 10.4 |
| Austin Peay | 12/21/2024 | * | 23:43 | 3-3 | 1.000 | 3-3 | 1.000 | 0-1 | .000 | 0 | 4 | 4 | 2.9 | 2 | 2 | 4 | 0 | 0 | 9 | 10.3 |
| New Orleans | 12/30/2024 | * | 23:14 | 3-9 | .333 | 0-3 | .000 | 1-1 | 1.000 | 0 | 1 | 1 | 2.8 | 1 | 8 | 2 | 0 | 3 | 7 | 10.0 |
| at LSU | 01/04/2025 | * | 31:01 | 6-14 | .429 | 2-5 | .400 | 3-5 | .600 | 1 | 0 | 1 | 2.6 | 3 | 4 | 1 | 0 | 1 | 17 | 10.5 |
| Mississippi St. | 01/07/2025 | * | 29:28 | 7-15 | .467 | 0-3 | .000 | 4-5 | .800 | 0 | 1 | 1 | 2.5 | 2 | 3 | 5 | 1 | 2 | 18 | 11.1 |
| at Missouri | 01/11/2025 | * | 31:52 | 3-15 | .200 | 1-4 | .250 | 2-2 | 1.000 | 1 | 2 | 3 | 2.5 | 2 | 6 | 1 | 0 | 1 | 9 | 10.9 |
| South Carolina | 01/15/2025 | * | 31:00 | 4-9 | .444 | 1-4 | .250 | 5-6 | .833 | 0 | 4 | 4 | 2.6 | 1 | 4 | 5 | 0 | 3 | 14 | 11.1 |
| Tennessee | 01/18/2025 | * | 27:05 | 4-12 | .333 | 1-4 | .250 | 2-2 | 1.000 | 0 | 3 | 3 | 2.6 | 2 | 6 | 3 | 0 | 0 | 11 | 11.1 |
| at Alabama | 01/21/2025 | * | 24:34 | 4-11 | .364 | 1-3 | .333 | 2-3 | .667 | 0 | 3 | 3 | 2.7 | 2 | 4 | 1 | 1 | 0 | 11 | 11.1 |
| Kentucky | 01/25/2025 | * | 25:05 | 2-8 | .250 | 1-3 | .333 | 0-1 | .000 | 1 | 2 | 3 | 2.7 | 2 | 6 | 2 | 0 | 1 | 5 | 10.8 |
| at Oklahoma | 02/01/2025 | * | 18:31 | 3-4 | .750 | 2-3 | .667 | 0-0 | .000 | 0 | 2 | 2 | 2.7 | 2 | 5 | 2 | 0 | 2 | 8 | 10.7 |
| at Florida | 02/04/2025 | * | 28:27 | 3-11 | .273 | 1-3 | .333 | 0-0 | .000 | 0 | 2 | 2 | 2.6 | 1 | 6 | 2 | 0 | 1 | 7 | 10.5 |
| Totals | | 20 | 536:31 | 78-199 | .392 | 22-68 | .324 | 42-63 | .667 | 8 | 47 | 55 | 2.6 | 42 | 96 | 47 | 5 | 29 | 220 | 10.5 |

| Games Played | Minutes/ game | Points/ game | FG Pct | 3FG Pct | FT Pct | Rebounds/ game | Assists/ game | Turnovers/ game | Assist/Turnover ratio | Steals/ game | Blocks/ game |
|-----------------|------------------|-----------------|--------|------------|--------|-------------------|------------------|--------------------|-----------------------|-----------------|-----------------|
| 21 | | 10.5 | 39.2 | 32.4 | 66.7 | 2.6 | 4.6 | 2.2 | 2.0 | 1.4 | 0.2 |



12 Graduate
6'4" // 190
Newburgh, Ind.
Clemson

| | | | | Field G | oals | 3-Poir | nt | F-Thr | ows | | Rebo | unds | | | | | | | Scor | ing |
|---------|-------|-------|-----------|---------|------|----------|------|--------|-------|-----|------|------|-----|-------|----|----|-----|-----|------|-----|
| SEASON | TEAM | GP-GS | MIN/AVG | FG-FGA | FG% | 3FG-3FGA | 3FG% | FT-FTA | FT% | OFF | DEF | TOT | AVG | PF-FO | Α | то | BLK | STL | PTS | AVG |
| 2019-20 | CU | 15-0 | 183/12.2 | 25-50 | .500 | 20-42 | .476 | 2-2 | 1.000 | 3 | 10 | 13 | 0.9 | 12-0 | 6 | 6 | 0 | 0 | 72 | 4.8 |
| 2020-21 | CU | 24-11 | 376/15.7 | 36-86 | .419 | 24-62 | .387 | 16-18 | .889 | 0 | 31 | 31 | 1.3 | 33-0 | 14 | 19 | 2 | 9 | 112 | 4.7 |
| 2021-22 | CU | 31-2 | 454/14.6 | 50-121 | .413 | 39-96 | .406 | 22-31 | .710 | 6 | 35 | 41 | 1.3 | 40-0 | 10 | 10 | 0 | 7 | 161 | 5.2 |
| 2022-23 | CU | 20-12 | 480/24.0 | 46-92 | .500 | 33-70 | .471 | 12-16 | .750 | 3 | 32 | 35 | 1.8 | 32-0 | 21 | 13 | 2 | 9 | 137 | 6.9 |
| 2023-24 | CU | 5-0 | 78/15.6 | 8-21 | .381 | 8-19 | .421 | 2-4 | .500 | 0 | 3 | 3 | 0.6 | 5-0 | 7 | 4 | 1 | 2 | 26 | 5.2 |
| TOTAL F | OR VU | 0-0 | 0/0.0 | 0-0 | .000 | 0-0 | .000 | 0-0 | .000 | 0 | 0 | 0 | 0.0 | 0-0 | 0 | 0 | 0 | 0 | 0 | 0.0 |
| TOTA | ΔL | 95-25 | 1571/16.5 | 165-370 | .446 | 124-289 | .429 | 54-71 | .761 | 12 | 111 | 123 | 1.3 | 122-0 | 58 | 52 | 5 | 27 | 508 | 5.3 |

Single Game Highs

| Single Game riigii | | |
|--------------------|-------|---|
| Statistic | Value | |
| Points | 18 | vs USC Upstate 11/15/22 |
| Rebounds | 6 | vs California 11/26/22 |
| Assists | 3 | vs Penn St. 11/29/22, vs Winthrop 11/06/23, vs Rutgers 03/19/21 |
| Steals | 2 | vs Drake 12/11/21, at Boston College 01/31/23, at Georgia Tech 01/20/21 |
| Blocks | 1 | 5 times |
| FG Made | 7 | vs USC Upstate 11/15/22 |
| FG Attempts | 10 | at Florida St. 02/15/22 |
| 3FG Made | 5 | at Wake Forest 02/24/21 |
| 3FG Attempts | 9 | vs Bellarmine 11/18/22 |
| FT Made | 6 | vs Morehead St. 12/21/20 |
| FT Attempts | 6 | vs Morehead St. 12/21/20 |



JAYLEN CAREY

22 | Sophomore
6'8" // 265
Davie, Fla.
James Madison

14 pts, 10 reb, 1 ast, 1 blk vs. No. 6 Tennessee (1/18/25)

14 pts, 8 reb, 2 ast, 2 stl, 1 blk at LSU (1/4/25)

13 pts, 10 reb vs. UMES (11/4/24)

11 pts, 9 reb vs. Jackson St. (11/16/24)

12 pts, 7 reb vs. The Citadel (12/18/24)

| | | | | Field G | oals | 3-Poi | nt | F-Thre | ows | | Rebo | unds | ; | | | | | | Sco | ring |
|---------|-------|-------|----------|---------|------|----------|------|--------|------|-----|------|------|-----|-------|----|----|-----|-----|-----|------|
| SEASON | TEAM | GP-GS | MIN/AVG | FG-FGA | FG% | 3FG-3FGA | 3FG% | FT-FTA | FT% | OFF | DEF | TOT | AVG | PF-FO | Α | то | BLK | STL | PTS | AVG |
| 2023-24 | JMU | 36-0 | 535/14.9 | 105-157 | .669 | 6-20 | .300 | 36-70 | .514 | 54 | 99 | 153 | 4.3 | 60-0 | 27 | 22 | 11 | 24 | 252 | 7.0 |
| 2024-25 | VU | 22-1 | 424/19.3 | 65-139 | .468 | 7-29 | .241 | 30-54 | .556 | 37 | 82 | 119 | 5.4 | 50-1 | 18 | 31 | 15 | 13 | 167 | 7.6 |
| TOTAL F | OR VU | 22-1 | 424/19.3 | 65-139 | .468 | 7-29 | .241 | 30-54 | .556 | 37 | 82 | 119 | 5.4 | 50-1 | 18 | 31 | 15 | 13 | 167 | 7.6 |
| TOT | AL | 58-1 | 959/16.5 | 170-296 | .574 | 13-49 | .265 | 66-124 | .532 | 91 | 181 | 272 | 4.7 | 110-1 | 45 | 53 | 26 | 37 | 419 | 7.2 |

Single Game Highs

| Statistic | Value | |
|--------------|-------|--|
| Points | 16 | vs Keystone 12/03/23 |
| Rebounds | 10 | at Hampton 12/16/23, vs UMES 11/04/24, vs Tennessee 01/18/25 |
| Assists | 4 | vs Austin Peay 12/21/24 |
| Steals | 2 | 5 times |
| Blocks | 2 | 4 times |
| FG Made | 8 | vs Keystone 12/03/23 |
| FG Attempts | 12 | at LSU 01/04/25 |
| 3FG Made | 2 | vs Georgia St. 02/15/24, vs Kentucky 01/25/25 |
| 3FG Attempts | 4 | vs Kentucky 01/25/25 |
| FT Made | 6 | vs Coastal Carolina 02/01/24 |
| FT Attempts | 9 | vs UMES 11/04/24 |

| | | | | Tota | al | 3-Point | ers | Free t | hrows | | Rebo | nund | 5 | | | | | | | |
|-------------------|------------|----|--------|--------|-------|----------|-------|--------|-------|-----|------|------|------|----|----|----|-----|-----|-----|------|
| Opponent | Date | GS | MIN | FG-FGA | | 3FG-3FGA | | FT-FTA | | OFF | | | AVG | PF | Α | то | BLK | STL | PTS | AVG |
| UMES | 11/04/2024 | | 21:21 | 5-8 | .625 | 0-1 | .000 | 3-9 | .333 | 3 | 7 | 10 | 10.0 | 1 | 1 | 0 | 0 | 1 | 13 | 13.0 |
| Southeast Mo. St. | 11/10/2024 | * | 20:41 | 2-6 | .333 | 0-1 | .000 | 2-2 | 1.000 | 2 | 3 | 5 | 7.5 | 2 | 0 | 2 | 0 | 0 | 6 | 9.5 |
| California | 11/13/2024 | | 18:50 | 0-6 | .000 | 0-3 | .000 | 3-6 | .500 | 0 | 4 | 4 | 6.3 | 3 | 1 | 2 | 0 | 1 | 3 | 7.3 |
| Jackson St. | 11/16/2024 | | 24:16 | 3-7 | .429 | 0-1 | .000 | 5-8 | .625 | 3 | 6 | 9 | 7.0 | 1 | 3 | 2 | 2 | 0 | 11 | 8.3 |
| vs Nevada | 11/21/2024 | | 17:25 | 4-9 | .444 | 1-1 | 1.000 | 0-1 | .000 | 3 | 5 | 8 | 7.2 | 4 | 0 | 1 | 1 | 0 | 9 | 8.4 |
| vs Seton Hall | 11/22/2024 | | 20:03 | 3-5 | .600 | 0-1 | .000 | 0-0 | .000 | 0 | 8 | 8 | 7.3 | 2 | 0 | 2 | 0 | 0 | 6 | 8.0 |
| vs Drake | 11/24/2024 | | 20:43 | 0-3 | .000 | 0-1 | .000 | 0-2 | .000 | 0 | 2 | 2 | 6.6 | 2 | 0 | 1 | 0 | 1 | 0 | 6.9 |
| Tennessee Tech | 11/29/2024 | | 13:33 | 2-6 | .333 | 1-3 | .333 | 0-0 | .000 | 1 | 3 | 4 | 6.3 | 3 | 0 | 1 | 2 | 0 | 5 | 6.6 |
| at Virginia Tech | 12/04/2024 | | 15:43 | 3-3 | 1.000 | 0-0 | .000 | 0-0 | .000 | 0 | 1 | 1 | 5.7 | 3 | 1 | 1 | 0 | 1 | 6 | 6.6 |
| vs TCU | 12/08/2024 | | 17:39 | 2-7 | .286 | 0-1 | .000 | 2-2 | 1.000 | 2 | 1 | 3 | 5.4 | 3 | 0 | 1 | 0 | 1 | 6 | 6.5 |
| The Citadel | 12/18/2024 | | 16:39 | 5-8 | .625 | 0-2 | .000 | 2-2 | 1.000 | 2 | 5 | 7 | 5.5 | 4 | 0 | 0 | 1 | 0 | 12 | 7.0 |
| Austin Peay | 12/21/2024 | | 22:00 | 4-6 | .667 | 0-0 | .000 | 1-1 | 1.000 | 0 | 7 | 7 | 5.7 | 1 | 4 | 2 | 1 | 0 | 9 | 7.2 |
| New Orleans | 12/30/2024 | | 15:21 | 0-1 | .000 | 0-0 | .000 | 4-4 | 1.000 | 2 | 5 | 7 | 5.8 | 2 | 0 | 1 | 1 | 0 | 4 | 6.9 |
| at LSU | 01/04/2025 | | 28:11 | 6-12 | .500 | 0-2 | .000 | 2-5 | .400 | 3 | 5 | 8 | 5.9 | 1 | 2 | 3 | 1 | 2 | 14 | 7.4 |
| Mississippi St. | 01/07/2025 | | 25:11 | 3-9 | .333 | 1-1 | 1.000 | 0-0 | .000 | 2 | 4 | 6 | 5.9 | 2 | 2 | 1 | 1 | 1 | 7 | 7.4 |
| at Missouri | 01/11/2025 | | 18:27 | 1-3 | .333 | 1-1 | 1.000 | 0-2 | .000 | 1 | 1 | 2 | 5.7 | 2 | 1 | 1 | 1 | 0 | 3 | 7.1 |
| South Carolina | 01/15/2025 | | 17:18 | 3-8 | .375 | 0-2 | .000 | 0-0 | .000 | 1 | 1 | 2 | 5.5 | 4 | 0 | 1 | 1 | 1 | 6 | 7.1 |
| Tennessee | 01/18/2025 | | 22:55 | 5-6 | .833 | 0-0 | .000 | 4-6 | .667 | 5 | 5 | 10 | 5.7 | 0 | 1 | 3 | 1 | 1 | 14 | 7.4 |
| at Alabama | 01/21/2025 | | 17:20 | 2-7 | .286 | 0-1 | .000 | 2-2 | 1.000 | 4 | 0 | 4 | 5.6 | 2 | 0 | 4 | 0 | 0 | 6 | 7.4 |
| Kentucky | 01/25/2025 | | 16:33 | 4-7 | .571 | 2-4 | .500 | 0-2 | .000 | 1 | 5 | 6 | 5.7 | 1 | 0 | 1 | 0 | 1 | 10 | 7.5 |
| at Oklahoma | 02/01/2025 | | 10:49 | 1-3 | .333 | 0-1 | .000 | 0-0 | .000 | 0 | 1 | 1 | 5.4 | 2 | 1 | 0 | 1 | 1 | 2 | 7.2 |
| at Florida | 02/04/2025 | | 22:33 | 7-9 | .778 | 1-2 | .500 | 0-0 | .000 | 2 | 3 | 5 | 5.4 | 5 | 1 | 1 | 1 | 1 | 15 | 7.6 |
| Totals | | 1 | 423:32 | 65-139 | .468 | 7-29 | .241 | 30-54 | .556 | 37 | 82 | 119 | 5.4 | 50 | 18 | 31 | 15 | 13 | 167 | 7.6 |

| Games Played | Minutes/ game | Points/ game | FG Pct | 3FG Pct | FT Pct | Rebounds/ game | Assists/ game | Turnovers/ game | Assist/Turnover ratio | Steals/ game | Blocks/ game |
|-----------------|------------------|-----------------|--------|------------|--------|-------------------|------------------|--------------------|-----------------------|-----------------|-----------------|
| 22 | 19.3 | 7.6 | 46.8 | 24.1 | 55.6 | 5.4 | 0.8 | 1.4 | 0.6 | 0.6 | 0.7 |



Sophomore 6'8" // 230
Bloomington, Ind.
Bloomington HS North
juh-KWAY-lin

TOP GAMES OF 2024-25

| | | | | Field G | ioals | 3-Poir | nt | F-Thr | ows | I | Rebo | unds | • | | | | | | Sco | ring |
|---------|------|-------|----------|---------|-------|----------|------|--------|------|-----|------|------|-----|-------|----|----|-----|-----|-----|------|
| SEASON | TEAM | GP-GS | MIN/AVG | FG-FGA | FG% | 3FG-3FGA | 3FG% | FT-FTA | FT% | OFF | DEF | тот | AVG | PF-FO | Α | то | BLK | STL | PTS | AVG |
| 2023-24 | VU | 26-4 | 349/13.4 | 16-50 | .320 | 7-27 | .259 | 21-31 | .677 | 28 | 31 | 59 | 2.3 | 28-0 | 9 | 14 | 8 | 9 | 60 | 2.3 |
| 2024-25 | VU | 12-0 | 60/5.0 | 5-8 | .625 | 0-1 | .000 | 8-10 | .800 | 4 | 5 | 9 | 0.8 | 9-0 | 1 | 2 | 3 | 2 | 18 | 1.5 |
| тот | AL | 38-4 | 409/10.8 | 21-58 | .362 | 7-28 | .250 | 29-41 | .707 | 32 | 36 | 68 | 1.8 | 37-0 | 10 | 16 | 11 | 11 | 78 | 2.1 |

Single Game Highs

| Single Game right | • | |
|-------------------|-------|---|
| Statistic | Value | |
| Points | 10 | vs Arkansas 03/13/24 |
| Rebounds | 7 | vs Florida 03/09/24 |
| Assists | 2 | at Ole Miss 01/13/24, vs LSU 03/02/24 |
| Steals | 2 | at Arkansas 02/27/24 |
| Blocks | 2 | vs UNC Greensboro 11/14/23, vs Jackson St. 11/16/24 |
| FG Made | 2 | 6 times |
| FG Attempts | 4 | 4 times |
| 3FG Made | 2 | at Ole Miss 01/13/24, vs Kentucky 02/06/24, vs Arkansas 03/13/24 |
| 3FG Attempts | 3 | vs USC Upstate 11/10/23, at Ole Miss 01/13/24, vs Arkansas 03/13/24 |
| FT Made | 5 | vs Florida 03/09/24, vs UMES 11/04/24 |
| FT Attempts | 6 | vs Florida 03/09/24, vs UMES 11/04/24 |

| | - | | - | Tot | al | 3-Pointe | ers | Free ti | nrows | | Rebo | unds | 5 | | | | | | | |
|------------------|------------|----|-------|--------|-------|----------|------|---------|-------|-----|------|------|-----|----|---|----|-----|-----|-----|-----|
| Opponent | Date | GS | MIN | FG-FGA | PCT | 3FG-3FGA | PCT | FT-FTA | PCT | OFF | DEF | тот | AVG | PF | Α | то | BLK | STL | PTS | AVG |
| UMES | 11/04/2024 | | 08:30 | 2-3 | .667 | 0-1 | .000 | 5-6 | .833 | 2 | 1 | 3 | 3.0 | 0 | 0 | 0 | 0 | 1 | 9 | 9.0 |
| California | 11/13/2024 | | 04:47 | 1-1 | 1.000 | 0-0 | .000 | 0-0 | .000 | 0 | 2 | 2 | 2.5 | 0 | 0 | 0 | 0 | 0 | 2 | 5.5 |
| Jackson St. | 11/16/2024 | | 05:41 | 0-0 | .000 | 0-0 | .000 | 0-0 | .000 | 0 | 0 | 0 | 1.7 | 1 | 1 | 0 | 2 | 0 | 0 | 3.7 |
| vs Seton Hall | 11/22/2024 | | 02:20 | 0-0 | .000 | 0-0 | .000 | 2-2 | 1.000 | 0 | 0 | 0 | 1.3 | 2 | 0 | 0 | 0 | 0 | 2 | 3.3 |
| Tennessee Tech | 11/29/2024 | | 04:42 | 1-1 | 1.000 | 0-0 | .000 | 0-0 | .000 | 1 | 0 | 1 | 1.2 | 0 | 0 | 0 | 0 | 0 | 2 | 3.0 |
| at Virginia Tech | 12/04/2024 | | 04:03 | 0-0 | .000 | 0-0 | .000 | 0-0 | .000 | 0 | 1 | 1 | 1.2 | 0 | 0 | 0 | 1 | 0 | 0 | 2.5 |
| vs TCU | 12/08/2024 | | 01:05 | 0-0 | .000 | 0-0 | .000 | 0-0 | .000 | 0 | 0 | 0 | 1.0 | 1 | 0 | 0 | 0 | 0 | 0 | 2.1 |
| The Citadel | 12/18/2024 | | 06:37 | 0-1 | .000 | 0-0 | .000 | 1-2 | .500 | 1 | 0 | 1 | 1.0 | 2 | 0 | 1 | 0 | 1 | 1 | 2.0 |
| Austin Peay | 12/21/2024 | | 03:54 | 0-0 | .000 | 0-0 | .000 | 0-0 | .000 | 0 | 0 | 0 | 0.9 | 0 | 0 | 0 | 0 | 0 | 0 | 1.8 |
| New Orleans | 12/30/2024 | | 06:43 | 1-2 | .500 | 0-0 | .000 | 0-0 | .000 | 0 | 1 | 1 | 0.9 | 0 | 0 | 0 | 0 | 0 | 2 | 1.8 |
| at Oklahoma | 02/01/2025 | | 10:03 | 0-0 | .000 | 0-0 | .000 | 0-0 | .000 | 0 | 0 | 0 | 0.8 | 3 | 0 | 1 | 0 | 0 | 0 | 1.6 |
| at Florida | 02/04/2025 | | 01:59 | 0-0 | .000 | 0-0 | .000 | 0-0 | .000 | 0 | 0 | 0 | 0.8 | 0 | 0 | 0 | 0 | 0 | 0 | 1.5 |
| Totals | | 0 | 60:23 | 5-8 | .625 | 0-1 | .000 | 8-10 | .800 | 4 | 5 | 9 | 0.8 | 9 | 1 | 2 | 3 | 2 | 18 | 1.5 |

| Games Played | Minutes/ game | Points/ game | FG Pct | 3FG Pct | FT Pct | Rebounds/ game | Assists/ game | Turnovers/ game | Assist/Turnover ratio | Steals/ game | Blocks/ game |
|-----------------|------------------|-----------------|--------|------------|--------|-------------------|------------------|--------------------|-----------------------|-----------------|-----------------|
| 12 | 5.0 | 1.5 | 62.5 | 0.0 | 80.0 | 0.8 | 0.1 | 0.2 | 0.5 | 0.2 | 0.3 |



CHRIS MAÑON

Graduate
6'5" // 215
New Milford, N.J.
Cornell

TOP GAMES OF 2024-25

11 pts, 4 reb, 2 blk vs. Tenn. Tech (11/29/24)

6 pts, 5 reb, 5 stl vs. The Citadel (12/18/24)

| | | | | Field G | oals | 3-Poi | nt | F-Thro | ws | | Rebo | unds | | | | | | | Scor | ing |
|---------|-------|--------|-----------|---------|------|----------|------|---------|------|-----|------|------|-----|--------|-----|-----|-----|-----|------|------|
| SEASON | TEAM | GP-GS | MIN/AVG | FG-FGA | FG% | 3FG-3FGA | 3FG% | FT-FTA | FT% | OFF | DEF | TOT | AVG | PF-FO | Α | то | BLK | STL | PTS | AVG |
| 2021-22 | CU | 26-22 | 466/17.9 | 99-207 | .478 | 14-45 | .311 | 46-71 | .648 | 26 | 71 | 97 | 3.7 | 67-2 | 46 | 58 | 9 | 47 | 258 | 9.9 |
| 2022-23 | CU | 28-8 | 561/20.0 | 114-204 | .559 | 11-37 | .297 | 70-93 | .753 | 31 | 69 | 100 | 3.6 | 70-1 | 64 | 64 | 15 | 63 | 309 | 11.0 |
| 2023-24 | CU | 29-28 | 643/22.2 | 141-250 | .564 | 23-68 | .338 | 57-80 | .713 | 32 | 85 | 117 | 4.0 | 96-7 | 86 | 60 | 16 | 63 | 362 | 12.5 |
| 2024-25 | VU | 22-15 | 364/16.5 | 37-74 | .500 | 4-23 | .174 | 25-32 | .781 | 28 | 38 | 66 | 3.0 | 52-2 | 28 | 13 | 22 | 35 | 103 | 4.7 |
| TOTAL F | OR VU | 22-15 | 364/16.5 | 37-74 | .500 | 4-23 | .174 | 25-32 | .781 | 28 | 38 | 66 | 3.0 | 52-2 | 28 | 13 | 22 | 35 | 103 | 4.7 |
| TOT | AL | 105-73 | 2034/19.4 | 391-735 | .532 | 52-173 | .301 | 198-276 | .717 | 117 | 263 | 380 | 3.6 | 285-12 | 224 | 195 | 62 | 208 | 1032 | 9.8 |

Single Game Highs

| Statistic | Value | |
|--------------|-------|---|
| Points | 25 | vs Dartmouth 02/17/24 |
| Rebounds | 11 | vs Brown 01/28/23, vs Princeton 01/27/24 |
| Assists | 7 | vs Columbia 01/09/24 |
| Steals | 7 | vs Binghamton 12/29/22 |
| Blocks | 3 | 4 times |
| FG Made | 10 | vs Princeton 02/04/22, vs Brown 01/28/23 |
| FG Attempts | 17 | vs Brown 01/28/23, at Princeton 02/03/23 |
| 3FG Made | 3 | at Lafayette 11/12/21, vs Princeton 01/07/23, vs Dartmouth 02/17/24 |
| 3FG Attempts | 7 | vs Penn 01/15/24, vs Dartmouth 02/17/24 |
| FT Made | 8 | at Columbia 01/16/23 |
| FT Attempts | 12 | at Binghamton 11/09/21 |

| | | | | Tot | al | 3-Point | ers | Free ti | nrows | | Rebo | unds | 5 | | | | | | | |
|-------------------|------------|----|--------|--------|-------|----------|-------|---------|-------|-----|------|------|-----|----|----|----|-----|-----|-----|-----|
| Opponent | Date | GS | MIN | FG-FGA | PCT | 3FG-3FGA | PCT | FT-FTA | PCT | OFF | DEF | тот | AVG | PF | Α | то | BLK | STL | PTS | AVG |
| UMES | 11/04/2024 | | 16:56 | 2-6 | .333 | 0-2 | .000 | 2-2 | 1.000 | 1 | 3 | 4 | 4.0 | 2 | 2 | 0 | 0 | 1 | 6 | 6.0 |
| Southeast Mo. St. | 11/10/2024 | | 14:51 | 2-3 | .667 | 0-0 | .000 | 2-2 | 1.000 | 2 | 4 | 6 | 5.0 | 2 | 0 | 0 | 1 | 1 | 6 | 6.0 |
| California | 11/13/2024 | | 14:32 | 1-3 | .333 | 0-2 | .000 | 0-3 | .000 | 1 | 1 | 2 | 4.0 | 1 | 2 | 0 | 0 | 2 | 2 | 4.7 |
| Jackson St. | 11/16/2024 | | 12:29 | 4-6 | .667 | 1-2 | .500 | 0-0 | .000 | 2 | 1 | 3 | 3.8 | 2 | 1 | 2 | 0 | 1 | 9 | 5.8 |
| vs Nevada | 11/21/2024 | | 12:03 | 0-0 | .000 | 0-0 | .000 | 0-0 | .000 | 0 | 3 | 3 | 3.6 | 3 | 1 | 0 | 0 | 0 | 0 | 4.6 |
| vs Seton Hall | 11/22/2024 | | 13:20 | 1-1 | 1.000 | 0-0 | .000 | 0-0 | .000 | 0 | 2 | 2 | 3.3 | 1 | 3 | 1 | 1 | 1 | 2 | 4.2 |
| vs Drake | 11/24/2024 | | 13:57 | 2-4 | .500 | 0-1 | .000 | 5-5 | 1.000 | 0 | 1 | 1 | 3.0 | 1 | 0 | 0 | 0 | 1 | 9 | 4.9 |
| Tennessee Tech | 11/29/2024 | * | 17:59 | 4-7 | .571 | 0-2 | .000 | 3-3 | 1.000 | 2 | 2 | 4 | 3.1 | 0 | 0 | 1 | 2 | 1 | 11 | 5.6 |
| at Virginia Tech | 12/04/2024 | * | 14:52 | 2-2 | 1.000 | 1-1 | 1.000 | 0-0 | .000 | 1 | 2 | 3 | 3.1 | 4 | 1 | 1 | 3 | 2 | 5 | 5.6 |
| vs TCU | 12/08/2024 | * | 11:23 | 0-0 | .000 | 0-0 | .000 | 0-0 | .000 | 1 | 1 | 2 | 3.0 | 0 | 1 | 2 | 0 | 1 | 0 | 5.0 |
| The Citadel | 12/18/2024 | * | 18:37 | 3-5 | .600 | 0-1 | .000 | 0-0 | .000 | 4 | 1 | 5 | 3.2 | 0 | 1 | 0 | 1 | 5 | 6 | 5.1 |
| Austin Peay | 12/21/2024 | * | 22:22 | 3-3 | 1.000 | 0-0 | .000 | 2-2 | 1.000 | 2 | 6 | 8 | 3.6 | 3 | 1 | 1 | 3 | 3 | 8 | 5.3 |
| New Orleans | 12/30/2024 | * | 17:28 | 2-3 | .667 | 0-1 | .000 | 2-2 | 1.000 | 1 | 0 | 1 | 3.4 | 3 | 3 | 1 | 2 | 3 | 6 | 5.4 |
| at LSU | 01/04/2025 | * | 14:35 | 0-2 | .000 | 0-1 | .000 | 1-2 | .500 | 2 | 3 | 5 | 3.5 | 4 | 1 | 1 | 0 | 0 | 1 | 5.1 |
| Mississippi St. | 01/07/2025 | * | 13:58 | 0-0 | .000 | 0-0 | .000 | 0-0 | .000 | 2 | 2 | 4 | 3.5 | 3 | 1 | 0 | 1 | 0 | 0 | 4.7 |
| at Missouri | 01/11/2025 | * | 25:19 | 4-7 | .571 | 2-3 | .667 | 0-0 | .000 | 1 | 1 | 2 | 3.4 | 3 | 1 | 0 | 0 | 2 | 10 | 5.1 |
| South Carolina | 01/15/2025 | * | 22:39 | 1-3 | .333 | 0-0 | .000 | 1-2 | .500 | 1 | 1 | 2 | 3.4 | 4 | 2 | 0 | 2 | 4 | 3 | 4.9 |
| Tennessee | 01/18/2025 | * | 12:46 | 2-5 | .400 | 0-1 | .000 | 2-2 | 1.000 | 1 | 0 | 1 | 3.2 | 4 | 0 | 0 | 2 | 1 | 6 | 5.0 |
| at Alabama | 01/21/2025 | * | 20:12 | 0-2 | .000 | 0-1 | .000 | 4-4 | 1.000 | 1 | 1 | 2 | 3.2 | 5 | 3 | 0 | 1 | 1 | 4 | 4.9 |
| Kentucky | 01/25/2025 | * | 20:38 | 2-8 | .250 | 0-3 | .000 | 0-2 | .000 | 2 | 1 | 3 | 3.2 | 1 | 3 | 0 | 2 | 1 | 4 | 4.9 |
| at Oklahoma | 02/01/2025 | * | 19:02 | 1-1 | 1.000 | 0-0 | .000 | 0-0 | .000 | 1 | 1 | 2 | 3.1 | 5 | 1 | 1 | 0 | 3 | 2 | 4.8 |
| at Florida | 02/04/2025 | * | 13:49 | 1-3 | .333 | 0-2 | .000 | 1-1 | 1.000 | 0 | 1 | 1 | 3.0 | 1 | 0 | 2 | 1 | 1 | 3 | 4.7 |
| Totals | | 15 | 363:48 | 37-74 | .500 | 4-23 | .174 | 25-32 | .781 | 28 | 38 | 66 | 3.0 | 52 | 28 | 13 | 22 | 35 | 103 | 4.7 |

| Games Played | Minutes/ game | Points/ game | FG Pct | 3FG Pct | FT Pct | Rebounds/ game | Assists/ game | Turnovers/ game | Assist/Turnover ratio | Steals/ game | Blocks/ game |
|-----------------|------------------|-----------------|--------|------------|--------|-------------------|------------------|--------------------|--------------------------|-----------------|-----------------|
| 22 | 16.5 | 4.7 | 50.0 | 17.4 | 78.1 | 3.0 | 1.3 | 0.6 | 2.2 | 1.6 | 1.0 |



Junior 6'9" // 235 Los Angeles, Calif. USC

| | | | | Field G | oals | 3-Poir | nt | F-Thr | ows | | Rebo | ounds | ; | | | | | | Sco | ring |
|---------|-------|-------|----------|---------|------|----------|------|--------|------|-----|------|-------|-----|-------|----|----|-----|-----|-----|------|
| SEASON | TEAM | GP-GS | MIN/AVG | FG-FGA | FG% | 3FG-3FGA | 3FG% | FT-FTA | FT% | OFF | DEF | TOT | AVG | PF-FO | Α | то | BLK | STL | PTS | AVG |
| 2022-23 | USC | 29-0 | 285/9.8 | 22-47 | .468 | 0-0 | .000 | 12-19 | .632 | 27 | 26 | 53 | 1.8 | 48-1 | 10 | 11 | 14 | 2 | 56 | 1.9 |
| 2023-24 | USC | 28-0 | 337/12.0 | 45-77 | .584 | 0-0 | .000 | 20-28 | .714 | 36 | 38 | 74 | 2.6 | 34-0 | 11 | 18 | 7 | 3 | 110 | 3.9 |
| TOTAL F | OR VU | 0-0 | 0/0.0 | 0-0 | .000 | 0-0 | .000 | 0-0 | .000 | 0 | 0 | 0 | 0.0 | 0-0 | 0 | 0 | 0 | 0 | 0 | 0.0 |
| TOTA | AL | 57-0 | 622/10.9 | 67-124 | .540 | 0-0 | .000 | 32-47 | .681 | 63 | 64 | 127 | 2.2 | 82-1 | 21 | 29 | 21 | 5 | 166 | 2.9 |

Single Game Highs

| Single Game Highs | | |
|-------------------|-------|---|
| Statistic | Value | |
| Points | 12 | vs Eastern Wash. 11/29/23, vs Oregon St. 02/03/24 |
| Rebounds | 7 | vs Arizona St. 03/04/23 |
| Assists | 3 | vs CSU Bakersfield 11/09/23 |
| Steals | 1 | 5 times |
| Blocks | 2 | 5 times |
| FG Made | 5 | vs Eastern Wash. 11/29/23, vs Oregon St. 02/03/24 |
| FG Attempts | 9 | vs Eastern Wash. 11/29/23 |
| FT Made | 4 | vs Arizona 03/02/23 |
| FT Attempts | 5 | vs Oregon St. 02/03/24 |



DEVIN MCGLOCKTON

Junior 6'7" // 230 Cumming, Ga. Boston College

TOP GAMES OF 2024-25

24 pts, 13 reb, 10-10 FG vs. UMES (11/4/24)

10 pts, 14 reb at Alabama (1/21/25)

14 pts, 19 reb vs. SEMO (11/10/24)

14 pts, 10 reb, 6-6 FG vs. New Orleans (12/30/24)

19 pts, 8 reb vs. The Citadel (12/18/24)


| | | | | Field G | oals | 3-Poir | nt | F-Thro | ws | | Rebo | unds | | | | | | | Sco | ring |
|---------|-------|-------|-----------|---------|------|----------|------|---------|------|-----|------|------|-----|-------|----|----|-----|-----|-----|------|
| SEASON | TEAM | GP-GS | MIN/AVG | FG-FGA | FG% | 3FG-3FGA | 3FG% | FT-FTA | FT% | OFF | DEF | TOT | AVG | PF-FO | Α | то | BLK | STL | PTS | AVG |
| 2022-23 | ВС | 33-10 | 577/17.5 | 74-134 | .552 | 7-14 | .500 | 46-59 | .780 | 49 | 80 | 129 | 3.9 | 86-2 | 30 | 30 | 24 | 17 | 201 | 6.1 |
| 2023-24 | ВС | 36-36 | 1077/29.9 | 149-259 | .575 | 22-60 | .367 | 48-66 | .727 | 95 | 131 | 226 | 6.3 | 112-5 | 45 | 36 | 29 | 20 | 368 | 10.2 |
| 2024-25 | VU | 22-22 | 535/24.3 | 103-165 | .624 | 18-45 | .400 | 29-43 | .674 | 74 | 99 | 173 | 7.9 | 56-2 | 19 | 18 | 27 | 14 | 253 | 11.5 |
| TOTAL F | OR VU | 22-22 | 535/24.3 | 103-165 | .624 | 18-45 | .400 | 29-43 | .674 | 74 | 99 | 173 | 7.9 | 56-2 | 19 | 18 | 27 | 14 | 253 | 11.5 |
| TOT | AL | 91-68 | 2189/24.1 | 326-558 | .584 | 47-119 | .395 | 123-168 | .732 | 218 | 310 | 528 | 5.8 | 254-9 | 94 | 84 | 80 | 51 | 822 | 9.0 |

Single Game Highs

| Siligle Gaille Highs | | |
|----------------------|-------|--|
| Statistic | Value | |
| Points | 30 | at Georgia Tech 01/06/24 |
| Rebounds | 19 | vs Southeast Mo. St. 11/10/24 |
| Assists | 5 | at UNLV 03/24/24 |
| Steals | 4 | vs Stonehill 12/13/22 |
| Blocks | 4 | vs Southeast Mo. St. 11/10/24 |
| FG Made | 12 | at Georgia Tech 01/06/24 |
| FG Attempts | 16 | vs Virginia Tech 12/21/22 |
| 3FG Made | 3 | at Georgia Tech 01/06/24, at Oklahoma 02/01/25, at UNLV 03/24/24 |
| 3FG Attempts | 5 | 4 times |
| FT Made | 10 | at Florida St. 02/18/23 |
| FT Attempts | 10 | at Florida St. 02/18/23 |

| | | | | Tota | ıl | 3-Point | ers | Free th | irows | | Rebo | unds | 5 | | | | | | | |
|-------------------|------------|----|--------|---------|-------|----------|-------|---------|-------|-----|------|------|------|----|----|----|-----|-----|-----|------|
| Opponent | Date | GS | MIN | FG-FGA | PCT | 3FG-3FGA | PCT | FT-FTA | PCT | OFF | DEF | тот | AVG | PF | Α | то | BLK | STL | PTS | AVG |
| UMES | 11/04/2024 | * | 22:30 | 10-10 | 1.000 | 0-0 | .000 | 4-5 | .800 | 6 | 7 | 13 | 13.0 | 2 | 0 | 0 | 2 | 0 | 24 | 24.0 |
| Southeast Mo. St. | 11/10/2024 | * | 26:15 | 4-9 | .444 | 0-0 | .000 | 6-9 | .667 | 11 | 8 | 19 | 16.0 | 1 | 2 | 1 | 4 | 0 | 14 | 19.0 |
| California | 11/13/2024 | * | 23:04 | 8-12 | .667 | 1-4 | .250 | 1-1 | 1.000 | 2 | 3 | 5 | 12.3 | 4 | 0 | 1 | 3 | 0 | 18 | 18.7 |
| Jackson St. | 11/16/2024 | * | 18:30 | 4-4 | 1.000 | 2-2 | 1.000 | 0-0 | .000 | 0 | 4 | 4 | 10.3 | 5 | 2 | 0 | 3 | 1 | 10 | 16.5 |
| vs Nevada | 11/21/2024 | * | 29:41 | 4-7 | .571 | 0-0 | .000 | 1-2 | .500 | 3 | 5 | 8 | 9.8 | 2 | 1 | 0 | 1 | 0 | 9 | 15.0 |
| vs Seton Hall | 11/22/2024 | * | 19:52 | 5-7 | .714 | 1-2 | .500 | 2-3 | .667 | 2 | 2 | 4 | 8.8 | 1 | 0 | 0 | 0 | 1 | 13 | 14.7 |
| vs Drake | 11/24/2024 | * | 17:33 | 2-4 | .500 | 0-1 | .000 | 0-0 | .000 | 2 | 0 | 2 | 7.9 | 3 | 1 | 1 | 1 | 1 | 4 | 13.1 |
| Tennessee Tech | 11/29/2024 | * | 25:24 | 1-4 | .250 | 0-2 | .000 | 1-2 | .500 | 5 | 9 | 14 | 8.6 | 1 | 2 | 0 | 0 | 2 | 3 | 11.9 |
| at Virginia Tech | 12/04/2024 | * | 22:17 | 3-3 | 1.000 | 0-0 | .000 | 0-1 | .000 | 1 | 3 | 4 | 8.1 | 1 | 2 | 1 | 1 | 1 | 6 | 11.2 |
| vs TCU | 12/08/2024 | * | 28:03 | 4-8 | .500 | 1-3 | .333 | 1-2 | .500 | 1 | 6 | 7 | 8.0 | 2 | 0 | 1 | 2 | 0 | 10 | 11.1 |
| The Citadel | 12/18/2024 | * | 23:18 | 9-13 | .692 | 1-2 | .500 | 0-1 | .000 | 5 | 3 | 8 | 8.0 | 1 | 1 | 0 | 0 | 0 | 19 | 11.8 |
| Austin Peay | 12/21/2024 | * | 18:51 | 4-7 | .571 | 1-3 | .333 | 2-4 | .500 | 3 | 6 | 9 | 8.1 | 2 | 1 | 3 | 2 | 1 | 11 | 11.8 |
| New Orleans | 12/30/2024 | * | 21:50 | 6-6 | 1.000 | 2-2 | 1.000 | 0-0 | .000 | 3 | 7 | 10 | 8.2 | 3 | 0 | 2 | 0 | 0 | 14 | 11.9 |
| at LSU | 01/04/2025 | * | 21:04 | 3-6 | .500 | 1-3 | .333 | 0-0 | .000 | 5 | 5 | 10 | 8.4 | 4 | 2 | 1 | 1 | 0 | 7 | 11.6 |
| Mississippi St. | 01/07/2025 | * | 24:09 | 2-5 | .400 | 0-2 | .000 | 2-2 | 1.000 | 3 | 3 | 6 | 8.2 | 1 | 1 | 1 | 3 | 1 | 6 | 11.2 |
| at Missouri | 01/11/2025 | * | 26:47 | 3-6 | .500 | 0-0 | .000 | 0-0 | .000 | 4 | 6 | 10 | 8.3 | 3 | 0 | 3 | 1 | 1 | 6 | 10.9 |
| South Carolina | 01/15/2025 | * | 29:40 | 5-7 | .714 | 0-1 | .000 | 1-1 | 1.000 | 3 | 4 | 7 | 8.2 | 3 | 0 | 0 | 1 | 1 | 11 | 10.9 |
| Tennessee | 01/18/2025 | * | 27:49 | 2-4 | .500 | 0-1 | .000 | 4-4 | 1.000 | 2 | 0 | 2 | 7.9 | 2 | 1 | 1 | 1 | 0 | 8 | 10.7 |
| at Alabama | 01/21/2025 | * | 28:59 | 4-11 | .364 | 2-5 | .400 | 0-0 | .000 | 5 | 9 | 14 | 8.2 | 4 | 1 | 2 | 0 | 1 | 10 | 10.7 |
| Kentucky | 01/25/2025 | * | 26:59 | 6-10 | .600 | 2-5 | .400 | 0-0 | .000 | 2 | 4 | 6 | 8.1 | 3 | 2 | 0 | 1 | 2 | 14 | 10.9 |
| at Oklahoma | 02/01/2025 | * | 24:54 | 8-13 | .615 | 3-5 | .600 | 3-4 | .750 | 2 | 1 | 3 | 7.9 | 3 | 0 | 0 | 0 | 0 | 22 | 11.4 |
| at Florida | 02/04/2025 | * | 27:37 | 6-9 | .667 | 1-2 | .500 | 1-2 | .500 | 4 | 4 | 8 | 7.9 | 5 | 0 | 0 | 0 | 1 | 14 | 11.5 |
| Totals | | 22 | 535:07 | 103-165 | .624 | 18-45 | .400 | 29-43 | .674 | 74 | 99 | 173 | 7.9 | 56 | 19 | 18 | 27 | 14 | 253 | 11.5 |

| Games Played | Minutes/ game | Points/ game | FG Pct | FG Pct 3FG Pct | | Rebounds/ game | Assists/ game | Turnovers/ game | Assist/Turnover ratio | Steals/ game | Blocks/ game |
|-----------------|------------------|-----------------|--------|-------------------|------|-------------------|------------------|--------------------|-----------------------|-----------------|-----------------|
| 22 | 24.3 | 11.5 | 62.4 | 40.0 | 67.4 | 7.9 | 0.9 | 0.8 | 1.1 | 0.6 | 1.2 |



Graduate
5'10" // 180
Falls Church, Va.
James Madison
WHOLE-man

| | | | | Field G | ioals | 3-Poir | nt | F-Th | rows | I | Rebo | und | 5 | | | | | | Sco | ring |
|---------|-------|-------|---------|---------|-------|----------|------|--------|-------|-----|------|-----|-----|-------|---|----|-----|-----|-----|------|
| SEASON | TEAM | GP-GS | MIN/AVG | FG-FGA | FG% | 3FG-3FGA | 3FG% | FT-FTA | FT% | OFF | DEF | тот | AVG | PF-FO | Α | то | BLK | STL | PTS | AVG |
| 2020-21 | JMU | 5-0 | 8/1.5 | 1-4 | .250 | 1-4 | .250 | 0-0 | .000 | 0 | 2 | 2 | 0.4 | 0-0 | 0 | 1 | 0 | 0 | 3 | 0.6 |
| 2021-22 | JMU | 6-0 | 13/2.2 | 2-3 | .667 | 0-1 | .000 | 0-0 | .000 | 1 | 2 | 3 | 0.5 | 0-0 | 1 | 0 | 0 | 0 | 4 | 0.7 |
| 2022-23 | JMU | 9-0 | 48/5.4 | 7-19 | .368 | 4-9 | .444 | 2-2 | 1.000 | 3 | 5 | 8 | 0.9 | 1-0 | 2 | 1 | 0 | 2 | 20 | 2.2 |
| 2023-24 | JMU | 12-0 | 30/2.5 | 2-9 | .222 | 1-7 | .143 | 2-2 | 1.000 | 0 | 7 | 7 | 0.6 | 3-0 | 0 | 0 | 0 | 1 | 7 | 0.6 |
| 2024-25 | VU | 6-0 | 9/1.6 | 0-2 | .000 | 0-2 | .000 | 0-0 | .000 | 0 | 3 | 3 | 0.5 | 2-0 | 0 | 0 | 0 | 0 | 0 | 0.0 |
| TOTAL F | OR VU | 6-0 | 9/1.6 | 0-2 | .000 | 0-2 | .000 | 0-0 | .000 | 0 | 3 | 3 | 0.5 | 2-0 | 0 | 0 | 0 | 0 | 0 | 0.0 |
| TOTA | AL | 38-0 | 108/2.9 | 12-37 | .324 | 6-23 | .261 | 4-4 | 1.000 | 4 | 19 | 23 | 0.6 | 6-0 | 3 | 2 | 0 | 3 | 34 | 0.9 |

Single Game Highs

| Statistic | Value | |
|--------------|-------|--|
| Points | 6 | vs Valley Forge 11/07/22 |
| Rebounds | 4 | vs Gallaudet 12/10/22 |
| Assists | 1 | vs East. Mennonite 12/02/21, vs Valley Forge 11/07/22, at Buffalo 11/12/22 |
| Steals | 1 | vs Gallaudet 12/10/22, vs LIU 12/18/22, vs South Alabama 01/11/24 |
| FG Made | 2 | vs Gallaudet 12/10/22, vs LIU 12/18/22, vs Valley Forge 11/07/22 |
| FG Attempts | 10 | vs Valley Forge 11/07/22 |
| 3FG Made | 2 | vs Valley Forge 11/07/22 |
| 3FG Attempts | 5 | vs Valley Forge 11/07/22 |
| FT Made | 2 | vs Coastal Ga. 11/25/22, vs Keystone 12/03/23 |
| FT Attempts | 2 | vs Coastal Ga. 11/25/22, vs Keystone 12/03/23 |



GRAHAM CALTON

Senior
6'5" // 210
Charlotte, N.C.
Charlotte Latin School
CALL-tin

| | | | | Field G | ioals | 3-Poir | nt | F-Thr | ows | I | Rebo | und | 5 | | | | | | Sco | ring |
|---------|------|-------|---------|---------|-------|----------|------|--------|------|-----|------|-----|-----|-------|---|----|-----|-----|-----|------|
| SEASON | TEAM | GP-GS | MIN/AVG | FG-FGA | FG% | 3FG-3FGA | 3FG% | FT-FTA | FT% | OFF | DEF | тот | AVG | PF-FO | Α | то | BLK | STL | PTS | AVG |
| 2021-22 | VU | 4-0 | 12/3.0 | 1-3 | .333 | 1-3 | .333 | 0-0 | .000 | 0 | 1 | 1 | 0.3 | 1-0 | 0 | 0 | 0 | 1 | 3 | 0.8 |
| 2022-23 | VU | 6-0 | 30/5.0 | 0-4 | .000 | 0-3 | .000 | 0-0 | .000 | 1 | 0 | 1 | 0.2 | 4-0 | 2 | 0 | 0 | 1 | 0 | 0.0 |
| 2023-24 | VU | 7-0 | 31/4.4 | 1-8 | .125 | 1-7 | .143 | 2-9 | .222 | 5 | 0 | 5 | 0.7 | 7-0 | 0 | 1 | 0 | 2 | 5 | 0.7 |
| 2024-25 | VU | 8-0 | 15/1.9 | 1-3 | .333 | 0-2 | .000 | 0-0 | .000 | 0 | 1 | 1 | 0.1 | 1-0 | 0 | 0 | 0 | 0 | 2 | 0.3 |
| TOTA | \L | 25-0 | 88/3.5 | 3-18 | .167 | 2-15 | .133 | 2-9 | .222 | 6 | 2 | 8 | 0.3 | 13-0 | 2 | 1 | 0 | 4 | 10 | 0.4 |

Single Game Highs

| Statistic | Value | |
|--------------|-------|--|
| Points | 4 | at Tennessee 02/17/24 |
| Rebounds | 2 | vs Dartmouth 12/30/23 |
| Assists | 1 | vs Morehead St. 11/18/22, vs Southeastern La. 12/30/22 |
| Steals | 1 | 4 times |
| FG Made | 1 | vs Georgia 03/09/22, at Tennessee 02/17/24, vs UMES 11/04/24 |
| FG Attempts | 2 | 4 times |
| 3FG Made | 1 | vs Georgia 03/09/22, at Tennessee 02/17/24 |
| 3FG Attempts | 2 | vs Southeastern La. 12/30/22, at Mississippi St. 01/20/24 |
| FT Made | 1 | at Mississippi St. 01/20/24, at Tennessee 02/17/24 |
| FT Attempts | 5 | at Tennessee 02/17/24 |



MILES KEEFFE

25 Junior
6'5" // 200

6'5" // 200 Novato, Calif. So. California Academy KEEF

| | | | | Field G | ioals | 3-Poi | nt | F-Thr | ows | I | Rebo | und | s | | | | | | Sco | ring |
|---------|------|-------|---------|---------|-------|----------|-------|--------|-------|-----|------|-----|-----|-------|---|----|-----|-----|-----|------|
| SEASON | TEAM | GP-GS | MIN/AVG | FG-FGA | FG% | 3FG-3FGA | 3FG% | FT-FTA | FT% | OFF | DEF | тот | AVG | PF-FO | Α | то | BLK | STL | PTS | AVG |
| 2022-23 | VU | 6-1 | 26/4.3 | 1-4 | .250 | 0-3 | .000 | 2-2 | 1.000 | 1 | 2 | 3 | 0.5 | 1-0 | 0 | 0 | 0 | 0 | 4 | 0.7 |
| 2023-24 | VU | 2-0 | 7/3.4 | 0-3 | .000 | 0-1 | .000 | 0-0 | .000 | 0 | 0 | 0 | 0.0 | 0-0 | 0 | 0 | 0 | 0 | 0 | 0.0 |
| 2024-25 | VU | 8-0 | 16/2.0 | 1-2 | .500 | 1-1 | 1.000 | 5-6 | .833 | 1 | 3 | 4 | 0.5 | 1-0 | 2 | 1 | 0 | 0 | 8 | 1.0 |
| TOTA | ΑL | 16-1 | 49/3.1 | 2-9 | .222 | 1-5 | .200 | 7-8 | .875 | 2 | 5 | 7 | 0.4 | 2-0 | 2 | 1 | 0 | 0 | 12 | 0.8 |

Single Game Highs

| Jingie Game mgns | | |
|------------------|-------|---|
| Statistic | Value | |
| Points | 7 | vs The Citadel 12/18/24 |
| Rebounds | 2 | vs The Citadel 12/18/24 |
| Assists | 1 | vs UMES 11/04/24, vs New Orleans 12/30/24 |
| FG Made | 1 | vs Southeastern La. 12/30/22, vs The Citadel 12/18/24 |
| FG Attempts | 2 | vs Southeastern La. 12/30/22, at Tennessee 02/17/24 |
| 3FG Made | 1 | vs The Citadel 12/18/24 |
| 3FG Attempts | 1 | 5 times |
| FT Made | 4 | vs The Citadel 12/18/24 |
| FT Attempts | 4 | vs The Citadel 12/18/24 |



15 | Sophomore 6'4" // 210 | Dallas, Texas | Highland Park HS

| | | | Field G | ioals | 3-Poi | nt | F-Thr | ows | R | ebo | unds | 5 | | | | | | Scoring |
|-------------|---------|---------|---------|-------|----------|------|--------|------|-------|-----|------|-----|-------|---|----|-----|-----|---------|
| SEASON TEAM | 1 GP-GS | MIN/AVG | FG-FGA | FG% | 3FG-3FGA | 3FG% | FT-FTA | FT% | OFF I | DEF | тот | AVG | PF-FO | Α | то | BLK | STL | PTS AVG |
| 2024-25 VU | 8-0 | 17/2.2 | 0-4 | .000 | 0-2 | .000 | 0-0 | .000 | 0 | 3 | 3 | 0.4 | 1-0 | 3 | 2 | 0 | 1 | 0.0 |
| TOTAL | 8-0 | 17/2.2 | 0-4 | .000 | 0-2 | .000 | 0-0 | .000 | 0 | 3 | 3 | 0.4 | 1-0 | 3 | 2 | 0 | 1 | 0.0 |

Single Game Highs

| Statistic | Value | |
|--------------|-------|--|
| Rebounds | 1 | vs The Citadel 12/18/24, vs New Orleans 12/30/24, vs Seton Hall 11/22/24 |
| Assists | 1 | vs UMES 11/04/24, vs Tennessee Tech 11/29/24, vs The Citadel 12/18/24 |
| Steals | 1 | vs UMES 11/04/24 |
| FG Attempts | 1 | 4 times |
| 3FG Attempts | 1 | vs Tennessee Tech 11/29/24, vs The Citadel 12/18/24 |



Freshman
6'2" // 190
Atlanta, Ga.
Riverwood Intl. Charter
KARE-iss buh-LAWL

VANDY GAME-BY-GAME

| | | | | Total | | 3-Point | orc | Free thi | rowe | | Pehr | unds | | | | | | | | |
|-------------------|---|--------|---|----------|------|----------|------|----------|------|-----|------|------|------|-----|-----|-----|-----|-----|------|-------|
| Onnonont | Date | Score | | FG-FGA | | 3FG-3FGA | PCT | FT-FTA | | OFF | | TOT | AVG | PF | ۸ | то | BLK | CTI | PTS | AVG |
| Opponent | | | | | | | | | | | | | | | Α | | - | | | |
| UMES | 11/04/2024 | | | 36-72 | .500 | 8-34 | .235 | 22-33 | .667 | 17 | 31 | 48 | 48.0 | 15 | 19 | 1 | 4 | 11 | 102 | 102.0 |
| Southeast Mo. St. | 11/10/2024 | 85-76 | W | 25-65 | .385 | 3-25 | .120 | 32-41 | .780 | 20 | 33 | 53 | 50.5 | 18 | 10 | 9 | 6 | 7 | 85 | 93.5 |
| California | 11/13/2024 | 85-69 | W | 35-68 | .515 | 7-25 | .280 | 8-15 | .533 | 8 | 26 | 34 | 45.0 | 17 | 19 | 8 | 4 | 18 | 85 | 90.7 |
| Jackson St. | 11/16/2024 | 94-81 | W | 33-63 | .524 | 16-38 | .421 | 12-17 | .706 | 7 | 25 | 32 | 41.8 | 19 | 23 | 9 | 11 | 7 | 94 | 91.5 |
| vs Nevada | 11/21/2024 | 73-71 | W | 28-59 | .475 | 6-15 | .400 | 11-18 | .611 | 11 | 19 | 30 | 39.4 | 16 | 13 | 13 | 3 | 10 | 73 | 87.8 |
| vs Seton Hall | 11/22/2024 | 76-60 | W | 28-54 | .519 | 10-27 | .370 | 10-12 | .833 | 6 | 26 | 32 | 38.2 | 14 | 15 | 11 | 2 | 9 | 76 | 85.8 |
| vs Drake | 11/24/2024 | 70-81 | L | 24-54 | .444 | 4-21 | .190 | 18-24 | .750 | 9 | 11 | 20 | 35.6 | 16 | 8 | 15 | 3 | 10 | 70 | 83.6 |
| Tennessee Tech | 11/29/2024 | 87-56 | W | 33-71 | .465 | 11-31 | .355 | 10-12 | .833 | 15 | 33 | 48 | 37.1 | 11 | 16 | 9 | 4 | 8 | 87 | 84.0 |
| at Virginia Tech | 12/04/2024 | 80-64 | W | 29-55 | .527 | 9-27 | .333 | 13-18 | .722 | 5 | 22 | 27 | 36.0 | 11 | 14 | 8 | 6 | 10 | 80 | 83.6 |
| vs TCU | 12/08/2024 | 83-74 | W | 25-59 | .424 | 6-22 | .273 | 27-33 | .818 | 13 | 24 | 37 | 36.1 | 20 | 12 | 12 | 2 | 12 | 83 | 83.5 |
| The Citadel | 12/18/2024 | 105-53 | W | 38-68 | .559 | 12-23 | .522 | 17-21 | .810 | 15 | 23 | 38 | 36.3 | 16 | 19 | 3 | 2 | 15 | 105 | 85.5 |
| Austin Peay | 12/21/2024 | 85-55 | W | 29-48 | .604 | 8-18 | .444 | 19-27 | .704 | 6 | 34 | 40 | 36.6 | 14 | 18 | 17 | 7 | 8 | 85 | 85.4 |
| New Orleans | 12/30/2024 | 100-56 | W | 36-76 | .474 | 14-34 | .412 | 14-15 | .933 | 14 | 29 | 43 | 37.1 | 18 | 22 | 9 | 5 | 15 | 100 | 86.5 |
| at LSU | 01/04/2025 | 80-72 | W | 28-64 | .438 | 8-26 | .308 | 16-24 | .667 | 17 | 20 | 37 | 37.1 | 21 | 11 | 9 | 3 | 10 | 80 | 86.1 |
| Mississippi St. | 01/07/2025 | 64-76 | L | 22-62 | .355 | 5-26 | .192 | 15-20 | .750 | 16 | 22 | 38 | 37.1 | 17 | 11 | 13 | 7 | 7 | 64 | 84.6 |
| at Missouri | 01/11/2025 | 66-75 | L | 21-52 | .404 | 8-18 | .444 | 16-20 | .800 | 9 | 20 | 29 | 36.6 | 21 | 11 | 14 | 2 | 7 | 66 | 83.4 |
| South Carolina | 01/15/2025 | 66-63 | W | 23-56 | .411 | 4-21 | .190 | 16-21 | .762 | 8 | 17 | 25 | 35.9 | 18 | 12 | 12 | 5 | 15 | 66 | 82.4 |
| Tennessee | 01/18/2025 | 76-75 | W | 26-56 | .464 | 8-21 | .381 | 16-19 | .842 | 12 | 17 | 29 | 35.6 | 16 | 12 | 11 | 5 | 4 | 76 | 82.1 |
| at Alabama | 01/21/2025 | 87-103 | L | 31-80 | .388 | 11-26 | .423 | 14-18 | .778 | 17 | 22 | 39 | 35.7 | 24 | 14 | 10 | 3 | 5 | 87 | 82.3 |
| Kentucky | 01/25/2025 | 74-69 | W | 29-66 | .439 | 12-33 | .364 | 4-11 | .364 | 9 | 21 | 30 | 35.5 | 9 | 21 | 5 | 3 | 10 | 74 | 81.9 |
| at Oklahoma | 02/01/2025 | 67-97 | L | 24-62 | .387 | 7-26 | .269 | 12-14 | .857 | 9 | 15 | 24 | 34.9 | 20 | 11 | 15 | 3 | 9 | 67 | 81.2 |
| at Florida | 02/04/2025 | 75-86 | L | 31-61 | .508 | 6-19 | .316 | 7-12 | .583 | 9 | 20 | 29 | 34.6 | 20 | 11 | 11 | 2 | 5 | 75 | 80.9 |
| Total | , | 1780 | | 634-1371 | .462 | 183-556 | .329 | 329-445 | .739 | 252 | | | 34.6 | 371 | | 224 | | | 1780 | 80.9 |
| Opponents | | 1575 | | 553-1218 | .454 | 164-442 | .371 | 305-438 | .696 | | 546 | 761 | 34.6 | 373 | 271 | 344 | 84 | 126 | 1575 | 71.6 |

Vanderbilt Averages

| | | , | | | | | | | | |
|----------------|-----------------|--------|------------|--------|-------------------|------------------|--------------------|-----------------------|-----------------|-----------------|
| mes ved | Points/ game | FG Pct | 3FG Pct | FT Pct | Rebounds/ game | Assists/ game | Turnovers/ game | Assist/Turnover ratio | Steals/ game | Blocks/ game |
| ,, | 94 | | | | 940 | 9 | 9 | | 9 | 94 |
| 22 | 80.9 | 46.2 | 32.9 | 73.9 | 34.6 | 14.6 | 10.2 | 1.4 | 9.6 | 4.2 |

OPPONENT GAME-BY-GAME

| | | | | Total | | 3-Point | ers | Free the | ows | | Rebo | ounds | | | | | | | | |
|-------------------|------------|--------|---|----------|------|----------|------|----------|------|-----|------|-------|------|-----|-----|-----|-----|-----|------|------|
| Opponent | Date | Score | | FG-FGA | PCT | 3FG-3FGA | PCT | FT-FTA | PCT | OFF | DEF | тот | AVG | PF | Α | то | BLK | STL | PTS | AVG |
| UMES | 11/04/2024 | 102-63 | W | 23-52 | .442 | 7-21 | .333 | 10-19 | .526 | 4 | 26 | 30 | 30.0 | 19 | 7 | 15 | 0 | 1 | 63 | 63.0 |
| Southeast Mo. St. | 11/10/2024 | 85-76 | W | 28-63 | .444 | 12-25 | .480 | 8-13 | .615 | 4 | 28 | 32 | 31.0 | 31 | 18 | 8 | 3 | 3 | 76 | 69.5 |
| California | 11/13/2024 | 85-69 | W | 24-55 | .436 | 5-14 | .357 | 16-21 | .762 | 8 | 30 | 38 | 33.3 | 12 | 6 | 20 | 3 | 3 | 69 | 69.3 |
| Jackson St. | 11/16/2024 | 94-81 | W | 25-63 | .397 | 7-19 | .368 | 24-30 | .800 | 18 | 25 | 43 | 35.8 | 17 | 8 | 14 | 0 | 4 | 81 | 72.3 |
| vs Nevada | 11/21/2024 | 73-71 | W | 29-54 | .537 | 6-15 | .400 | 7-10 | .700 | 8 | 25 | 33 | 35.2 | 15 | 13 | 16 | 8 | 9 | 71 | 72.0 |
| vs Seton Hall | 11/22/2024 | 76-60 | W | 23-63 | .365 | 7-21 | .333 | 7-11 | .636 | 16 | 21 | 37 | 35.5 | 14 | 11 | 16 | 3 | 8 | 60 | 70.0 |
| vs Drake | 11/24/2024 | 70-81 | L | 29-54 | .537 | 5-15 | .333 | 18-20 | .900 | 13 | 24 | 37 | 35.7 | 15 | 17 | 20 | 5 | 11 | 81 | 71.6 |
| Tennessee Tech | 11/29/2024 | 87-56 | W | 20-64 | .313 | 8-23 | .348 | 8-10 | .800 | 12 | 23 | 35 | 35.6 | 12 | 11 | 15 | 5 | 5 | 56 | 69.6 |
| at Virginia Tech | 12/04/2024 | 80-64 | W | 23-60 | .383 | 8-29 | .276 | 10-13 | .769 | 14 | 23 | 37 | 35.8 | 16 | 11 | 15 | 1 | 7 | 64 | 69.0 |
| vs TCU | 12/08/2024 | 83-74 | W | 25-51 | .490 | 10-17 | .588 | 14-26 | .538 | 7 | 22 | 29 | 35.1 | 24 | 19 | 18 | 6 | 7 | 74 | 69.5 |
| The Citadel | 12/18/2024 | 105-53 | W | 19-46 | .413 | 7-26 | .269 | 8-17 | .471 | 9 | 18 | 27 | 34.4 | 16 | 9 | 20 | 5 | 1 | 53 | 68.0 |
| Austin Peay | 12/21/2024 | 85-55 | W | 19-60 | .317 | 2-19 | .105 | 15-22 | .682 | 11 | 18 | 29 | 33.9 | 23 | 9 | 14 | 1 | 9 | 55 | 66.9 |
| New Orleans | 12/30/2024 | 100-56 | W | 19-55 | .345 | 4-17 | .235 | 14-23 | .609 | 10 | 25 | 35 | 34.0 | 13 | 12 | 22 | 4 | 7 | 56 | 66.1 |
| at LSU | 01/04/2025 | 80-72 | W | 24-48 | .500 | 5-18 | .278 | 19-23 | .826 | 5 | 22 | 27 | 33.5 | 19 | 5 | 15 | 3 | 6 | 72 | 66.5 |
| Mississippi St. | 01/07/2025 | 64-76 | L | 27-57 | .474 | 6-16 | .375 | 16-19 | .842 | 10 | 26 | 36 | 33.7 | 16 | 12 | 11 | 6 | 7 | 76 | 67.1 |
| at Missouri | 01/11/2025 | 66-75 | L | 24-49 | .490 | 10-24 | .417 | 17-25 | .680 | 9 | 24 | 33 | 33.6 | 16 | 15 | 14 | 3 | 6 | 75 | 67.6 |
| South Carolina | 01/15/2025 | 66-63 | W | 19-45 | .422 | 7-16 | .438 | 18-23 | .783 | 10 | 27 | 37 | 33.8 | 18 | 10 | 25 | 2 | 7 | 63 | 67.4 |
| Tennessee | 01/18/2025 | 76-75 | W | 24-50 | .480 | 10-21 | .476 | 17-21 | .810 | 8 | 17 | 25 | 33.3 | 16 | 16 | 11 | 6 | 4 | 75 | 67.8 |
| at Alabama | 01/21/2025 | 87-103 | L | 36-64 | .563 | 8-22 | .364 | 23-34 | .676 | 9 | 35 | 44 | 33.9 | 20 | 13 | 11 | 9 | 6 | 103 | 69.6 |
| Kentucky | 01/25/2025 | 74-69 | W | 26-54 | .481 | 9-23 | .391 | 8-13 | .615 | 10 | 33 | 43 | 34.4 | 10 | 11 | 17 | 4 | 4 | 69 | 69.6 |
| at Oklahoma | 02/01/2025 | 67-97 | L | 36-57 | .632 | 11-20 | .550 | 14-22 | .636 | 10 | 29 | 39 | 34.6 | 17 | 18 | 17 | 3 | 9 | 97 | 70.9 |
| at Florida | 02/04/2025 | 75-86 | L | 31-54 | .574 | 10-21 | .476 | 14-23 | .609 | 10 | 25 | 35 | 34.6 | 14 | 20 | 10 | 4 | 2 | 86 | 71.6 |
| Total | | 1575 | | 553-1218 | .454 | 164-442 | .371 | 305-438 | .696 | 215 | 546 | 761 | 34.6 | 373 | 271 | 344 | 84 | 126 | 1575 | 71.6 |
| Vanderbilt | | 1780 | | 634-1371 | .462 | 183-556 | .329 | 329-445 | .739 | 252 | 510 | 762 | 34.6 | 371 | 322 | 224 | 92 | 212 | 1780 | 80.9 |

Opponents Averages

| Games Played | Points/ game | FG Pct | 3FG Pct | FT Pct | Rebounds/ game | Assists/ game | Turnovers/ game | Assist/Turnover ratio | Steals/ game | Blocks/ game |
|-----------------|-----------------|--------|------------|--------|-------------------|------------------|--------------------|-----------------------|-----------------|-----------------|
| 22 | 71.6 | 45.4 | 37.1 | 69.6 | 34.6 | 12.3 | 15.6 | 0.8 | 5.7 | 3.8 |

OVERALL STATS



2024-25 Vanderbilt Men's Basketball Combined Team Statistics All games

Page 1/1 **as of Feb 06, 2025**

Game Records

| Record | Overall | Home | Away | Neutral |
|----------------|---------|------|------|---------|
| ALL GAMES | 16-6 | 11-1 | 2-4 | 3-1 |
| CONFERENCE | 4-5 | 3-1 | 1-4 | 0-0 |
| NON-CONFERENCE | 12-1 | 8-0 | 1-0 | 3-1 |

| Score by Periods | | | | |
|------------------|-----|-----|----|------|
| Team | 1st | 2nd | ОТ | тот |
| Vanderbilt | 874 | 906 | 0 | 1780 |
| Opponents | 720 | 855 | 0 | 1575 |

Team Roy Score

| ı ea | m Box Score | | | | | | | | | | | | | | | | | | | | | |
|------|------------------------|-------|--------|------|----------|------|----------|-------|---------|------|-----|------|-------|------|-----|----|-----|-----|-----|-----|------|------|
| No | Player | | | | Total | l | 3-Poi | nt | F-Thre | w | | Rebo | ounds | | | | | | | | | |
| NO. | riayei | GP-GS | MIN | AVG | FG-FGA | FG% | 3FG-3FGA | 3FG% | FT-FTA | FT% | OFF | DEF | TOT | AVG | PF | DQ | Α | то | BLK | STL | PTS | AVG |
| 1 | EDWARDS, Jason | 22-13 | 533:40 | 24.3 | 120-265 | .453 | 43-115 | .374 | 104-123 | .846 | 4 | 42 | 46 | 2.1 | 34 | 0 | 33 | 37 | 0 | 19 | 387 | 17.6 |
| 99 | MCGLOCKTON, Devin | 22-22 | 535:07 | 24.3 | 103-165 | .624 | 18-45 | .400 | 29-43 | .674 | 74 | 99 | 173 | 7.9 | 56 | 2 | 19 | 18 | 27 | 14 | 253 | 11.5 |
| 11 | HOGGARD, A.J. | 21-20 | 536:31 | 25.5 | 78-199 | .392 | 22-68 | .324 | 42-63 | .667 | 8 | 47 | 55 | 2.6 | 42 | 0 | 96 | 47 | 5 | 29 | 220 | 10.5 |
| 5 | NICKEL, Tyler | 22-22 | 509:35 | 23.2 | 71-172 | .413 | 49-130 | .377 | 28-33 | .848 | 14 | 38 | 52 | 2.4 | 24 | 0 | 22 | 12 | 11 | 11 | 219 | 10.0 |
| 2 | COLLINS, MJ | 22-1 | 477:08 | 21.7 | 62-146 | .425 | 20-68 | .294 | 26-36 | .722 | 18 | 35 | 53 | 2.4 | 18 | 0 | 12 | 21 | 0 | 15 | 170 | 7.7 |
| 22 | CAREY, Jaylen | 22-1 | 423:32 | 19.3 | 65-139 | .468 | 7-29 | .241 | 30-54 | .556 | 37 | 82 | 119 | 5.4 | 50 | 1 | 18 | 31 | 15 | 13 | 167 | 7.6 |
| 3 | TANNER, Tyler | 22-0 | 448:22 | 20.4 | 53-112 | .473 | 13-47 | .277 | 15-21 | .714 | 13 | 36 | 49 | 2.2 | 38 | 0 | 44 | 4 | 4 | 46 | 134 | 6.1 |
| 30 | MANON, Chris | 22-15 | 363:48 | 16.5 | 37-74 | .500 | 4-23 | .174 | 25-32 | .781 | 28 | 38 | 66 | 3.0 | 52 | 2 | 28 | 13 | 22 | 35 | 103 | 4.7 |
| 4 | HUFFMAN, Grant | 21-16 | 417:01 | 19.9 | 33-69 | .478 | 5-18 | .278 | 16-22 | .727 | 7 | 40 | 47 | 2.2 | 42 | 1 | 44 | 21 | 5 | 27 | 87 | 4.1 |
| 24 | ROBERTS, JaQualon "JQ" | 12-0 | 60:23 | 5.0 | 5-8 | .625 | 0-1 | .000 | 8-10 | .800 | 4 | 5 | 9 | 0.8 | 9 | 0 | 1 | 2 | 3 | 2 | 18 | 1.5 |
| 10 | WILLIAMS, Jordan | 10-0 | 37:06 | 3.7 | 5-11 | .455 | 1-5 | .200 | 1-2 | .500 | 1 | 5 | 6 | 0.6 | 1 | 0 | 0 | 3 | 0 | 0 | 12 | 1.2 |
| 25 | KEEFFE, Miles | 8-0 | 16:14 | 2.0 | 1-2 | .500 | 1-1 | 1.000 | 5-6 | .833 | 1 | 3 | 4 | 0.5 | 1 | 0 | 2 | 1 | 0 | 0 | 8 | 1.0 |
| 7 | CALTON, Graham | 8-0 | 14:59 | 1.9 | 1-3 | .333 | 0-2 | .000 | 0-0 | .000 | 0 | 1 | 1 | 0.1 | 1 | 0 | 0 | 0 | 0 | 0 | 2 | 0.3 |
| 21 | SMITH, Hollman | 6-0 | 09:22 | 1.6 | 0-2 | .000 | 0-2 | .000 | 0-0 | .000 | 0 | 3 | 3 | 0.5 | 2 | 0 | 0 | 0 | 0 | 0 | 0 | 0.0 |
| 15 | MESSER, Coleson | 8-0 | 17:12 | 2.2 | 0-4 | .000 | 0-2 | .000 | 0-0 | .000 | 0 | 3 | 3 | 0.4 | 1 | 0 | 3 | 2 | 0 | 1 | 0 | 0.0 |
| Tea | am | | | | | | | | | | 43 | 33 | 76 | | | | | 12 | | | | |
| To | tal | 22 | 4400 | | 634-1371 | .462 | 183-556 | .329 | 329-445 | .739 | 252 | 510 | 762 | 34.6 | 371 | 6 | 322 | 224 | 92 | 212 | 1780 | 80.9 |
| Op | ponents | 22 | 4400 | | 553-1218 | .454 | 164-442 | .371 | 305-438 | .696 | 215 | 546 | 761 | 34.6 | 373 | 9 | 271 | 344 | 84 | 126 | 1575 | 71.6 |

Team Statistics

| | VU | OPI |
|------------------------|----------|----------|
| Scoring | 1780 | 1575 |
| Points per game | 80.9 | 71.6 |
| Scoring margin | +9.3 | - |
| Field goals-att | 634-1371 | 553-1218 |
| Field goal pct | .462 | .454 |
| 3 point fg-att | 183-556 | 164-442 |
| 3-point FG pct | .329 | .371 |
| 3-pt FG made per game | 8.3 | 7.5 |
| Free throws-att | 329-445 | 305-438 |
| Free throw pct | .739 | .696 |
| F-Throws made per game | 15.0 | 13.9 |
| Rebounds | 762 | 761 |
| Rebounds per game | 34.6 | 34.6 |
| Rebounding margin | +0.0 | - |
| Assists | 322 | 271 |
| Assists per game | 14.6 | 12.3 |
| Turnovers | 224 | 344 |
| Turnovers per game | 10.2 | 15.6 |
| Turnover margin | +5.5 | - |
| Assist/turnover ratio | 1.4 | 0.8 |
| Steals | 212 | 126 |
| Steals per game | 9.6 | 5.7 |
| Blocks | 92 | 84 |
| Blocks per game | 4.2 | 3.8 |
| Winning streak | 0 | - |
| Home win streak | 3 | - |
| Attendance | 92585 | 60068 |
| Home games-Avg/Game | 12-7715 | 6-10011 |
| Neutral site-Avg/Game | - | 4-4969 |

Team Results

| Date | Opponent | · | Score | Att. |
|------------|-------------------|---|--------|-------|
| 11/04/2024 | UMES | W | 102-63 | 5011 |
| 11/10/2024 | Southeast Mo. St. | W | 85-76 | 5700 |
| 11/13/2024 | California | w | 85-69 | 5945 |
| 11/16/2024 | Jackson St. | W | 94-81 | 5249 |
| 11/21/2024 | vs Nevada | W | 73-71 | 2291 |
| 11/22/2024 | vs Seton Hall | W | 76-60 | 2823 |
| 11/24/2024 | vs Drake | L | 70-81 | 2119 |
| 11/29/2024 | Tennessee Tech | W | 87-56 | 6068 |
| 12/04/2024 | at Virginia Tech | W | 80-64 | 4973 |
| 12/08/2024 | vs TCU | W | 83-74 | 12642 |
| 12/18/2024 | The Citadel | w | 105-53 | 6317 |
| 12/21/2024 | Austin Peay | W | 85-55 | 7230 |
| 12/30/2024 | New Orleans | w | 100-56 | 7302 |
| 01/04/2025 | at LSU | W | 80-72 | 8479 |
| 01/07/2025 | Mississippi St. | L | 64-76 | 8688 |
| 01/11/2025 | at Missouri | L | 66-75 | 15061 |
| 01/15/2025 | South Carolina | w | 66-63 | 6443 |
| 01/18/2025 | Tennessee | W | 76-75 | 14316 |
| 01/21/2025 | at Alabama | L | 87-103 | 13474 |
| 01/25/2025 | Kentucky | W | 74-69 | 14316 |
| 02/01/2025 | at Oklahoma | L | 67-97 | 8336 |
| 02/04/2025 | at Florida | L | 75-86 | 9745 |

SEC STATS



2024-25 Vanderbilt Men's Basketball Combined Team Statistics In Conference games

Page 1/1 **as of Feb 06, 2025**

Game Records

| Record | Overall | Home | Away | Neutral |
|----------------|---------|------|------|---------|
| ALL GAMES | 4-5 | 3-1 | 1-4 | 0-0 |
| CONFERENCE | 4-5 | 3-1 | 1-4 | 0-0 |
| NON-CONFERENCE | 0-0 | 0-0 | 0-0 | 0-0 |

| 1 | Score by Periods | | | | |
|---|------------------|-----|-----|----|-----|
| ł | Team | 1st | 2nd | ОТ | тот |
| l | Vanderbilt | 316 | 339 | 0 | 655 |
| ı | Opponents | 314 | 402 | 0 | 716 |

Team Box Score

| ICa | m box Score | | | | | | | | | | | | | | | | | | | | | |
|-----|------------------------|-------|--------|------|---------|------|----------|------|---------|------|-----|------|------|------|-----|----|-----|-----|-----|-----|-----|------|
| NI- | Diaman | | | | Tota | I | 3-Poii | nt | F-Thre | ow | | Rebo | unds | ; | | | | | | | | |
| NO. | Player | GP-GS | MIN | AVG | FG-FGA | FG% | 3FG-3FGA | 3FG% | FT-FTA | FT% | OFF | DEF | TOT | AVG | PF | DQ | Α | то | BLK | STL | PTS | AVG |
| 1 | EDWARDS, Jason | 9-6 | 226:24 | 25.2 | 45-110 | .409 | 14-41 | .341 | 39-47 | .830 | 1 | 12 | 13 | 1.4 | 17 | 0 | 10 | 15 | 0 | 3 | 143 | 15.9 |
| 11 | HOGGARD, A.J. | 9-9 | 247:03 | 27.4 | 36-99 | .364 | 10-32 | .313 | 18-24 | .750 | 3 | 19 | 22 | 2.4 | 17 | 0 | 44 | 22 | 2 | 11 | 100 | 11.1 |
| 99 | MCGLOCKTON, Devin | 9-9 | 237:58 | 26.4 | 39-71 | .549 | 9-24 | .375 | 11-13 | .846 | 30 | 36 | 66 | 7.3 | 28 | 1 | 7 | 8 | 8 | 7 | 98 | 10.9 |
| 5 | NICKEL, Tyler | 9-9 | 216:19 | 24.0 | 26-66 | .394 | 19-49 | .388 | 9-10 | .900 | 4 | 17 | 21 | 2.3 | 13 | 0 | 10 | 6 | 5 | 3 | 80 | 8.9 |
| 22 | CAREY, Jaylen | 9-0 | 179:17 | 19.9 | 32-64 | .500 | 5-14 | .357 | 8-17 | .471 | 19 | 25 | 44 | 4.9 | 19 | 1 | 8 | 15 | 7 | 8 | 77 | 8.6 |
| 2 | COLLINS, MJ | 9-0 | 208:25 | 23.2 | 25-59 | .424 | 6-26 | .231 | 14-20 | .700 | 10 | 21 | 31 | 3.4 | 5 | 0 | 2 | 7 | 0 | 7 | 70 | 7.8 |
| 30 | MANON, Chris | 9-9 | 162:57 | 18.1 | 11-31 | .355 | 2-11 | .182 | 9-13 | .692 | 11 | 11 | 22 | 2.4 | 30 | 2 | 12 | 4 | 9 | 13 | 33 | 3.7 |
| 3 | TANNER, Tyler | 9-0 | 178:01 | 19.8 | 14-42 | .333 | 2-14 | .143 | 3-7 | .429 | 4 | 11 | 15 | 1.7 | 17 | 0 | 15 | 4 | 2 | 14 | 33 | 3.7 |
| 4 | HUFFMAN, Grant | 8-3 | 128:14 | 16.0 | 7-16 | .438 | 2-5 | .400 | 5-8 | .625 | 1 | 10 | 11 | 1.4 | 17 | 1 | 6 | 8 | 0 | 6 | 21 | 2.6 |
| 10 | WILLIAMS, Jordan | 1-0 | 03:20 | 3.3 | 0-1 | .000 | 0-0 | .000 | 0-0 | .000 | 0 | 0 | 0 | 0.0 | 0 | 0 | 0 | 0 | 0 | 0 | 0 | 0.0 |
| 24 | ROBERTS, JaQualon "JQ" | 2-0 | 12:02 | 6.0 | 0-0 | .000 | 0-0 | .000 | 0-0 | .000 | 0 | 0 | 0 | 0.0 | 3 | 0 | 0 | 1 | 0 | 0 | 0 | 0.0 |
| Tea | ım | | | | | | | | | | 23 | 12 | 35 | | | | | 10 | | | | |
| Tot | :al | 9 | 1800 | | 235-559 | .420 | 69-216 | .319 | 116-159 | .730 | 106 | 174 | 280 | 31.1 | 166 | 5 | 114 | 100 | 33 | 72 | 655 | 72.8 |
| Ор | ponents | 9 | 1800 | | 247-478 | .517 | 76-181 | .420 | 146-203 | .719 | 81 | 238 | 319 | 35.4 | 146 | 4 | 120 | 131 | 40 | 51 | 716 | 79.6 |

Team Statistics

| | VU | OP |
|------------------------|---------|---------|
| Scoring | 655 | 716 |
| Points per game | 72.8 | 79.6 |
| Scoring margin | -6.8 | |
| Field goals-att | 235-559 | 247-478 |
| Field goal pct | .420 | .517 |
| 3 point fg-att | 69-216 | 76-181 |
| 3-point FG pct | .319 | .420 |
| 3-pt FG made per game | 7.7 | 8.4 |
| Free throws-att | 116-159 | 146-203 |
| Free throw pct | .730 | .719 |
| F-Throws made per game | 12.9 | 16.2 |
| Rebounds | 280 | 319 |
| Rebounds per game | 31.1 | 35.4 |
| Rebounding margin | -4.3 | |
| Assists | 114 | 120 |
| Assists per game | 12.7 | 13.3 |
| Turnovers | 100 | 13: |
| Turnovers per game | 11.1 | 14.0 |
| Turnover margin | +3.4 | |
| Assist/turnover ratio | 1.1 | 0.9 |
| Steals | 72 | 51 |
| Steals per game | 8.0 | 5.7 |
| Blocks | 33 | 40 |
| Blocks per game | 3.7 | 4.4 |
| Winning streak | 0 | |
| Home win streak | 3 | |
| Attendance | 43763 | 55095 |
| Home games-Avg/Game | 4-10941 | 5-11019 |
| Neutral site-Avg/Game | - | 0-0 |

Team Results

| Date | e Opponent | | Score | Att. |
|------------|-----------------|---|--------|-------|
| 01/04/2025 | at LSU | W | 80-72 | 8479 |
| 01/07/2025 | Mississippi St. | L | 64-76 | 8688 |
| 01/11/2025 | at Missouri | L | 66-75 | 15061 |
| 01/15/2025 | South Carolina | W | 66-63 | 6443 |
| 01/18/2025 | Tennessee | W | 76-75 | 14316 |
| 01/21/2025 | at Alabama | L | 87-103 | 13474 |
| 01/25/2025 | Kentucky | W | 74-69 | 14316 |
| 02/01/2025 | at Oklahoma | L | 67-97 | 8336 |
| 02/04/2025 | at Florida | L | 75-86 | 9745 |



Freshman // Guard 6'2" // 190 Atlanta, Ga. Riverwood Int'l. Charter KARE-iss bul-LAWL



JASON EDWARDS

Junior // Guard
6'1" // 175
Atlanta, Ga.
North Texas



Junior // Guard 6'4" // 190 Clover, S.C. Virginia Tech



TYLER TANNER

Freshman // Guard
6'0" // 170
Brentwood, Tenn.
Brentwood Academy



GRANT HUFFMAN

Graduate // Guard
6'4" // 190
Aurora, Ohio
Davidson College



Junior // Guard 6'7" // 220 Harrisonburg, Va. Virginia Tech



Senior // Guard 6'5" // 210 Charlotte, N.C. Charlotte Latin School




JORDAN WILLIAMS

Junior // Guard 6'2" // 215
Houston, Texas Texas A&M



AJ HOGGARD

11 | Graduate // Guard 6'4" // 220 |
Coatesville, Pa. |
Michigan State | HOE-gard



ALEX HEMENWAY

12 | Graduate 6'4" // 190 | Newburgh, Ind. Clemson



COLESON MESSER

Sophomore // Guard 6'4" // 210
Dallas, Texas
Highland Park HS



HOLLMAN SMITH

21 Graduate // Guard 5'11" // 185
Falls Church, Va.
James Madison
WHOLE-man



JAYLEN CAREY

Sophomore // Forward
6'8" // 265
Davie, Fla.
James Madison



JAQUALON "JQ" ROBERTS

24 | Sophomore // Forward 6'8" // 235 |
Bloomington, Ind.
Bloomington HS North juh-KWAY-lin



MILES KEEFFE

25 Junior // Guard
6'5" // 200
Novato, Calif.
So. California Acad.
KEEF



Graduate // Guard 6'5" // 225
New Milford, N.J. Cornell mon-YOWN



SIJANI WRIGHT
Junior // Forward
6'9" // 235
Los Angeles, Calif.
USC
key-JAWN-ee



Junior // Forward 6'7" // 230
Cumming, Ga.
Boston College



HC 1st season



AC | 1st season



AC 1st season



AC 1st season



AC 1st season



KENNETH MANGRUM

AC 1st season